EPA List of Treatment, Storage And Disposal Facilities in the United States

The National Biennial RCRA Hazardous Waste Report (Based on 1997 Data)



CONTENTS

EXECUTIVE SUMMARY	ES-1
INTRODUCTION	I-1
ALABAMA	1
ALASKA	2
ARIZONA	3
ARKANSAS	4
CALIFORNIA	5
COLORADO	10
CONNECTICUT	11
DELAWARE	12
DISTRICT OF COLUMBIA	13
FLORIDA	14
GEORGIA	15
GUAM	16
HAWAII	17
IDAHO	18
ILLINOIS	19
INDIANA	21
IOWA	
KANSAS	23
KENTUCKY	24
LOUISIANA	25
MAINE	26
MARYLAND	
MASSACHUSETTS	28
MICHIGAN	29
MINNESOTA	31
MISSISSIPPI	
MISSOURI	33
MONTANA	
NEBRASKA	36
NEVADA	37


NATIONAL BIENNIAL RCRA HAZARDOUS WASTE REPORT: BASED ON 1997 DATA

NEW HAMPSHIRE
NEW JERSEY
NEW MEXICO
NEW YORK42
NORTH CAROLINA44
NORTH DAKOTA
OHIO47
OKLAHOMA48
OREGON
PENNSYLVANIA
PUERTO RICO
RHODE ISLAND
SOUTH CAROLINA
SOUTH DAKOTA55
TENNESSEE
TEXAS
TRUST TERRITORIES
UTAH
VERMONT
VIRGIN ISLANDS
VIRGINIA
WASHINGTON
WEST VIRGINIA
WISCONSIN
WYOMING

EPA Executive Summary

The National Biennial RCRA Hazardous Waste Report (Based on 1997 Data)





EXECUTIVE SUMMARY

The United States Environmental Protection Agency (EPA), in partnership with the States¹, biennially collects information regarding the generation, management, and final disposition of hazardous wastes regulated under the Resource Conservation and Recovery Act of 1976 (RCRA), as amended. The purpose of *The National Biennial RCRA Hazardous Waste Report (Based on 1997 Data)* is to communicate the findings of EPA's 1997 Biennial Reporting System (BRS) data collection efforts to the public, government agencies, and the regulated community.² The Report consists of six volumes:

- **Executive Summary** provides an overview of national hazardous waste generation and management practices;
- National Analysis presents a detailed look at waste-handling practices in the EPA
 Regions, States, and largest facilities nationally, including (1) the quantity of waste
 generated, managed, shipped and received, and imported and exported between
 States and (2) the number of generators and managing facilities;
- State Summary Analysis provides a two-page overview of the generation and management practices of individual States;
- State Detail Analysis is a detailed look at each State's waste handling practices, including overall totals for generation, management, and shipments and receipts, as well as totals for the largest fifty facilities;
- List of Large Quantity Generators identifies every hazardous waste generator in the United States that reported itself to be a large quantity generator in 1997; and
- List of Treatment, Storage, and Disposal Facilities identifies every hazardous
 waste manager in the United States that reported itself to be a treatment, storage,
 or disposal facility in 1997.

¹The term "State" includes the District of Columbia, Puerto Rico, Guam, the Navajo Nation, the Trust Territories, and the Virgin Islands, in addition to the 50 United States.

²Some respondents from the States of Georgia and Connecticut submitted Confidential Business Information (CBI) pursuant to §40 CFR 260.2(b). While not included in any public BRS database, CBI has been incorporated into the *Executive Summary* and *National Analysis* volumes of this Report wherever possible. Where CBI has been omitted from these volumes, a footnote has been provided.

RCRA HAZARDOUS WASTE

Throughout this Report, the term RCRA hazardous waste refers to solid waste assigned a Federal Hazardous Waste Code and regulated by RCRA. Some States elect to regulate wastes not regulated by EPA; these wastes are assigned State Hazardous Waste Codes and are not included in this Report. The reader can find more detailed explanations in the *RCRA Orientation Manual* (http://www.epa.gov/epaoswer/general/orientat/) and in the Code of Federal Regulations in 40 CFR Parts 260 and 261 (http://www.epa.gov/docs/epacfr40/chapt-I.info/subch-I/). Please refer to Appendix E of this Report for a complete list of EPA Hazardous Waste Codes used by the regulated community for their 1997 Biennial Report submissions. Details about the information submitted by the regulated community can be found in the 1997 Hazardous Waste Report Instructions and Forms (http://www.epa.gov/epaoswer/hazwaste/data/brsforms.htm).

CHANGES TO 1997 BIENNIAL REPORTING REQUIREMENTS AND THE NATIONAL BIENNIAL REPORT DATA PRESENTED IN THIS REPORT

In accordance with EPA's efforts to reduce the record keeping and reporting burden on the regulated community, EPA streamlined the Federal data collection forms (1997 Hazardous Waste Report Instructions and Forms) for the 1997 Biennial Report cycle by eliminating the Process System (PS) Form. EPA would like to caution all readers of this Report that the change to eliminate the PS Form, along with the changes to the reporting requirements for aqueous wastes, commonly called wastewaters, managed in treatment systems regulated by the Clean Water Act (CWA) and not by the Resource Conservation and Recovery Act (RCRA), will make cursory comparisons of the 1997 National Biennial Report to earlier National Reports misleading.

Wastewaters are defined for biennial reporting as wastes that have a particular form and/or are managed on-site or off-site in treatment systems typically used to manage wastewater. All wastes bearing one of the following wastewater Form Codes (B101-102; B105, B110-116) and/or System Type Codes (M071-079; M081-085, 089; M091-094, 099; M121-125,

129; M134-136) are excluded from the National Report data and the 1997 National Biennial Report, with one exception: wastewaters managed by System Type Code M134 (Deepwell/Underground Injection) are included in the 1997 National Biennial Report. Refer to Appendix C and D for complete descriptions of the Form Codes and System Type Codes referenced above.

In previous National Reports, the PS Form was used to separate and exclude from the National Report data all wastes going to on-site treatment systems exempt from RCRA permitting requirements. For the 1997 National Biennial Report, EPA included all non-wastewater data and excluded all wastewater data. The wastewater data was excluded regardless of whether the wastes were managed in RCRA permitted systems prior to management in on-site or off-site treatment systems exempt from RCRA permitting requirements. This is significant, because historically EPA has included only those wastes managed in units subject to RCRA permitting requirements in the National Biennial Reports. EPA does not believe the inclusion of all non-wastewaters will distort the RCRA hazardous waste management picture presented in this Report, because only a small volume of non-wastewaters are managed in treatment systems exempt from RCRA permitting requirements.

RCRA HAZARDOUS WASTE GENERATION

RCRA hazardous waste generation information is obtained from data reported by RCRA large quantity generators (LQGs). A generator is defined as a Federal large quantity generator if:

- the generator generated in any single month 1,000 kg (2,200 pounds or 1.1 tons) or more of RCRA hazardous waste; or
- the generator generated in any single month, or accumulated at any time, 1 kg (2.2 pounds) of RCRA acute hazardous waste; or
- the generator generated, or accumulated at any time, more than 100 kg (220 pounds) of spill cleanup material contaminated with RCRA acute hazardous waste.

All generators that reported LQG status in 1997 are required to provide EPA with 1997 waste generation and management information. It is important to note that the LQGs identified in this Report have been included based on the most current information made available to EPA by the States. Both EPA and the States have made a significant effort to ensure the accuracy of this data. However, the LQG counts may include some generators that, when determining whether they were LQGs, used a lower State-defined threshold for LQGs, counted wastes regulated only by their States, or counted wastes exempt from Federal regulation.

To help provide a more accurate picture of hazardous waste generation in the United States, EPA requests specific waste generation information from LQGs. For each RCRA hazardous waste generated, LQGs are required to provide a waste description, the applicable Federal Hazardous Waste Codes that most accurately represent the waste generated, and the quantity of waste generated.

In 1997, 20,316 LQGs reported they generated 40.7 million tons of RCRA hazardous waste. When comparing the 1995 National Biennial Report with the 1997 Report, the number of LQGs decreased by 551, and the quantity of hazardous waste generated decreased by 173 million tons or 81%. The decrease in national hazardous waste generation is due in large part to the exclusion of wastewaters from the 1997 national reporting logic. For a more detailed description of the wastewater exclusion, please refer to the section of the *Executive Summary* entitled "Changes to 1997 Biennial Reporting Requirements and the National Biennial Report Data Presented in this Report."

The wastewater exclusion will make cursory comparisons between the 1997 National Biennial Report and earlier National Reports misleading. To facilitate an accurate comparison, Appendix B of the *National Analysis* provides the 1995 National Biennial Report data *excluding* wastewater (i.e., the data was compiled using the same national reporting logic used to exclude wastewater data from the 1997 National Report). As presented in Exhibit B.1, 36.3 million tons

of non-wastewater wastes were generated in 1995; therefore, a more accurate picture of the change in national hazardous waste generation between 1995 and 1997 is an increase of 4.4 million tons or 11%. Much of this increase resulted from a change in a few generators' wastewater management practices. In 1995, a few generators reported managing wastewaters in treatment systems exempt from RCRA permitting requirements, and, in accordance with the 1995 national reporting logic, these exempt wastewaters were excluded from the 1995 National Biennial Report. In 1997, the same generators reported managing these same wastewaters in Deepwell/Underground Injection (M134), a treatment system included in the 1997 National Biennial Report.

As identified in Exhibit 1, the five (5) States which contributed most to the national hazardous waste generation total in 1997 were Texas (19.0 million tons), Louisiana (4.6 million tons), Illinois (2.2 million tons), Ohio (1.7 million tons), and Mississippi (1.7 million tons). Together, the LQGs in these States accounted for 72% of the national total quantity generated.

Exhibit 1 Quantity of RCRA Hazardous Waste Generated and Number of Hazardous Waste Generators, by State, 1997

Exhibit 1 Quantity of RCRA Haza		HAZARDOUS WASTE QU			GE QUANTITY (
STATE	RANK	TONS GENERATED	PERCENTAGE	RANK	NUMBER	PERCENTAGE
ALABAMA	14	423,968	1.0	25	268	1.3
ALASKA	47	4,547	0.0	44	50	0.2
ARIZONA	35	53,031	0.1	31	180	0.9
ARKANSAS	8	1,052,744	2.6	27	206	1.0
CALIFORNIA	12	672,946	1.7	2	1,782	8.8
COLORADO	28	82,021	0.2	32	163	0.8
CONNECTICUT	32	60,219	0.1	15	404	2.0
DELAWARE	39	19,353	0.0	42	66	0.3
DISTRICT OF COLUMBIA	54	499	0.0	50	20	0.1
FLORIDA	16	398,535	1.0	17	378	1.9
GEORGIA	20	275,096	0.7	14	405	2.0
GUAM	55	412	0.0	53	8	0.0
HAWAII	45	7,241	0.0	47	41	0.2
IDAHO	9	1,014,825	2.5	45	48	0.2
ILLINOIS	3	2,201,025	5.4	5	1,058	5.2
INDIANA	7	1,077,410	2.6	9	633	3.1
IOWA	37	33,681	0.1	30	182	0.9
KANSAS	6	1,333,169	3.3	26	215	1.1
KENTUCKY	21	192,318	0.5	20	348	1.7
LOUISIANA	2	4,624,829	11.4	18	363	1.8
MAINE	46	4,758	0.0	35	137	0.7
MARYLAND	31	63,498	0.2	23	327	1.6
MASSACHUSETTS	27	94,467	0.2	12	474	2.3
MICHIGAN	10	994,047	2.4	8	682	3.4
MINNESOTA	13	427,390	1.1	24	274	1.3
MISSISSIPPI	5	1,654,338	4.1	29	193	1.0
MISSOURI	25	116,705	0.3	18	363	1.8
MONTANA	41	12,266	0.0	46	47	0.2
NAVAJO NATION	56	150	0.0	54	6	0.0
NEBRASKA	38	23,491	0.1	41	68	0.3
NEVADA	40	12,518	0.0	39	90	0.4
NEW HAMPSHIRE	44	9,751	0.0	33	152	0.7
NEW JERSEY	18	348,409	0.9	7	819	4.0
NEW MEXICO	26	99,474	0.2	48	39	0.2
NEW YORK	15	419,899	1.0	1	2,772	13.6
NORTH CAROLINA	30	66,501	0.2	11	505	2.5
NORTH DAKOTA	50	2,686	0.0	51	16	0.1
OHIO	4	1,693,247	4.2	3	1,271	6.3
OKLAHOMA	19	315,296	0.8	34	144	0.7
OREGON	36	49,877	0.1	28	203	1.0
PENNSYLVANIA	17	370,024	0.9	6	1,042	5.1
PUERTO RICO	34	54,120	0.1	38	106	0.5
RHODE ISLAND	42	11,643	0.0	37	107	0.5
SOUTH CAROLINA	43	10,793	0.0	21	341	1.7
SOUTH DAKOTA	53	948	0.0	49	21	0.1
TENNESSEE	11	745,458	1.8	13	461	2.3
TEXAS	1	18,973,406	46.6	4	1,219	6.0
TRUST TERRITORIES	52	1,101	0.0	55	3	0.0
UTAH	29	78,555	0.2	40	89	0.4
VERMONT	48	4,064	0.0	43	65	0.3
VIRGIN ISLANDS	49	2,811	0.0	56	2	0.0
VIRGINIA	33	57,395	0.0	22	329	1.6
WASHINGTON	24	126,601	0.3	10	595	2.9
WEST VIRGINIA	22	152,843	0.3	36	119	0.6
WISCONSIN	23	147,959	0.4	16	400	2.0
WYOMING	51	1,478	0.4	52	15	0.1
CBI DATA	N/A	242	N/A	N/A	2	N/A
TOTAL	14//1	40,676,075	100.0	13/73	20,316	100.0

Note:

Columns may not sum due to rounding. Percentages do not include CBI data.

RCRA HAZARDOUS WASTE MANAGEMENT

RCRA hazardous waste management information is obtained from data reported by active, permitted RCRA treatment, storage, or disposal facilities (TSDs). A TSD is defined as any facility which treats, stores, or disposes of RCRA hazardous waste, regardless of the quantity managed. Only wastes that were treated or disposed of in 1997 are included in the management quantities in this Report. Wastes generated and subsequently stored in 1997 are *not* included in the management quantities in this Report.

To help provide a more accurate picture of hazardous waste management practices in the United States, EPA requests specific waste management information from TSDs. For each RCRA hazardous waste managed, TSDs are required to provide the quantity of waste managed and the System Type Code which represents the management method used to manage the waste.

It is important to note that the total quantity of RCRA hazardous waste generated is less than the total quantity managed. Some of the reasons for this variance include: wastes generated during non-reporting years but shipped and treated or disposed during a reporting year and wastes received for management from generators in foreign countries.

In 1997, 2,025 TSDs reported they managed 37.7 million tons of RCRA hazardous waste. Of the 2,025 facilities, 1,078 were storage-only facilities. When comparing the 1995 National Biennial Report with the 1997 Report, the number of TSDs increased by 42, and the total quantity of hazardous waste managed decreased by 170.5 million tons or 82%. This decrease was largely attributable to the exclusion of wastewaters from the 1997 national reporting logic. For a more detailed description of the wastewater exclusion, please refer to the section of the *Executive Summary* entitled "Changes to 1997 Biennial Reporting Requirements and the Biennial Report Data Presented in this Report."

The wastewater exclusion will make cursory comparisons between the 1997 National Biennial Report and earlier National Reports misleading. To facilitate an accurate comparison, Appendix B of the *National Analysis* provides the 1995 National Biennial Report data *excluding wastewater* (i.e., the data was compiled using the same national reporting logic used to exclude wastewater data from the 1997 National Report.) As presented in Exhibit B.2, 35.1 million tons of non-wastewater wastes were managed in 1995; therefore, a more accurate picture of the change in national hazardous waste management between 1995 and 1997 is an increase of 2.6 million tons or 7%. A large portion of this increase resulted from a change in wastewater management practices. In 1995, a few TSDs reported managing wastewater in treatment systems exempt from RCRA permitting requirements, and, in accordance with the 1995 national reporting logic, these exempt wastewaters were excluded from the 1995 National Biennial Report. In 1997, the same TSDs reported managing these same wastewaters in Deepwell/Underground Injection (M134), a treatment system included in the 1997 National Biennial Report. Other factors contributing to the increase included increased waste management activities due to a landfill closing and remediation wastes from RCRA Corrective Action.

As identified in Exhibit 2, the five (5) States whose TSDs managed the largest quantities of hazardous wastes were Texas (17.4 million tons), Louisiana (4.5 million tons), Ohio (1.7 million tons), Mississippi (1.7 million tons), and Kansas (1.6 million tons). The TSDs in these five (5) States account for 71% of the national management total.

In 1997, *land disposal* accounted for 76% of the national non-wastewater management total. Land disposal methods include:

Deepwell/Underground Injection 26 million tons
Landfill 1.5 million tons
Surface Impoundment 1 million tons
Land Treatment/Application/Farming 19 thousand tons

Exhibit 2 Quantity of RCRA Hazardous Waste Managed and Number of RCRA TSD Facilities, by State, 1997

Exhibit 2 Quantity of RCRA		Waste Managed and AZARDOUS WASTE QU		A TOD Tacill	TSD FACILITI	
STATE	RANK	TONS MANAGED	PERCENTAGE	RANK	NUMBER	PERCENTAGE
ALABAMA	14	415,166	1.1	15	44	2.2
ALASKA	12	449,486	1.2	43	6	0.3
ARIZONA	40	4,218	0.0	29	23	1.1
ARKANSAS	10	1,001,426	2.7	29	23	1.1
CALIFORNIA	7	1,160,627	3.1	1	250	12.4
COLORADO	32	37,658	0.1	32	22	1.1
CONNECTICUT	36	26,680	0.1	25	27	1.3
DELAWARE	43	2,131	0.0	47	4	0.2
DISTRICT OF COLUMBIA	50	0	0.0	51	1	0.0
FLORIDA	21	207,560	0.6	14	46	2.3
GEORGIA	26	72,558	0.2	12	55	2.7
GUAM	50	0	0.0	51	1	0.0
HAWAII	49	99	0.0	48	3	0.1
IDAHO	8	1,093,366	2.9	40	7	0.3
ILLINOIS	13	445,728	1.2	6	86	4.2
INDIANA	6	1,357,777	3.6	17	40	2.0
IOWA	42	3,349	0.0	21	28	1.4
KANSAS	5	1,558,943	4.1	27	24	1.2
KENTUCKY	25	85,575	0.2	21	28	1.4
LOUISIANA	2	4,503,985	11.9	11	57	2.8
MAINE	46	718	0.0	29	23	1.1
MARYLAND	39	4,560	0.0	26	25	1.2
MASSACHUSETTS	37	16,467	0.0	21	28	1.4
MICHIGAN	9	1,075,667	2.9	4	113	5.6
MINNESOTA	23	141,292	0.4	27	24	1.2
MISSISSIPPI	4	1,720,718	4.6	36	16	0.8
MISSOURI	20	238,179	0.6	8	83	4.1
MONTANA	45	987	0.0	39	8	0.4
NAVAJO NATION	50	0	0.0	56	0	0.0
NEBRASKA	31	41,231	0.1	38	11	0.5
NEVADA	35	29,313	0.1	43	6	0.3
NEW HAMPSHIRE	50	0	0.0	51	1	0.0
NEW JERSEY	24	86,095	0.2	7	85	4.2
NEW MEXICO	22	189,509	0.5	37	15	0.7
NEW YORK	15	411,616	1.1	9	73	3.6
NORTH CAROLINA	38	15,674	0.0	5	100	4.9
NORTH DAKOTA	44	1,188	0.0	40	7	0.3
OHIO	3	1,739,368	4.6	13	52	2.6
OKLAHOMA	16	405,898	1.1	16	41	2.0
OREGON	33	32,150	0.1	40	7	0.3
PENNSYLVANIA	11	496,136	1.3	10	63	3.1
PUERTO RICO	27	70,188	0.2	21	28	1.4
RHODE ISLAND	41	3,840	0.0	48	3	0.1
SOUTH CAROLINA	19	302,472	0.8	32	22	1.1
SOUTH DAKOTA	50	0	0.0	50 10	2	0.1
TENNESSEE TEXAS	17	403,094	1.1 46.0	19 2	30 135	1.5 6.7
TRUST TERRITORIES	1	17,371,102			135	
	48	524	0.0	51 25	1	0.0
UTAH VERMONT	18 50	325,888 0	0.9 0.0	35 45	20 5	1.0 0.2
VERMONT VIRGIN ISLANDS	47	659	0.0	45 51	5 1	0.2
VIRGINISLANDS VIRGINIA	29	47,737	0.0		32	
VIRGINIA WASHINGTON	29 28	•	0.1	18 19	32 30	1.6 1.5
		49,157				
WEST VIRGINIA	30	44,438	0.1	32	22	1.1
WISCONSIN WYOMING	34 50	30,934 0	0.1 0.0	3 45	132 5	6.5 0.2
CBI DATA	N/A	0	N/A	N/A	2.025	N/A
TOTAL	dy is evoluded	37,723,129	100.0		2,025	100.0

¹Quantity managed by storage only is excluded.

Note: Columns may not sum due to rounding. Percentages do not include CBI data.

Recovery operations accounted for 10% of the national non-wastewater management total. Recovery operations include:

Fuel Blending 1.5 million tons

Metals Recovery (for Reuse) 1.1 million tons

Solvents Recovery 617 thousand tons

Other Recovery 443 thousand tons

Thermal treatment accounted for 9% of the national non-wastewater management total. Thermal treatment units include:

Energy Recovery (for Reuse as Fuel) 1.7 million tons

Incineration 1.7 million tons

The remaining non-wastewater management quantities (5%) were managed in *other treatment and disposal units*, including:

Stabilization 1.4 million tons

Sludge Treatment 411 thousand tons

Other Disposal (Specified in Comments) 251 thousand tons

RCRA HAZARDOUS WASTE SHIPMENTS AND RECEIPTS

RCRA hazardous waste shipment information is obtained from data reported by both RCRA LQGs and RCRA TSDs. To help provide a more accurate picture of hazardous waste shipments in the United States, EPA requests specific shipment information. For each waste shipped, LQGs and TSDs are required to provide a waste description, the applicable Federal

Hazardous Waste Codes, the quantity of waste shipped, and the EPA Identification Number of the receiving facility. All RCRA non-wastewater shipments reported by RCRA LQGs and TSDs are included in the waste shipment quantities in this Report, even if the waste was shipped to a transfer facility. In some instances, waste is transferred within a physical location that has more than one EPA Identification Number. These waste transfers are treated as shipments.

RCRA hazardous waste receipt information is obtained from data reported by RCRA TSDs. To help provide a more accurate picture of hazardous waste receipts in the United States, EPA requests certain receipt information from TSDs. For each waste received, TSDs are required to provide a waste description, the applicable Federal Hazardous Waste Codes, the quantity of waste received, and the EPA Identification Number of the facility from which the waste was received. For each received waste which is subsequently managed, TSDs are required to provide the System Type Code which represents the management method used to manage the waste.

RCRA hazardous waste export quantities include wastes generated in one State and shipped to a receiver in a different State. Exports are calculated from information provided by waste shippers. RCRA hazardous waste imports include all wastes received by a State which differs from the State of origin. RCRA hazardous waste imports are calculated from information provided by RCRA TSDs.

In 1997, 18,029 shippers reported shipping 7.3 million tons of hazardous waste. When comparing the 1995 National Biennial Report with the 1997 Report, the number of shippers decreased by 2,468, and the quantity of waste shipped decreased by 3.3 million tons, a 31% decrease. Some of the decrease in the quantity of waste shipped may be attributable to the exclusion of wastewaters from the 1997 national biennial reporting logic. However, since wastewaters are typically managed on-site rather than shipped off-site for management, the decrease between 1995 and 1997 is more likely the result of other factors. For a more detailed description of the wastewater exclusion, please refer to the section of the *Executive Summary* entitled "Changes to 1997 Biennial Reporting Requirements and the National Biennial Report Data Presented in this Report."

The wastewater exclusion will make cursory comparisons between the 1997 National Reports and earlier National Reports misleading. To facilitate an accurate comparison, Appendix B of the *National Analysis* provides the 1995 National Report data *excluding wastewater* (i.e., the data was compiled using the same national reporting logic used to exclude wastewater data from the 1997 National Biennial Report). As presented in Exhibit B.3, 6.2 million tons of non-wastewater wastes were shipped in 1995; therefore, a more accurate picture of the change in national hazardous waste shipments between 1995 and 1997 is a decrease of 1.1 million tons or 15%.

Of the 7.3 million tons of RCRA hazardous waste shipped in 1997, 4.4 million tons of waste were **exported** from the State in which they were generated to other States. When comparing the 1995 National Biennial Report with the 1997 Report, the quantity of waste exported decreased by 924 thousand tons or 17%. Some of the decrease in the quantity of waste exported may be attributable to the exclusion of wastewaters from the 1997 national reporting logic. However, since wastewaters are typically managed on-site rather than shipped off-site for management, the decrease between 1995 and 1997 is more likely the result of other factors.

The wastewater exclusion will make cursory comparisons between the 1997 National Biennial Report and earlier National Reports misleading. To facilitate an accurate comparison, Appendix B of the *National Analysis* provides the 1995 National Report data *excluding wastewater* (i.e., the data was compiled using the same national reporting logic used to exclude wastewater data from the 1997 National Biennial Report). As presented in Exhibit B.5, 3.6 million tons of non-wastewater wastes were exported to other States in 1995; therefore, a more accurate picture of the change in national hazardous waste exports between 1995 and 1997 is an increase of 753 thousand tons or 17%.

In 1997, 543 TSDs reported receiving 8 million tons of RCRA hazardous waste. When comparing the 1995 National Biennial Report with the 1997 Report, the number of TSDs receiving waste decreased by 101, and the quantity of waste received decreased by 1.3 million tons or 14%. Some of the decrease in the quantity of waste received may be attributable to the exclusion of wastewaters from the 1997 national reporting logic. However, since wastewaters are typically managed on-site rather than shipped off-site for management, the decrease between 1995 and 1997 is more likely the result of other factors.


The wastewater exclusion will make cursory comparisons between the 1997 National Biennial Report and earlier National Reports misleading. To facilitate an accurate comparison, Appendix B of the *National Analysis* provides the 1995 National Report data *excluding wastewater* (i.e., the data was compiled using the same national reporting logic used to exclude wastewater data from the 1997 National Biennial Report). As presented in Exhibit B.4, 7.9 million tons of non-wastewater wastes were received in 1995; therefore, a more accurate picture of the change in national hazardous waste receipts between 1995 and 1997 is an increase of 87 thousand tons or 1%.

Of the 8 million tons of RCRA hazardous waste received in 1997, 4 million tons of waste were **imported** from other States. When comparing the 1995 National Biennial Report with the 1997 Report, the quantity of waste imported decreased by 1.9 million tons or 32%. Some of the decrease in the quantity of waste imported may be attributable to the exclusion of wastewaters from the 1997 national reporting logic. However, since wastewaters are typically managed on-site rather than shipped off-site for management, the decrease between 1995 and 1997 is more likely the result of other factors.

The wastewater exclusion will make cursory comparisons between the 1997 National Report and earlier National Reports misleading. To facilitate an accurate comparison, Appendix B of the *National Analysis* provides the 1995 National Report data *excluding wastewater* (i.e., the data was compiled using the same national reporting logic used to exclude wastewater data from the 1997 National Biennial Report). As presented in Exhibit B.5, 5.1 million tons of non-wastewater wastes were imported in 1995; therefore, a more accurate picture of the change in national hazardous waste imports between 1995 and 1997 is a decrease of 1.1 million tons or 22%.


WHERE TO OBTAIN ADDITIONAL INFORMATION


All volumes of *The National Biennial RCRA Hazardous Waste Report (Based on 1997 Data)* and the 1997 Biennial Reporting System (BRS) data files can be accessed via the Internet at http://www.epa.gov/epaoswer/hazwaste/data/#brs or purchased from the National Technical Information Service (NTIS) at (703) 487-4650.



EPA List of Treatment, Storage And Disposal Facilities in the United States

The National Biennial RCRA Hazardous Waste Report (Based on 1997 Data)





INTRODUCTION

The List of Treatment, Storage, and Disposal Facilities in the United States volume of the National Biennial RCRA Hazardous Waste Report: (Based on 1997 Data) contains an alphabetical list of reported treatment, storage, and disposal (TSD) facilities, with their EPA Identification Number, location city, and quantity of waste managed. The RCRA hazardous waste management quantities in this Report are limited to wastes that were received or generated by a reporting TSD and managed at the reporting TSD in a treatment or disposal unit. All hazardous waste either received for transfer shipment or classified as a wastewater was excluded from the RCRA management quantities provided in this Report. Refer to the Executive Summary for a more detailed description of the wastewater exclusion. There are 2,025 TSDs on this list.

The Federal Definition of TSD Facility

A TSD facility, according to 40 CFR 260.10, is a facility that performs one or more of the following functions:

TREATMENT:

Any method, technique, or process, including neutralization, designed to change the physical, chemical or biological character or composition of any hazardous waste so as to neutralize such waste, or so as to recover energy or material resources from the waste, or so as to render such waste non-hazardous, or less hazardous; safer to transport, store, or dispose of; or amenable for recovery, amenable for storage, or reduced in volume.

STORAGE:

The holding of hazardous waste for a temporary period, at the end of which the hazardous waste is treated, disposed of, or stored elsewhere.

DISPOSAL:

The discharge, deposit, injection, dumping, spilling, leaking, or placing of any solid waste or hazardous waste into or on any land or water so that such solid waste or hazardous waste or any constituent thereof may enter the environment or be emitted into the air or discharged into any waters, including groundwaters.

Who Is On This List

Facilities on this list identified themselves as TSD facilities if they reported they had RCRA-permitted storage, or they conducted treatment, disposal, or recycling in units subject to RCRA permitting standards. Facilities reported their status as a TSD facility by marking a value of 2 (Storage Tanks), 3 (Storage Containers), 4 (Storage Tanks and Containers), or 5 (Storage Other) in Box A or 3 (The facility treated, disposed or recycled hazardous waste on site in units subject to RCRA permitting requirements during 1997) in Box B in Section VI of the Identification and Certification Form of the 1997 Hazardous Waste Report Instructions and Forms. A facility could also report their status as a TSD facility by marking the appropriate value on a State-developed Biennial Report form.

A facility on this list may have its associated management quantity listed as zero if:

- the facility indicated it was a TSD but did not report any information about treatment, storage, or disposal quantities;
- the facility indicated it was a TSD, but all waste reported managed was wastewater, thus the quantity managed was excluded from this Report; or
- the facility indicated it was a TSD because of on-site waste storage. While waste storage is an appropriate reason for a facility to indicate a TSD status, the quantities of waste stored are not counted toward overall management totals.

Confidential Business Information

TSDs that submitted their data as Confidential Business Information (CBI) in Connecticut are included in the State's list of reported TSDs; however, the RCRA Tons Managed by the facilities have not been included.

For More Information Regarding the TSDs

For more information regarding the TSDs in this Report, contact each State's environmental protection office.

ALABAMA

REPORTED RCRA TREATMENT, STORAGE OR DISPOSAL (TSD) FACILITIES

EPA ID	TSD FACILITY NAME	LOCATION CITY	RCRA TONS MANAGED
	ACIPCO-AMERICAN CAST IRON PIPE COMPANY	BIRMINGHAM	2,000.000
ALD008161176	AKZO CHEMICALS, INC.	AXIS	.000
ALD031499833	ALLIED SIGNAL INC FAIRFIELD TAR	BIRMINGHAM	1,516.564
ALD094476793	ALLWORTH, INC/PHILIP ENV	BIRMINGHAM	5,154.059
AL3210020027	ANNISTON ARMY DEPOT	ANNISTON	.000
AL8640015410	BROWNS FERRY NUCLEAR PLANT	ATHENS	.353
ALD000622464	CHEMICAL WASTE MANAGEMENT, INC.	EMELLE	73,475.038
ALD001221902	CIBA SPECIALTY CHEMICALS CORP	MCINTOSH	23,984.484
ALR000000240	CIBA SPECIALTY CHEMICALS POLYMERS DIV	MOBILE	.000
ALD093179315	E.I.DU PONT DE NEMOURS & CO.	AXIS	32.948
ALD981020894	FISHER INDUSTRIAL SERVICE INC.	GLENCOE	8,398.882
ALD983170010	GRAND BUMPER & WHEEL INC	MOBILE	.000
ALD004012050	GRAVES PLATING	FLORENCE	.000
ALD004014973	GULF STATES STEEL	GADSDEN	.000
ALD981919368	HAMILTON PLASTIC PRODUCTS	HAMILTON	53.400
ALD004029294	HANNA STEEL CORP	FAIRFIELD	.000
ALD980846828	INTERGRAPH CORPORATION	HUNTSVILLE	.000
ALD002166338	JAY R SMITH CO	MONTGOMERY	.000
ALD095687786	LOUISIANA PACIFIC CORPORATION	LOCKHART	.000
ALD070513767	M & M CHEMICAL & EQUIPMENT COMPANY, INC.	ATTALLA	93,204.834
ALD004020855	MADIX INC	GOODWATER	.000
ALD983192402	MEDUSA-CITADEL INC	DEMOPOLIS	32,652.800
ALD983176520	MOBILE AEROSPACE ENGINEERING	MOBILE	.000
ALD980708036	MOBILE TANK WASH INC	MOBILE	.000
ALD031479157	MURPHY OIL USA INC	ANNISTON	.000
ALD079109013	NATIONAL COPPER & SMELTING COMPANY	HUNTSVILLE	.000
ALD000772137	PM AG PRODUCTS INC	MOBILE	.000
ALD004003620	PRESTOLITE ELECTRIC INC	DECATUR	.000
ALR000000612	REHAU INCORPORATED	CULLMAN	.000
ALD046481032	SANDERS LEAD COMPANY INC	TROY	141,200.210
ALD044075919	SIEBE APPLIANCE CONTROLS	ATHENS	20.900
ALD981019045	SYSTECH ENVIRONMENTAL CORPORATION	DEMOPOLIS	31,538.153
ALD983177015	TERRA FIRST-ALABAMA STORAGE OPERATIONS	VERNON	.000
AL3640090004	TVA ENVIRONMENTAL RESEARCH CENTER	MUSCLE SHOALS	.000
AL2640090005	TVA POWER SERVICE CENTER	MUSCLE SHOALS	.002
AL7210020742	U S ARMY-REDSTONE ARSENAL	REDSTONE ARSENAL	.000
ALD004017869	U.S. PIPE & FOUNDRY COMPANY INC	BESSEMER	1,917.500
ALD067111450	UNITED PLATING, INC.	HUNTSVILLE	.000
ALD044075539	UNITED PRINTED CIRCUITS	HUNTSVILLE	.000
ALD021257951	UNITED REDWING CARRIERS	CREOLA	.000
ALD079474037	UNIVERSITY OF SOUTH ALABAMA, MAIN CAMPUS	MOBILE	15.446
	US ALLIANCE COOSA PINES CORP	COOSA PINES	.000
	US ARMY AVIATION CENTER	FORT RUCKER	.000
ALD004023164	3M DECATUR	DECATUR	.000

NOTE: Please refer to the introduction for an explanation of this list.

The RCRA Management Quantities reported in this Volume were determined AFTER the wastewater quantities were removed from the total management quantities reported by the facility.

ALASKA

REPORTED RCRA TREATMENT, STORAGE OR DISPOSAL (TSD) FACILITIES

EPA ID	TSD FACILITY NAME	LOCATION CITY	RCRA TONS MANAGED
AKD000643239	PRUDHOE BAY UNIT WESTERN OPERATING AREA	PRUDHOE BAY	.000
AKD048679682	TESORO ALASKA PETROLEUM CO KENAI REFINE	KENAI	449,478.528
AK8570028649	USAF ELMENDORF AFB	ELMENDORF AFB	7.025
AK1210022157	USARMY FORT RICHARDSON	FORT RICHARDSON	.000
AK6210022426	USARMY FORT WAINWRIGHT	FORT WAINWRIGHT	.000
AK9690330742	USDOT CG ISC KODIAK	KODIAK	.000

NOTE: Please refer to the introduction for an explanation of this list.

The RCRA Management Quantities reported in this Volume were determined AFTER the wastewater quantities were removed from the total management quantities reported by the facility.

ARIZONA

REPORTED RCRA TREATMENT, STORAGE OR DISPOSAL (TSD) FACILITIES

EPA ID	TSD FACILITY NAME	LOCATION CITY	RCRA TONS MANAGED
AZT050010180	ADVANCED ENV.TECH SVC	PHX	.000
AZD983476185	ALLIED TUBE & CONDUIT	PHX	.000
AZD039534995	CARADON BETTER BILT	PRESCOTT VLY	.000
AZ4570024055	DAVIS MONTHAN AFB	DAVIS MONTHAN AFB	1.691
AZ4572190029	DRMO LUKE	GLENDALE	.000
AZD982503385	DYNACO ACQUISITION	TEMPE	.000
AZR000005454	EARTH PROTECTION SVC	PHX	1,104.898
AZD049318009	LAIDLAW	PHX	.000
AZD043848050	MOTOROLA	MESA	.000
AZD980816920	MOTOROLA	CHANDLER	.000
AZT000624429	PALO VERDE NUCLEAR GEN STA	WINTERSBURG	2.157
AZD009015389	ROMIC ENVIRONMENTAL TECHNOLOGIES	CHANDLER	3,017.125
AZD981969504	SAFETY KLEEN CORP	CHANDLER	.000
AZD980892897	SAFETY-KLEEN CORP	TUCSON	.000
AZ5213820991	U.S. ARMY YUMA PROV GRND	YUMA	91.829
AZD000628487	UNION PACIFIC RR	TUCSON	.000
AZT050010016	UNION PACIFIC RR	PHX	.000
AZ0001018225	UNION PACIFIC RR	WELLTON	.000
AZ0001019728	UNION PACIFIC RR	GILA BEND	.000
AZT000612135	UNITED MUSICAL INSTRUMENTS	NOGALES	.000
AZD980814479	UNIVERSAL PROPULSION	PHX	.000
AZD000819615	UNIVERSITY OF AZ	TUCSON	.000
AZD982441263	WESTATES CARBON-ARIZONA INC	PARKER	.000

NOTE: Please refer to the introduction for an explanation of this list.

The RCRA Management Quantities reported in this Volume were determined AFTER the wastewater quantities were removed from the total management quantities reported by the facility.

ARKANSAS

REPORTED RCRA TREATMENT, STORAGE OR DISPOSAL (TSD) FACILITIES

EPA ID	TSD FACILITY NAME	LOCATION CITY	RCRA TONS MANAGED
 ARR000000083	AMERIMAX COATED PRODUCTS	W HELENA	.000
ARD981512270	ASH GROVE CEMENT COMPANY FOREMAN PLANT	FOREMAN	52,610.738
ARD091688283	ATLANTIC RESEARCH CORPORATION	E CAMDEN	.000
ARD092923184	BRYCE INTERNATIONAL LLC PLANT 2	SEARCY	.000
ARD035633999	CAPPS MOTOR CO INC	SEARCY	.000
ARD990660649	CEDAR CHEMICAL CORPORATION	W HELENA	.000
ARD001989375	COASTAL UNILUBE INC	W MEMPHIS	.000
ARD005413273	COOPER ENGINEERED PRODUCTS	EL DORADO	.000
ARD139607048	CYRO INDUSTRIES	OSCEOLA	.000
AR0000817791	DRUMCO OF ARKANSAS INC	BAUXITE	.000
ARD035509843	DUNCAN INDUSTRIES	HARRISON	.000
ARD089234884	EASTMAN CHEMICAL CO ARKANSAS EASTMAN	BATESVILLE	15,866.452
ARD069748192	ENSCO INC	EL DORADO	38,462.188
ARD043195429	GREAT LAKES CHEMICAL CORPORATION	EL DORADO	750,899.769
ARD000022186	GREAT LAKES CHEMICAL CORPORATION SOUTH	EL DORADO	.000
ARD006344824	KOPPERS INDUSTRIES INC	N LITTLE ROCK	.000
ARD006341119	LUCENT TECHNOLOGIES INC	LITTLE ROCK	.000
ARD006354161	REYNOLDS METALS CO GUM SPRINGS PLANT	ARKADELPHIA	84,147.650
ARD981057870	RINECO	BENTON	59,383.093
ARD054575238	SAFETY KLEEN CORP	LITTLE ROCK	.000
ARD000709733	SAFETY KLEEN CORP 6-063-01	FT SMITH	.000
ARD980867873	TRACOR AEROSPACE R-1/R-15 FACILITY	E CAMDEN	.000
AR0213820707	US ARMY PINE BLUFF ARSENAL	PINE BLUFF	55.937

NOTE: Please refer to the introduction for an explanation of this list.

The RCRA Management Quantities reported in this Volume were determined AFTER the wastewater quantities were removed from the total management quantities reported by the facility.

REPORTED RCRA TREATMENT, STORAGE OR DISPOSAL (TSD) FACILITIES

			RCRA TONS
EPA ID	TSD FACILITY NAME	LOCATION CITY	MANAGED
 CAD041835695	ACME FILL CORPORATION ADVANCED ENVIRONMENTAL TECHNICAL SERVICE AEROJET SACRAMENTO OPERATIONS ALPHA METALS, INC. AMERICAN HONDA MTR CO INC PC AMERICAN RECOVERY, INC AMGEN, INC. AMGEN, INC. AMGEN, INC. APPROPRIATE TECHNOLOGIES II, INC. ASHLAND CHEMICAL ASHLAND CHEMICAL CO. ASHLAND CHEMICAL CO. ATCOR CORPORATION AVALON GARDENS AVIBANK MFG., INC. B & C PLATING CO. BAKER PETROLITE BAKER PETROLITE BAKER PETROLITE BAKER ALUMINUM A WHOLY OWNED SUBSIDIARY BEALE AIR FORCE BASE BECKMAN INSTRUMENTS, INC. BKK LANDFILL BLUE DIAMOND GROWERS BOEING NORTH AMERICAN, INC SSFL BOEING NORTH AMERICAN, INC SSFL/ NASA BOEING NORTH AMERICAN, INC SSFL/ NASA BOEING NORTH AMERICAN, INC SSFL/RMHF BRISTOL INDUSTRIES BROCO ENVIRONMENTAL, INC. CALIFORNIA STATE UNIVERSITY FULLERTON CALIFORNIA STATE UNIVERSITY FULLERTON CALIFORNIA TECHNICAL PLATING, INC. CCL PLASTIC PACKAGING CERTAINTEED CORPORATION CHEMICAL WASTE MANAGEMENT - AZUSA CHEMICAL WASTE MANAGEMENT, INC. CHEVRON CHEMICAL CO. CHEVRON PRODUCTS COMPANY CHEVRON USA PRODUCTS COMPANY EL SEGUNDO CIRCUIT WORLD INC COMMUNICATIONS & POWER INDUSTRIES, INC. CONCORD SHOP (OCY) CONTRA COSTA NEWSPAPERS CONTRA COSTA NEWSPAPERS CONTRA COSTA NEWSPAPERS CONTRA COSTA POWER PLANT CORRECTIONAL TRAINING FACILITY CPI - EIMAC DIV. CROSBY & OVERTON, INC.	MARTINE 7	000
CAT080014079	ADVANCED ENVIRONMENTAL TECHNICAL SERVICE	RICHMOND	.000
CAD000030494	AEROJET SACRAMENTO OPERATIONS	RANCHO CORDOVA	.000
CAD073584393	ALPHA METALS, INC.	IRVINE	.000
CAD981404676	AMERICAN HONDA MTR CO INC PC	TORRANCE	.000
CAD089446710	AMERICAN RECOVERY, INC	ALHAMBRA	416.398
CAD981450893	AMGEN, INC.	THOUSAND OAKS	.142
CAD983615964	AMGEN, INC.	THOUSAND OAKS	.000
CAT080010101	APPROPRIATE TECHNOLOGIES II, INC.	CHULA VISTA	.000
CAD044061422	ASHLAND CHEMICAL	SANTA FE SPRINGS	.000
CAD044046274	ASHLAND CHEMICAL CO.	COMMERCE	41.800
CAD091933895	ASHLAND CHEMICAL CO.	COLTON	.000
CAR000003582	ATCOR CORPORATION	SAN JUSE	.000
CAD981689706	AVALON GARDENS	DIIDBANK	.000
CAD001440704	B & C DIATING CO	IOS ANGELES	000
CAD000274027	BAKER DETROLITE	BAKERSETEI.D	000
CAD981984628	BAKER PETROLITE	BAKERSFIELD	.000
CAT080012933	BARMET ALUMINUM A WHOLY OWNED SUBSIDIARY	LONG BEACH	.000
CA7570024508	BEALE AIR FORCE BASE	BEALE AFB	.000
CAD008254708	BECKMAN INSTRUMENTS, INC.	FULLERTON	.000
CAD067786749	BKK LANDFILL	WEST COVINA	64,022.064
CAD006910954	BLUE DIAMOND GROWERS	SACRAMENTO	.000
CAD982479206	BOEING NORTH AMERICAN INC., NAA DIVISION	PALMDALE	.000
CAD093365435	BOEING NORTH AMERICAN, INC SSFL	SIMI HILLS	.000
CA1800090010	BOEING NORTH AMERICAN, INC SSFL / NASA	SIMI HILLS	.000
CAD000629972	BOEING NORTH AMERICAN, INC SSFL / 133	SIMI HILLS	.000
CA3890090001	BOEING NORTH AMERICAN, INC SSFL/RMHF	SIMI HILLS	.000
CADU6/615435	BRISTOL INDUSTRIES	BREA	.000
CATU80022148	CALLEONNIA CHARE UNIVERSITY FULLEDMON	RIALTO	.000
CA1080031461	CALIFORNIA SIALE UNIVERSITY FULLERION CALIFORNIA TECHNICAL DIATING INC	FULLERION	.000
CAD982375222	CCL PLASTIC PACKAGING	LOS ANGELES	000
CAD093435022	CERTAINTEED CORPORATION	CHOWCHILLA	.000
CAD008302903	CHEMICAL WASTE MANAGEMENT - AZUSA	AZUSA	9,748.911
CAT000646117	CHEMICAL WASTE MANAGEMENT, INC.	KETTLEMAN CITY	78,815.508
CAD043237486	CHEVRON CHEMICAL CO.	RICHMOND	141.564
CAD009114919	CHEVRON PRODUCTS COMPANY	RICHMOND	338.600
CAD008336901	CHEVRON USA PRODUCTS COMPANY EL SEGUNDO	EL SEGUNDO	.000
CAD092251677	CIRCUIT WORLD INC	ORANGE	.000
CAR000003863	COMMUNICATIONS & POWER INDUSTRIES, INC.	PALO ALTO	.000
CAD981433949	CONCORD SHOP (OCY)	CONCORD	.000
CAD981689953	CONTRA COSTA NEWSPAPERS	WALNUT CREEK	.086
CAT080011489	CONTRA COSTA POWER PLANT	ANTIOCH	.000
CAD077173920	CORRECTIONAL TRAINING FACILITY	SOLEDAD	.000
CAD009438300 CAD028409019	CPI - EIMAC DIV.	SAN CARLOS LONG BEACH	.000
CAT080033681	CROSBY & OVERTON, INC. D/K ENVIRONMENTAL	VERNON	17,175.181
CAD981692809	DALY CITY SHOP (ODY)	DALY CITY	.000
CAD983591090	DAVIS X-RAY SERVICE & SUPPLIES, INC.	REDDING	.180
CA8210020832	DEFENSE DISTRIBUTION SAN JOAQUIN SHARPE	LATHROP	.000
CA4971520834	DEFENSE DISTRIBUTION SAN JOAQUIN TRACY	TRACY	.000
CAT080013352	DEMENNO/KERDOON	COMPTON	3,267.752
CAD020161642	DETREX CORPORATION	LOS ANGELES	60.794
CAD077966349	DIABLO CANYON NUCLEAR POWER PLANT PG&E	AVILA BEACH	.000
CAD008337099	DRILUBE	GLENDALE	.000
CA0000202093	EBARA TECHNOLOGIES INC.	SACRAMENTO	.000

NOTE: Please refer to the introduction for an explanation of this list.

The RCRA Management Quantities reported in this Volume were determined AFTER the wastewater quantities were removed from the total management quantities reported by the facility.

REPORTED RCRA TREATMENT, STORAGE OR DISPOSAL (TSD) FACILITIES

EPA ID	EDWARDS AIR FORCE BASE ELECTRO MACHINING & ENGINEERING, INC. (E ELECTROLURGY ELECTRON PLATING III ENGELHARD WEST, INC. ENSCO WEST, INC. FLEET AND INDUSTRIAL SUPPLY CENTER FRONTIER ALUMINUM CORP. GCG CORP GEMERAL AMERICAN TRANSPORT CO. GENERAL ATOMICS GEMERAL ELECTRIC CO. GENERAL ELECTRIC CO. GIORGIO BEVERLY HILLS GNB TECHNOLOGIES, INC. GOLDEN W. REFINING CO. GRISWOLD INDUSTRIES GULTON-STATHAM TRANSDUCERS, INC. HARO'S ANODIZING SPECIALISTS HARTWELL CORPORATION HAYWARD SHOP (OHY) HEWLETT-PACKARD HEWLETT-PACKARD HEWLETT-PACKARD HEWLETT-PACKARD HQ DEFENSE LANGUAGE INST., POM ANNEX HQ, DLIFLC & PRESIDIO OF MONTEREY HUGHES SPACE AND COMMUNICATIONS COMPANY HY-TECH PLATING INC. IBM CORPORATION INDUSTRIAL TECTONICS BEARINGS CORP. INTERNATIONAL BILLING SERVICES IT CORPORATION VINE HILL COMPLEX ITT CANNON JAFRA COSMETICS, INT. JET PROPULSION LABORATORY JOHNSON CONTROLS BATTERY K/J PLATING INC. KAISER FOUNDATION HEALTH PLAN, INC KAISER FOUNDATION HOSPITAL	LOCATION CITY	RCRA TONS
CA1570024504	EDWARDS AIR FORCE BASE	EDWARDS AFB	.000
CAD041552118	ELECTRO MACHINING & ENGINEERING, INC. (E	COMPTON	.000
CAD981991037	ELECTROLURGY	IRVINE	.000
CAT080029465	ELECTRON PLATING III	GARDEN GROVE	.000
CAT000612150	ENGELHARD WEST, INC.	ANAHEIM	149.706
CAD044429835	ENSCO WEST, INC.	WILMINGTON	3,483.107
CA4170090027	FLEET AND INDUSTRIAL SUPPLY CENTER	OAKLAND	.000
CAD983594128	FRONTIER ALUMINUM CORP.	CORONA	.000
CAD059240663	GCG CORP	GLENDALE	.000
CAD055698815	GENERAL AMERICAN TRANSPORT CO.	COLTON	.000
CAD06/63895/	GENERAL ATOMICS	SAN DIEGO	.000
CAD009142290	CENERAL CHEMICAL CORPORATION	OVRIVND	.000
CAD009200075	CENERAL ELECTRIC CO.	ANALIETM	.000
CAD030384302	GIORGIO REVERLY HILLS	RANCHO CUCAMONGA	000
CAD097854541	GNR TECHNOLOGIES INC	LOS ANGELES	126 916
CAD051485043	GOLDEN W. REFINING CO.	SANTA FE SPRINGS	.000
CAD057477994	GRISWOLD INDUSTRIES	COSTA MESA	.000
CAD008237109	GULTON-STATHAM TRANSDUCERS, INC.	COSTA MESA	.000
CAD982412702	HARO'S ANODIZING SPECIALISTS	SANTA CLARA	.000
CAD008286536	HARTWELL CORPORATION	PLACENTIA	.000
CAD981434061	HAYWARD SHOP (OHY)	HAYWARD	.000
CAD009122532	HEWLETT-PACKARD	PALO ALTO	.000
CAT000617266	HEWLETT-PACKARD	PALO ALTO	.000
CAD981974918	HEXCEL COMPOSITES	ANAHEIM	.000
CA7210020676	HQ, DEFENSE LANGUAGE INST., POM ANNEX	PRESIDIO OF MONTEREY	.000
CA6210490383	HQ, DLIFLC & PRESIDIO OF MONTEREY	PRESIDIO OF MONTEREY	.000
CAD060897063	HUGHES SPACE AND COMMUNICATIONS COMPANY	EL SEGUNDO	.000
CAD982471088	HY-TECH PLATING INC.	SAN CARLOS	.000
CAD990843989	IBM CORPORATION	SAN JOSE	.000
CAD008334781	INDUSTRIAL TECTONICS BEARINGS CORP.	RANCHO DOMINGUEZ	.000
CAD982319725	INTERNATIONAL BILLING SERVICES	EL DORADO HILLS	.000
CAD000060012	IT CORPORATION PANOCHE FACILITY	BENICIA	45.250
CAD982521460	TTT COMPORATION VINE HILL COMPLEX	MARTINEZ	1.800
CAD049974231	TARRA COGMETTOS INT	SANIA ANA	.000
CAD981091434	JET PROPILSION LABORATORY	PASADENA	1 675
CAD000013030	JOHNSON CONTROLS BATTERY	FILLERTON	000
CAD981172125	K/J PLATING INC.	GRAND TERRACE	.000
CAD983600347	KAISER FOUNDATION HEALTH PLAN, INC	FAIRFIELD	.000
CAD983600461	KAISER FOUNDATION HEALTH PLAN, INC	NAPA	.000
CAR000016592	KAISER FOUNDATION HEALTH PLAN, INC	VACAVILLE	.000
CAD981427016	KAISER FOUNDATION HEALTH PLAN, INC.	VALLEJO	.000
CAD981427677	KAISER FOUNDATION HOSPITAL	MARTINEZ	.000
CAD983600339	KAISER FOUNDATION HOSPITALS	BERKELEY	659.067
CAD981385677	KESTER SOLDER CO.	ANAHEIM	.000
CAD088504881	KINSBURSKY BROTHERS SUPPLY INC.	ANAHEIM	1,862.181
CAD008284739	KOTOFF AND COMPANY	EL MONTE	.000
CAD050806850	LAIDLAW ENV. SERVICES (LOS ANGELES), INC	LOS ANGELES	63.776
CAD059494310	LAIDLAW ENVIRONMENTAL SERV. (SAN JOSE)	SAN JOSE	88.853
CAD980675276	LAIDLAW ENVIRONMENTAL SERVICE (LOKERN),	BUTTONWILLOW	9,465.930
CAD000633164	LAIDLAW ENVIRONMENTAL SERVICES (IMPERIAL	WESTMORLAND	23,954.800
CA4890008986	LAWRENCE BERKELEY NATIONAL LABORATORY	BERKELEY	.000
CA2890012584	LAWRENCE LIVERMORE NATIONAL LABORATORY M	LIVERMORE	.000
CA2890090002 CAD000827758	LAWRENCE LIVERMORE NATIONAL LABORATORY-S LIGHTING RESOURCES, INC.	TRACY ONTARIO	.000
CAD980694590	LINEAR TECHNOLOGY CORPORATION	MILPITAS	.000
5.10700071370	LILLIE IBOMOLOGI COMONATION		. 300

NOTE: Please refer to the introduction for an explanation of this list.

The RCRA Management Quantities reported in this Volume were determined AFTER the wastewater quantities were removed from the total management quantities reported by the facility.

REPORTED RCRA TREATMENT, STORAGE OR DISPOSAL (TSD) FACILITIES

EPA ID	TSD FACILITY NAME LONG BEACH NAVAL SHIPYARD LUBECO, INC. L3 COMMUNICATIONS, POWER MAGNETICS M.S. BELLOWS MAIN STREET CENTER MALLINCKRODT BAKER, INC. MARCEL ELECTRONICS MARINE CORPS BASE CAMP PENDLETON MATTEL, INC. MCCLELLAN AIR FORCE BASE MCP FOODS FIRMENICH	LOCATION CITY	RCRA TONS MANAGED
 CA6170023109	IONG REACH NAVAL SHIPYARD	LONG REACH	0.00
CAD981690019	LUBECO INC	LONG BEACH	000
CAD096018395	L3 COMMUNICATIONS, POWER MAGNETICS	GARDENA	.000
CAD982021412	M.S. BELLOWS	HUNTINGTON BEACH	.000
CAD000633305	MAIN STREET CENTER	LOS ANGELES	1.346
CAD043236942	MALLINCKRODT BAKER, INC.	HAYWARD	.000
CAD981967797	MARCEL ELECTRONICS	ORANGE	.000
CA2170023533	MARINE CORPS BASE CAMP PENDLETON	CAMP PENDLETON	.000
CAD982433401	MATTEL, INC. MCCLELLAN AIR FORCE BASE MCP FOODS FIRMENICH	EL SEGUNDO	.000
CA4570024337	MCCLELLAN AIR FORCE BASE	MCCLELLAN AIR FORCE BASE	.000
CAD008255333	MCP FOODS FIRMENICH	ANAHEIM	.000
CAD0/6180843	MCWHORTER TECHNOLOGIES, INC	LYNWOOD	.000
CAD0//182293	METECH INTERNATIONAL, INC.	GILRUY	76.749
CAD009124717	MOHAWK LARORATORIES OF CA	SAN JUSE SIINNVVATE	32.079
CAD000539321	MOLYCORP. INC. MOUNTAIN PASS. CA	MOUNTAIN PASS	.000
CAD008334260	MORTON ELECTRONIC MATERIALS	TUSTIN	.000
CAD080709587	NATIONAL AIRMOTIVE CORPORATION	OAKLAND	.000
CAD982444887	NATIONAL CEMENT CO.	LEBEC	16,020.506
CA3170024381	NAVAL AIR STATION LEMOORE	LEMOORE	.000
CA7170090016	NAVAL AIR STATION, NORTH ISLAND	SAN DIEGO	34.834
CA2170023152	NAVAL AIR WEAPONS STATION	CHINA LAKE	.000
CA9170023130	NAVAL AMPHIBIOUS BASE CORONADO, CA	SAN DIEGO	.000
CA4170090456	NAVAL AUXILIARY LANDING FIELD	SAN CLEMENTE ISLAND	.000
CA6170023323	NAVAL CONSTRUCTION BATTALION CENTER	PORT HUENEME	.000
CA61/0024289	NAVAL MEADONS STATION CONCORD	SAN DIEGO CONCORD	34.080
CA/1/0024528	NAVAL WEAPONS STATION CONCORD	ALAMEDA	.000
CA1170030012	MATTEL, INC. MCCLELLAN AIR FORCE BASE MCP FOODS FIRMENICH MCWHORTER TECHNOLOGIES, INC METECH INTERNATIONAL, INC. MICRO METALLICS CORPORATION MOHAWK LABORATORIES OF CA. MOLYCORP, INC., MOUNTAIN PASS, CA MORTON ELECTRONIC MATERIALS NATIONAL AIRMOTIVE CORPORATION NATIONAL CEMENT CO. NAVAL AIR STATION LEMOORE NAVAL AIR STATION, NORTH ISLAND NAVAL AIR WEAPONS STATION NAVAL AUXILIARY LANDING FIELD NAVAL CONSTRUCTION BATTALION CENTER NAVAL STATION SAN DIEGO NAVAL WEAPONS STATION CONCORD NAVY TRANSITION OFFICE - ALAMEDA OAKLAND SHOP ANNEX (OSA) OAKLAND SHOPS (OKS) OLYMPIC PCB STORAGE FACILITY PACIFIC COAST PRODUCERS CAN PLANT PACIFIC GAS AND ELECTRIC COMPANY/MORRO B PACIFIC POLYMERS, INC. PACIFIC RESOURCE RECOVERY PALOMAR MEDICAL CENTER PARKER HANNIFIN - CSO PAT X-RAY COMPANY INCORPORATED P	ALAMEDA	000
CAD981433881	OAKLAND SHOP ANNEX (OSA)	OAKLAND	.000
CAD981655012	OAKLAND SHOPS (OKS)	OAKLAND	.000
CAD981422017	OLYMPIC PCB STORAGE FACILITY	LOS ANGELES	.000
CAD063036776	PACIFIC COAST PRODUCERS CAN PLANT	LODI	.000
CAT080011646	PACIFIC GAS AND ELECTRIC COMPANY/MORRO B	MORRO BAY	.000
CAD056588403	PACIFIC POLYMERS, INC.	GARDEN GROVE	.000
CAD008252405	PACIFIC RESOURCE RECOVERY	LOS ANGELES	9,175.971
CAD073379026	PALOMAR MEDICAL CENTER	ESCONDIDO	.000
CATU80012537	PARKER HANNIFIN - CSU	TKATNE	.000
CAD982477390	DAT Y-DAY COMDANY INCORPORATED	RANCHO CORDOVA	.000
CAD981373806	PE APPLIED BIOSYSTEMS DIV	FOSTER CITY	000
CAD008286148	PERVO PAINT COMPANY	LOS ANGELES	.000
CAD008488025	PHIBRO-TECH, INC.	SANTA FE SPRINGS	35,785.217
CAD981160948	PHIBRO-TECH, INC.	UNION CITY	1,193.602
CAD982523102	PHOTOTEK	SAN JOSE	1.975
CAT080011695	PITTSBURG POWER PLANT	PITTSBURG	.000
CAD981387814	POLYCARBON, INC.	VALENCIA	.000
CAD982478455	POMERADO HOSPITAL	POWAY	.000
	POTRERO POWER PLANT	SAN FRANCISCO	.000
CAD981635741	PRIME PLATING, INC.	SUN VALLEY	.000
CAD982033292 CAD066233966	PROGRESSIVE CUSTOM WHEEL QUEMETCO INC.	RIVERSIDE CITY OF INDUSTRY	.000 154,751.660
	RAMONA GARDENS	LOS ANGELES	.000
CAD006493613	RANTEC MICROWAVE AND ELECTRONICS, INC.	CALABASAS	.000
CAD982430530	RAYTHEON MISSILE SYSTEMS CO.	POWAY	.000
	RAYTHEON SYSTEMS COMPANY, SENSORS AND EL		.000
CAD008364432	RHO CHEM CORPORATION	INGLEWOOD	5,524.765

NOTE: Please refer to the introduction for an explanation of this list.

The RCRA Management Quantities reported in this Volume were determined AFTER the wastewater quantities were removed from the total management quantities reported by the facility.

REPORTED RCRA TREATMENT, STORAGE OR DISPOSAL (TSD) FACILITIES

			RCRA TONS
EPA ID	TSD FACILITY NAME	LOCATION CITY	MANAGED
CAD981434004	RICHMOND SHOP (ORY)	RICHMOND	.000
CA7210020759	RICHMOND SHOP (ORY) RIVERBANK ARMY AMMUNITION PLANT ROMIC ENVIRONMENTAL TECHNOLOGIES, INC. ROMIC ENVIRONMENTAL TECHNOLOGIES, INC. RTI ELECTRONICS, INC S & R PRECISION CO., LLC SAFETY-KLEEN CORP - EL MONTE, CA SAFETY-KLEEN CORP - FRESNO, CA SAFETY-KLEEN CORP - HIGHLAND, CA SAFETY-KLEEN CORP - LOS ANGELES, CA SAFETY-KLEEN CORP - OAKLAND, CA SAFETY-KLEEN CORP - RANCHO CORDOVA, CA SAFETY-KLEEN CORP - RANCHO CORDOVA, CA SAFETY-KLEEN CORP - SANDIEGO, CA SAFETY-KLEEN CORP - SANDIEGO, CA SAFETY-KLEEN CORP - SAN DIEGO, CA SAFETY-KLEEN CORP - SAN JOSE, CA SAFETY-KLEEN CORP - SAN JOSE, CA SAFETY-KLEEN CORP - SANTA ANA, CA SAFETY-KLEEN CORP - SANTA BARBARA, CA SAFETY-KLEEN CORP - SYLMAR, CA SAFETY-KLEEN CORP. SANDIA NATIONAL LABORATORIES/CA SARDO & SONS WAREHOUSING INC. SARGENT FLETCHER INC. SDG&E - MIRAMAR SERMATECH INTL. INC. SHELL MARTINEZ REFINING COMPANY SIERRA ALUMINUM CO. SIERRA	RIVERBANK	.000
CAD009452657	ROMIC ENVIRONMENTAL TECHNOLOGIES, INC.	EAST PALO ALTO	701.508.500
CAD982439895	ROMIC ENVIRONMENTAL TECHNOLOGIES, INC.	REDWOOD CITY	.000
CAD081816597	RTI ELECTRONICS, INC	ANAHEIM	.000
CAR000006841	S & R PRECISION CO., LLC	FREMONT	.000
CAT000613893	SAFETY-KLEEN CORP - EL MONTE, CA	EL MONTE	.000
CAD066113465	SAFETY-KLEEN CORP - FRESNO, CA	FRESNO	.000
CAT000613927	SAFETY-KLEEN CORP - HIGHLAND, CA	HIGHLAND	.000
CAT000613935	SAFETY-KLEEN CORP - LOS ANGELES, CA	LOS ANGELES	.000
CAD053044053	SAFETY-KLEEN CORP - OAKLAND, CA	OAKLAND	.000
CAT000613950	SAFETY-KLEEN CORP - RANCHO CORDOVA, CA	RANCHO CORDOVA	.000
CAT000613943	SAFETY-KLEEN CORP - ROHNERT PARK, CA	ROHNERT PARK	.000
CA0000084517	SAFETY-KLEEN CORP - SACRAMENTO, CA	SACRAMENTO	.000
CAT000613968	SAFETY-KLEEN CORP - SALIDA, CA	SALIDA	.000
CAD080916968	SAFETY-KLEEN CORP - SAN DIEGO, CA	SAN DIEGO	.000
CAD980817159	SAFETY-KLEEN CORP - SAN JOSE, CA	SAN JOSE	.000
CAT000613976	SAFETY-KLEEN CORP - SANTA ANA, CA	SANTA ANA	.000
CAD981374077	SAFETY-KLEEN CORP - SANTA BARBARA, CA	SANTA BARBARA	.000
CAT000613992	SAFETY-KLEEN CORP - SYLMAR, CA	SYLMAR	.000
CAD093459485	SAFETY-KLEEN CORP.	REEDLEY	21,496.259
CA2890012923	SANDIA NATIONAL LABORATORIES/CA	LIVERMORE	.000
CAD983667783	SARDO & SONS WAREHOUSING INC.	CITY OF COMMERCE	.000
CAD008322737	SARGENT FLETCHER INC.	EL MONTE	.000
CAD981168107	SDG&E - MIRAMAR	SAN DIEGO	.000
CAD118555150	SERMATECH INTL. INC.	COMPTON	.000
CAD009164021	SHELL MARTINEZ REFINING COMPANY	MARTINEZ	.000
CAD982002503	SIERRA ALUMINUM CO.	RIVERSIDE	.000
CAD962030676	SIERRA ALUMINUM CO.	FONTANA	.000
CAUUUIU3/902	CIEDRA ADMY DEDOT	TONIANA UEDI ONC	.000
CA3210020843	SIERRA ARMI DEPOI SIGMA MEDICAI, IMAGING INC	FRESNO	4 039
CAD002011300	SILICONIX INC	SANTA CLARA	000
CAD0001131352	SOUTH COAST AREA TRANSIT	OXNARD	000
CAD000630921	SOUTHERN CALIFORNIA EDISON CO	SAN CLEMENTE	.000
CAT000625137	SOUTHERN CALIFORNIA GAS COMPANY PICO RIV	PICO RIVERA	.000
CAD981172554	SOUTHWEST MARINE	SAN DIEGO	.000
CAD980638076	SOUTHWEST MARINE, SAN PEDRO	TERMINAL ISLAND	.000
CAD982316523	SPEC-ELECTROPLATING	SAN RAFAEL	2.089
CAD008266892	SPS TECHNOLOGIES, INC	SANTA ANA	.000
CAD096882865	STAINLESS MICRO-POLISH, INC	ANAHEIM	.000
CAD982049439	STANFORD UNIVERSITY	STANFORD	.000
CAD000088252	STATEWIDE ENVIRONMENTAL SERVICES	LOS ANGELES	.000
CAD131925711	STEVEN METAL FINISHING	ORANGE	.000
CAD000099259	SYVA COMPANY - CUPERTINO	CUPERTINO	.000
CAD983610114	SYVA COMPANY - EVERGREEN SITE	SAN JOSE	.000
CAD980814891	SYVA COMPANY - SHOREBIRD SITE	MOUNTAIN VIEW	.000
CAD059277137	TECHALLAY CO	PERRIS	.000
CAD980894208	TEIKURO CORPORATION	HAYWARD	.000
CAD990833006	TELEDYNE RELAYS TELEDYNE ELECTRONIC TECH		.000
CAD009220898	TELEDYNE RYAN AERONAUTICAL	HOLLISTER	.000
CAD981573710	TENET HEALTHSYSTEM DESERT, INC	PALM SPRINGS	.000
CAD009547050	THE DOW CHEMICAL CO, TORRANCE FACILITY	TORRANCE	.000
CAD076528678	THE DOW CHEMICAL COMPANY PITTSBURG, CA	PITTSBURG	1,047.357
CAD980881676	TOSCO LOS ANGELES REFINERY - CARSON	CARSON	.000
CA5570024575	TRAVIS AIR FORCE BASE CALIFORNIA	TRAVIS AIR FORCE BASE	.000
CAD008324949	TRW SPACE & ELECTRONICS MANHATTAN BEACH	MANHATTAN BEACH	.000

NOTE: Please refer to the introduction for an explanation of this list.

The RCRA Management Quantities reported in this Volume were determined AFTER the wastewater quantities were removed from the total management quantities reported by the facility.

REPORTED RCRA TREATMENT, STORAGE OR DISPOSAL (TSD) FACILITIES

			RCRA TONS
EPA ID	TSD FACILITY NAME	LOCATION CITY	MANAGED
CAD981574171	TRW SPACE & ELECTRONICS REDONDO BEACH	REDONDO BEACH	.000
	U.S. FILTER RECOVERY SERVICES(CA), INC.		.000
CA9690308730	U.S.C.G. ISC SAN PEDRO	•	.000
CAT080012693	UNITED AIRLINES, INC.	LOS ANGELES	.000
CAD041842501	UNITED CAN COMPANY UNITED DEFENSE, LP	HAYWARD	.000
CAR000034173	UNITED DEFENSE, LP	SANTA CLARA	.000
CAD001705235	UNITED TECHNOLOGIES CORPORATION	SAN JOSE	.000
CAD009108705	UNOCAL CORPORATION SAN FRANCISCO REFINER		3.774
CAD009150194	USS-POSCO INDUSTRIES VALLEY TODECO INC. VANDENBERG AFB VISTA PAINT	PITTSBURG	.000
CAT080014103	VALLEY TODECO INC.	SYLMAR	.000
CA9570025149	VANDENBERG AFB	VANDENBERG	.000
CAT080033277	VISTA PAINT	FULLERTON	.000
CAD980737936	VLSI TECHNOLOGY, INC.	SAN JOSE	.000
CAD981391873	WAKEFIELD EXTRUSON CORP.	FULLERTON	.000
CAD982020836	WASHINGTON HOSPITAL	FREMONT	.000
CA0170024491	WEAPONS SUPPORT FACILITY, SEAL BEACH	SEAL BEACH	.000
CAD008245714	WESCAL INDUSTRIES	RANCHO DOMINGUEZ	.000
CAD041844002	WEST COUNTY LANDFILL, INC	RICHMOND	.000
CAD059498428	WESTAK	SUNNYVALE	.000
CAD076296813	XEROX PALO ALTO RESEARCH CENTER	PALO ALTO	.000
CA8170090023	YERMO ANNEX, MCLB, BARSTOW, CA	BARSTOW	.000
CAR000002501	32ND ST. NAVAL STATION (SOUTHWEST MARINE	SAN DIEGO	.000

NOTE: Please refer to the introduction for an explanation of this list.

The RCRA Management Quantities reported in this Volume were determined AFTER the wastewater quantities were removed from the total management quantities reported by the facility.

COLORADO

REPORTED RCRA TREATMENT, STORAGE OR DISPOSAL (TSD) FACILITIES

EPA ID	TSD FACILITY NAME	LOCATION CITY	RCRA TONS MANAGED
COD980591184	CHEMICAL WASTE MANAGEMENT, INC	HENDERSON	.000
COD000109975	COLORADO REFINING COMPANY	COMMERCE CITY	.000
COD069712792	COLORADO STATE UNIVERSITE (STORAGE)	FT COLLINS	.000
COT090011529	COLORADO STATE UNIVERSITY (DISPOSAL)	FT COLLINX	.000
CO2210020150	DECM	FORT CARSON	.000
COD007060981	E. I. DUPONT DE NEMOURS & CO INC	LOUVIERS	.000
COD078341658	KODAK COLORADO DIVISION	WINDSOR	.000
COD991300484	LAIDLAW ENV SERVICES(DEER TRAIL) INC.	DEER TRAIL	37,656.839
COD005127279	OEA, INC.	AURORA	.000
CO8213820725	PUEBLO CHEMICAL DEPOT (PCD)	PUEBLO	.000
COD000716597	ROCKWELL SEMICONDUCTOR SYSTEMS CO S	COLORADO SPRINGS	.000
CO7890010526	ROCKY FLATS PLANT - US DOE	GOLDEN	1.374
CO5210020769	ROCKY MOUNTAIN ARSENAL	COMMERCE CITY	.000
COD000716621	SAFETY-KLEEN CORP	ENGLEWOOD	.000
COD000716639	SAFETY-KLEEN CORP	PUEBLO	.000
COT090010851	SAFETY-KLEEN CORP	GRAND JUNCTION	.000
COD007057995	SUNDSTRAND AEROSPACE	DENVER	.000
COD981551286	SYNTEX LYONS GROUNDWATER CLEANUP PROJECT	LYONS	.000
CO6890090065	U.S. DOE GRAND JUNCTION OFFICE	GRAND JUNCTION	.000
COD007431505	UNIVERSITY OF COLORADO, BOULDER		.000
COD980718902	UNOCAL PARACHUTE CREEK SHALE OIL PR	PARACHUTE	.000
C00001038710	WESFRAC, INC.	FRUITA	.000

NOTE: Please refer to the introduction for an explanation of this list.

The RCRA Management Quantities reported in this Volume were determined AFTER the wastewater quantities were removed from the total management quantities reported by the facility.

CONNECTICUT

REPORTED RCRA TREATMENT, STORAGE OR DISPOSAL (TSD) FACILITIES

			RCRA TONS
EPA ID	TSD FACILITY NAME	LOCATION CITY	MANAGED
CTD001166586	BIC CORP BONDED TECHNOLOGY, INC.	MILFORD	2.196
CTD991288788	BONDED TECHNOLOGY, INC.	CROMWELL	.000
CTD002593887	BRIDGEPORT UNITED RECYCLING	BRIDGEPORT	6,692.891
CTD000604488	CLEAN HARBORS OF CONNECTICUT, INC.	BRISTOL	1,214.174
CTD042306720	CT YANKEE HADDAM NECK PLANT	HADDAM	.000
CTD001159730	DOW CHEMICAL CO. ALLYNS POINT PLT	GALES FERRY	697.848
CTD089631956	EAST COAST ENVIRONMENTAL SERVICES	NEW HAVEN	.000
CTD058509712	ENSIGN BICKFORD CO	SIMSBURY	CBI DATA
CTD001169010	ENTHONE-OMI INC.	WEST HAVEN	3.200
CTD001453711	GENERAL ELECTRIC	BRIDGEPORT	.000
CTD001685312	GENERAL ELECTRIC CO	PLAINVILLE	.000
CTD001145341	HAMILTON STANDARD DIVISION OF U T C		.000
CTD983896341	LOGANO TRANSPORTATION CO INC	PORTLAND	.000
CTD001164599	MCDERMID, INC.	WATERBURY	.000
CTD000845198	MILLSTONE NUCLEAR POWER STATION		.000
CTD980916779	OLIN CORP CHEM GRP RESEARCH CENTER		.000
CTD053704110	OLIN CORP SOMERS THIN STRIP BRASS		.000
CTD001168533	PHARMACIA & UPJOHN COMPANY		.000
CTD001449511	PRATT & WHITNEY NORTH HAVEN	NORTH HAVEN	.000
CTD000845982	SAFETY-KLEEN CORP	W. HARTFORD	.000
CTD980667927	SAFETY-KLEEN CORP	W. HARTFORD BRANFORD PLAINFIELD	.742
CTD001156009	SAFETY-KLEEN CORP.	PLAINFIELD	.742
CTD001449784	SIKORSKY AIRCRAFT CORP.	STRATFORD	.000
CTD072115793	SORVALL PRODUCTS LP	NEWTOWN	.000
CT0690307871	U.S. COAST GUARD ACADEMY	NEW LONDON	.000
CTD001449826	UNIROYAL CHEMICAL	NAUGATUCK	.000
	UNITED OIL RECOVERY, INC.	MERIDEN	18,067.975
CT4170022020	US NAVAL SUBMARINE BASE	GROTON	.000

NOTE: Please refer to the introduction for an explanation of this list.

The RCRA Management Quantities reported in this Volume were determined AFTER the wastewater quantities were removed from the total management quantities reported by the facility.

DELAWARE

REPORTED RCRA TREATMENT, STORAGE OR DISPOSAL (TSD) FACILITIES

			RCRA TONS
EPA ID	TSD FACILITY NAME	LOCATION CITY	MANAGED
DE8570024010	DOVER AIR FORCE BASE	DOVER	.268
DED003930807	DUPONT - EXP. STATION	WILMINGTON	2,130.994
DED002366854	HARPER THIEL INC	WILMINGTON	.000
DED001315647	HERCULES RESEARCH CENTER	WILMINGTON	.000

NOTE: Please refer to the introduction for an explanation of this list.

The RCRA Management Quantities reported in this Volume were determined AFTER the wastewater quantities were removed from the total management quantities reported by the facility.

DISTRICT OF COLUMBIA

REPORTED RCRA TREATMENT, STORAGE OR DISPOSAL (TSD) FACILITIES

EPA ID	TSD FACILITY NAME	LOCATION CITY	RCRA TONS MANAGED
DC8170024311	NAVAL RESEARCH LABORATORY	WASHINGTON	.000

NOTE: Please refer to the introduction for an explanation of this list.

The RCRA Management Quantities reported in this Volume were determined AFTER the wastewater quantities were removed from the total management quantities reported by the facility.

FLORIDA

REPORTED RCRA TREATMENT, STORAGE OR DISPOSAL (TSD) FACILITIES

		LOCATION CITY PANAMA CITY MIAMI LAKELAND PATRICK AFB ORLANDO TAMPA SARASOTA GREEN COVE SPRINGS STUART LARGO TAMPA	RCRA TONS
EPA ID	TSD FACILITY NAME	LOCATION CITY	MANAGED
FLD004065926	ARIZONA CHEMICAL	PANAMA CITY	947.991
FLD059861344	ASHLAND CHEMICAL, INC	MIAMI	.000
FLD000605519	BORDEN, INC	LAKELAND	.000
FL2800016121	CAPE CANAVERAL AIR STATION	PATRICK AFB	.000
FLD980559728	CHEMICAL CONSERVATION CORPORATION	ORLANDO	.000
	CITY ENVIRONMENTAL SERVICES INC.	TAMPA	.000
FLD083200998	DMB/SARASOTA I, L.P.	SARASOTA	.000
FLD004059085	FLORIDA SOLITE COMPANY	GREEN COVE SPRINGS	.000
FLT970057055	FORMER MARTIN COUNTRY RIFLE RANGE	STUART	.000
FLD004088258	GENERAL COMPONENTS, INC	LARGO	.000
FLD004092839	GULF COAST RECYCLING, INC.	TAMPA	23,811.300
FLD984209312	INDUSTRIAL SERVICES	PLANT CITY	.000
FLD004106811	KAISER ALUMINUM & CHEMICAL CORP	MULBERRY	120,009.200
FLD981474802	LAIDLAW ENVIRONMENTAL SERVICES (TS), INC	CLEARWATER	.000
FLD980729610	LAIDLAW ENVIRONMENTAL SERVICES OF BARTOW	BARTOW	4,067.037
FLD047966593	MARTIN ELECTRONICS, INC	PERRY	.000
FLD982106429	MASTER PACKAGING, INC	TAMPA	16.690
FLD984262782	FLORIDA SOLITE COMPANY FORMER MARTIN COUNTRY RIFLE RANGE GENERAL COMPONENTS, INC GULF COAST RECYCLING, INC. INDUSTRIAL SERVICES KAISER ALUMINUM & CHEMICAL CORP LAIDLAW ENVIRONMENTAL SERVICES (TS), INC LAIDLAW ENVIRONMENTAL SERVICES OF BARTOW MARTIN ELECTRONICS, INC MASTER PACKAGING, INC MERCURY TECHNOLOGIES INTERNATIONAL AND MUNTERS CORPORATION NASA - KENNEDY SPACE CENTER NAVAL AIR STATION CECIL FIELD NAVAL AIR STATION CECIL FIELD NAVAL AIR STATION PENSACOLA NAVAL STATION MAYPORT NAVAL UNDERSEA WARFARE CENTER NORTHROP GRUMMAN ST. AUGUSTINE OLDOVER CORPORATION P-3 INC	WEST MELBOURNE	321.021
FLD984241075	MUNTERS CORPORATION	FORT MYERS	.000
FL6800014585	NASA - KENNEDY SPACE CENTER	KENNEDY SPACE CENTER	3.639
FL6170022952	NAVAL AIR STATION	KEY WEST.	.000
FL5170022474	NAVAL AIR STATION CECIL FIELD	JACKSONVILLE	.000
FL6170024412	NAVAL AIR STATION JACKSONVILLE	JACKSONVILLE	.000
FL9170024567	NAVAL AIR STATION PENSACOLA	PENSACOLA	.000
FL9170024260	NAVAL STATION MAYPORT	MAYPORT	.000
FL4170090001	NAVAL UNDERSEA WARFARE CENTER	ANDROS ISLAND, BAHAMAS	.000
FLD046771952	NORTHROP GRUMMAN ST. AUGUSTINE	ST. AUGUSTINE	.000
FLD000737312	OLDOVER CORPORATION	GREEN COVE SPRINGS	.000
FL0000904300	P-3 INC	TAMPA	21.832
FL2570024404	PATRICK AIR FORCE BASE	PATRICK AIR FORCE BASE	.000
FLD980711071	PERMA FIX OF FLORIDA	GAINESVILLE	.000 2,405.172
FLD047096524	PRIMEX TECHNOLOGIES, INC.	ST. MARKS	.064
FL0000207449	RECYCLIGHTS, INC.	TALLAHASSEE	58.652
FL0000359679	RECYCLIGHTS, INC.	LAKELAND	.055
FLD000776716	SAFETY-KLEEN CORP	PORT CHARLOTTE	.000
FLD980847214	SAFETY-KLEEN CORP	ORANGE PARK	.000
FLD980847271	SAFETY-KLEEN CORP	TAMPA	.000
FLD982133159	SAFETY-KLEEN CORP	TALLAHASSEE	.000
FLD984167791	SAFETY-KLEEN CORP	BOYNTON BEACH	.000
FLD984171165	SAFETY-KLEEN CORP	SANFORD	.000
FLD984171694	SAFETY-KLEEN CORP	MEDLEY	.000
FLD057231821	STERLING FIBERS, INC	PACE	.000
FLD000823393	UNIVERSITY OF FLORIDA	GAINESVILLE	.000
FL8570024366	USAF AFDTC/EM	EGLIN AFB	.000
FL6890090008	USDE PINELLAS PLANT	LARGO	.000
FLD001447952	NAVAL UNDERSEA WARFARE CENTER NORTHROP GRUMMAN ST. AUGUSTINE OLDOVER CORPORATION P-3 INC PATRICK AIR FORCE BASE PERMA FIX OF FLORIDA PRIMEX TECHNOLOGIES, INC. RECYCLIGHTS, INC. RECYCLIGHTS, INC. SAFETY-KLEEN CORP SAFETY-KLEEN CO	JUPITER	55,897.495

NOTE: Please refer to the introduction for an explanation of this list.

The RCRA Management Quantities reported in this Volume were determined AFTER the wastewater quantities were removed from the total management quantities reported by the facility.

GEORGIA

REPORTED RCRA TREATMENT, STORAGE OR DISPOSAL (TSD) FACILITIES

			RCRA TONS
EPA ID	TSD FACILITY NAME	LOCATION CITY	MANAGED
GAD096629282	ADVANCED ENV TECHNICAL SERVICES DBA CWM	MORROW	3,736.480
GAD980708788	ALL-PAK, INC.	DECATUR	279.000
GAD033582461	ALTERNATE ENERGY RESOURCES, INC.	AUGUSTA	718.376
GAD041007063	ASHLAND CHEMICAL COMPANY- SAVANNAH, GA	SAVANNAH	.000
GAD093380814	CHEMICAL CONSERVATION OF GA INC	VALDOSTA	25,845.435
GAD003275468	CHEMICAL PRODUCTS CORPORATION	CARTERSVILLE	.000
GAR000008136	DAIKI CORPORATION	ADAIRSVILLE	.000
GAD003275971	DAMAR, INC.	MARIETTA	.000
GAD006924872	DELTA AIR LINES, INC.	ATLANTA	.000
GAD051011609	DSM CHEMICALS NORTH AMERICA, INC.	AUGUSTA	2,833.427
GAD981278195	EAGLE BRIDGES COMPANY, INC.	BYRON	.000
GAD037878899	FLEY-PAK, INC.	ALPHARETTA	.000
GA9210020872	FORT STEWART, GA	FORT STEWART	.000
GAD003308145	G.E. MEDIUM TRANSFORMER	ROME	.000
GAD000229906	GDOT PROJECT STP-MS(170) JEFF DAVIS CO	ATLANTA	15.500
GAD070330576	GNB TECHNOLOGIES, INC.	COLUMBUS	467.500
GAD061022216	GULFSTREAM AEROSPACE CORPORATION	SAVANNAH	.000
GAD981226541	HAYES LEMMER INTERNATIONAL	GAINESVILLE	.000
GAD981237183	HENKEL SURFACE TECHNOLOGIES	CALHOUN	.000
GAD004065520	HERCULES INCORPORATED	BRUNSWICK	.000
GAD984313288	JERED INDUSTRIES, INC.	BRUNSWICK	.000
GA4170090001	KINGS BAY NAVAL SUBMARINE BASE	KINGS BAY	.000
GA8570024606	LOCKHEED MARTIN AERONAUTICAL SYSTEMS	MARIETTA	1,782.000
GAD097799290	MARATHON OIL COMPANY- MACON, GA	MACON	.000
GAD981269095	MCF SYSTEMS ATLANTA INC	DECATUR	4,086.003
GA7170023694	MCLB ALBANY	ALBANY	.000
GAD084823301	MCWHORTER TECHNOLOGIES, INC.	FOREST PARK	2,143.559
GAD003324985	MERCK & CO, INC.	ALBANY	.000
GAD000616367	MKC ENTERPRISES INC	DORAVILLE	2.024
GA0570024109	MOODY AFB	MOODY AFB	.000
GAR000003962	NACOM. CORP.	GRIFFIN	.000
GAD097392971	NORTHWEST AIRLINES, INC.	ATLANTA	.000
GAD981237118	NUTRASWEET	AUGUSTA	25,851.220
GAD106680002	OMC-CALHOUN	CALHOUN	.000
GAD075876623	PPG ARCHITECTURAL FINISHES	EAST POINT	.000
GAD003268885	RHONE-POULENC INC.	MARIETTA	.000
GA1570024330	ROBINS AIR FORCE BASE	WARNER ROBINS	4.602
GAD000823096	SAFETY-KLEEN CORP COLUMBUS	COLUMBUS	.000
GAD000776781	SAFETY-KLEEN CORP GARDEN CITY	GARDEN CITY	.000
GAD980709257	SAFETY-KLEEN CORP MACON	MACON	.000
GAD981265424	SAFETY-KLEEN CORP MORROW	MORROW	.000
GAD980842777	SAFETY-KLEEN CORP NORCROSS	NORCROSS	.000
GAD0631525/3	SAFT AMERICA	VALDOSTA	.000
GAD039046800	SEARLE	AUGUSTA	3,237.710
GAD001700699	SOLUTIA	AUGUSTA	37.576
GAD051034387	SOUTHERN WOOD PIEDMONT	AUGUSTA	.000
GAD065344301		SYLVANIA	.000
GAD003273224	•	NEWNAN	57.122
GAD082830803	TRI CHEM COMPANY	ATLANTA	.000 1,460.134
GAD033842543	TRI-STATE STEEL DRUM INC	GRAYSVILLE	·
GAD003275252	UNION CAMP CORP. WALDOGEA CHEMICAL	SAVANNAH	.800
GAD003299526	UNION CAMP CORP - VALDOSTA CHEMICAL	VALDOSTA	.000
GAD984274381	UNIVERSAL RUNDLE/CRANE PLUMBING	UNION POINT	.000
GA3210020084	US ARMY INFANTRY CENTER	FORT CORDON	.000
GAD210020368	USASC AND FORT GORDON	FORT GORDON	.000

NOTE: Please refer to the introduction for an explanation of this list.

The RCRA Management Quantities reported in this Volume were determined AFTER the wastewater quantities were removed from the total management quantities reported by the facility.

GUAM

REPORTED RCRA TREATMENT, STORAGE OR DISPOSAL (TSD) FACILITIES

EPA ID	TSD FACILITY NAME	LOCATION CITY	RCRA TONS MANAGED
GU5170022680	USNAVY PUBLIC WORKS CENTER, GUAM	COMNAVMAR	.000

NOTE: Please refer to the introduction for an explanation of this list.

The RCRA Management Quantities reported in this Volume were determined AFTER the wastewater quantities were removed from the total management quantities reported by the facility.

HAWAII

REPORTED RCRA TREATMENT, STORAGE OR DISPOSAL (TSD) FACILITIES

EPA ID	TSD FACILITY NAME	LOCATION CITY	RCRA TONS MANAGED
HIT000603514	UNITEK ENVIRONMENTAL SERVICES, INC	. KAPOLEI	99.116
HID087190542	UNIVERSITY OF HAWAII	HONOLULU	.000
HI1170024334	USNAVY PWC, PEARL HARBOR NAVAL COM	PLEX PEARL HARBOR	.000

NOTE: Please refer to the introduction for an explanation of this list.

The RCRA Management Quantities reported in this Volume were determined AFTER the wastewater quantities were removed from the total management quantities reported by the facility.

IDAHO

REPORTED RCRA TREATMENT, STORAGE OR DISPOSAL (TSD) FACILITIES

EPA ID	TSD FACILITY NAME	LOCATION CITY	RCRA TONS MANAGED
IDD980976831	BOISE LOCOMOTIVE COMPANY	BOISE	.612
IDD073114654	ENVIROSAFE SERVICES OF IDAHO, INC SITE B	GRAND VIEW	83,014.124
IDD070929518	FMC CORP PHOSPHORUS CHEMICALS	POCATELLO	1,010,328.882
IDD000602631	PACIFICORP	IDAHO FALLS	.000
IDD981770498	SAFETY-KLEEN CORP-BOISE	BOISE	.000
ID4890008952	US DOE ID NATIONAL ENVIRO & ENGINEERING	SCOVILLE	22.593
ID3572124557	USAF MOUNTAIN HOME BASE	MOUNTAIN HOME AFB	.000

NOTE: Please refer to the introduction for an explanation of this list.

The RCRA Management Quantities reported in this Volume were determined AFTER the wastewater quantities were removed from the total management quantities reported by the facility.

ILLINOIS

REPORTED RCRA TREATMENT, STORAGE OR DISPOSAL (TSD) FACILITIES

			RCRA TONS
EPA ID	TSD FACILITY NAME	LOCATION CITY	MANAGED
ILR000010157	A&J PLATING CO	RIVER GROVE	.000
ILD065237851	AKZO NOBEL CHEM INC	MORRIS	.000
ILD006278170	ALLIED-SIGNAL INC	METROPOLIS	.000
ILD000716894	AMERICAN WASTE PROCESSING LTD	MAYWOOD	.000
IL3890008946	ARGONNE NATIONAL LABORATORY	ARGONNE	6.890
ILD005238159	AUBREY MANUFACTURING INC	UNION	.000
ILD067989723	BAXTER HEALTHCARE CORP	ROUND LAKE	.000
		HODGKINS	4,681.019
ILD068608314	BELL LABORATORIES-DIV OF LUCNT	NAPERVILLE	.000
	BELLEVILLE ZIEBART TIDY CAR	BELLEVILLE	.000
TT D0 40 0 4 2 0 0 0	BROCKWAY STANDARD INC	FRANKLIN PARK HARTFORD	.000
TID0048843809	CHEMEICO	CHICAGO	.000 12,859.075
TTD0000004/1	COM ED DEVIDADOD CEN	BRAIDWOOD	12,859.075
TI.D000806521	COM ED BYRON STA	BYRON	000
TLD000665489	COM ED DRESDEN STA	MORRIS	. 000
ILD000803643	COM ED LASALLE CTY STA	MARSEILLES	.000
ILD060862810	COM ED QUAD CITIES STA	CORDOVA	.000
ILD010217156	CHEMETCO CLEAN HARBORS SVCS INC COM ED BRAIDWOOD STA COM ED BYRON STA COM ED DRESDEN STA COM ED LASALLE CTY STA COM ED QUAD CITIES STA COM ED ZION STA DEMERT & DOUGHERTY INC	ZION	.000
ILD047036009	DEMERT & DOUGHERTY INC	COAL CITY	.000
ILD074424938	DETREX CORP, SOLVENT & ENVR SVC DYNACIRCUITS MFG INC	MELROSE PARK	.000
ILD002992683	DYNACIRCUITS MFG INC	FRANKLIN PARK	.000
ILD982624777	ENSIGN-BICKFORD CO	WOLF LAKE	.000
ILD000666206	ENVIRITE OF ILLINOIS INC	HARVEY	495.684
ILD080012305	EQUILON ENTERPRISES	ROXANA	.000
IL6890030046	FERMILAB	BATAVIA	.000
ILR000037119	FINLEY WATER TOWER	DOWNERS GROVE	.000
LLD005443866	ENSIGN-BICKFORD CO ENVIRITE OF ILLINOIS INC EQUILON ENTERPRISES FERMILAB FINLEY WATER TOWER GENERAL ELECTRIC CO GLENVIEW CARETAKE SITE OFFICE	MATTOON	12,859.075 .000 .000 .000 .000 .000 .000 .000
	HANDY & HARMAN REFINING GROUP	GLENVIEW	227 460
	HAYDOCK CASTER COMPANY	VILLA PARA	227.409
	HERITAGE ENVIRONMENTAL SERVICE	NILES LEMONT	16 347 008
	HYDROMET ENVIRONMENTAL INC	NEWMAN	2.722.905
ILD000806075	ILLINOIS POWER CO	CLINTON	.000
	JH COLLIER INC	EAST ST LOUIS	.000
ILD990817991	KOPPERS INDUSTRIES INC LACLEDE STEEL COMPANY	GALESBURG	.000
ILD006280606	LACLEDE STEEL COMPANY	ALTON	.000
ILD980502744	LACLEDE STEEL COMPANY LAIDLAW ENVIRONMENTAL SERVICES LAWSON MARDON FLEXIBLE INC	PECATONICA	.123
		BELLWOOD	.000
10000701371	ETV BIEEE CO	HENNEPIN	43,309.723
	MARATHON ASHLAND PETROLEUM LLC	ROBINSON	20,290.690
	MCWHORTER EAST -FORMER CARGILL	CARPENIERSVILLE	.000
	MID-AMERICA PROTECTIVE COATING	FRANKLIN PARK	.000
		ELK GROVE VILLAGE	.000
ILD005115886 ILD048296180	MIDWEST LACQUER MFG CO MILLENNIUM PETROCHEMICALS	SCHILLER PARK MORRIS	.000
IL0000366849	MILPLEX CIRCUITS INC	ITASCA	.000
ILD005172325	MODERN PLATING CORP-PLANT 2	FREEPORT	.000
ILD982603730	MONTGOMERY TANK LINES INC	WILMINGTON	.000
ILD096787049	MORTON INTERNATIONAL INC	CHICAGO	.000
ILD005162102	MUELLER CO	DECATUR	.000
ILD981192552	MUELLER CO	DECATUR	.000
IL7170024577	NAVAL TRAINING CENTER	GREAT LAKES	.000
ILD005263157	NORTHWESTERN STEEL & WIRE #2	STERLING	80,409.432
ILD006271696	OLIN BRASS & WINCHESTER INC	EAST ALTON	511.988
ILD000802827	OUTBOARD MARINE CORP	WAUKEGAN	.000
ILD980679468	PENN ALUMINUM INTERNATIONAL	MURPHYSBORO	.000

NOTE: Please refer to the introduction for an explanation of this list.

The RCRA Management Quantities reported in this Volume were determined AFTER the wastewater quantities were removed from the total management quantities reported by the facility.

ILLINOIS

REPORTED RCRA TREATMENT, STORAGE OR DISPOSAL (TSD) FACILITIES

	TOD -1.071 THY WAY		RCRA TONS
EPA ID	TSD FACILITY NAME	LOCATION CITY	MANAGED
ILD000805812	PEORIA DISPOSAL CO INC	PEORIA	150,921.335
ILD062480850	PHIBRO-TECH INC	JOLIET	.000
ILD055434443	PIERCE & STEVENS CHEMICAL CORP	CAROL STREAM	.000
ILD052673027	PLYMOUTH TUBE CO	STREATOR	.000
ILD005099577	PREMIER COATINGS INC	ELK GROVE VILLAGE	.000
ILD000802801	PRIMEX TECHNOLOGIES INC	MARION	.000
IL8143609487	PRIMEX TECHNOLOGIES INC-AREA13	MARION	.000
ILD066918327	RESOURCE RECOVERY	SAUGET	1,811.821
ILD005450697	SAFETY-KLEEN CORP	CHICAGO	8,508.201
ILD093862811	SAFETY-KLEEN CORP	PEKIN	.000
ILD981088388	SAFETY-KLEEN CORP	URBANA	.000
ILD981097819	SAFETY-KLEEN CORP	CASEYVILLE	.000
ILD980613913	SAFETY-KLEEN ENVIRONSYSTEMS CO	DOLTON	76,555.221
ILD000805911	SAFETY-KLEEN SYSTEMS INC	ELGIN	.000
IL3210020803	SAVANNA ARMY DEPOT ACTIVITY	SAVANNA	.000
ILD984783779	SEARS ROEBUCK & CO	CHICAGO	.000
ILD041057902	SKILD PLATING CORP	CHICAGO	.000
ILD000802702	SOLUTIA INC	SAUGET	.000
ILD054351770	STEPAN COMPANY	ELWOOD	.000
ILD075603886	SUN CHEMICAL CORP	KANKAKEE	.000
ILD082933508	SUN CHEMICAL CORP	CHICAGO	.000
ILD055266324	SUN SPOT MINE PROPERTIES	VERMONT	.000
ILD000716860	TOYAL AMERICA INC	LOCKPORT	.000
ILD098642424	TRADE WASTE INCINERATION INC	SAUGET	26,068.934
ILD980794739	TRIAD CIRCUITS INC	ROUND LAKE	.000
ILD041544081	UNIVERSITY OF ILLINOIS	URBANA	.000
ILD023231285	WALKER WIRE CO	PONTIAC	.000
	WILDWOOD INDUSTRIES	BLOOMINGTON	.000
ILD005069380	WOODWARD GOVERNOR CO	LOVES PARK	.000

NOTE: Please refer to the introduction for an explanation of this list.

The RCRA Management Quantities reported in this Volume were determined AFTER the wastewater quantities were removed from the total management quantities reported by the facility.

INDIANA

REPORTED RCRA TREATMENT, STORAGE OR DISPOSAL (TSD) FACILITIES

			RCRA TONS
EPA ID	TSD FACILITY NAME	LOCATION CITY	MANAGED
IND006065593	TSD FACILITY NAME	INDIANAPOLIS	.000
IND000810861	AMOCO OIL CO WHITING LAKEFRONT	WHITING	137,251.600
IND016621476	ASHLAND CHEMICAL CO	SOUTH BEND	15.522
IND003913423	BETHLEHEM STEEL CORP	CHESTERTON	349,764.642
IND078911146	CHEMICAL WASTE MANAGEMENT OF INDIANA LLC	FORT WAYNE	126,202.690
IND000806851	DELPHI DELCO ELECTRONICS SYSTEMS-	KOKOMO	.000
IND980700801	DELPHI INTERIOR & LIGHTING SYSTEMS	ANDERSON	.000
IND085616837	DETREX CORP SOLVENTS&ENV SVCS	INDIANAPOLIS	893.412
IND006421325	ELI LILLY & CO - MATERIALS CTR	INDIANAPOLIS	.000
IND072040348	ELI LILLY & CO CLINTON LABS	CLINTON	26,005.478
IND006050967	ELI LILLY & CO TIPPECANOE LABS	SHADELAND	92,580.651
IND980590947	ELI LILLY & CO CLINTON LABS ELI LILLY & CO TIPPECANOE LABS ENVIRONMENTAL SERVICES OF AMERICA ESSROC CEMENT CORP	SOUTH BEND	4,630.391
IND005081542	ESSROC CEMENT CORP	LOGANSPORT	87,584.450
IND000717959	GENERAL BATTERY/EXIDE CORP	MUNCIE	57,702.283
IND006376362	GENERAL ELECTRIC CO	MT VERNON	23,864.900
IND093219012	HERITAGE ENVIRONMENTAL SERVICES	INDIANAPOLIS	38,854.617
IND980503890	HERITAGE ENVIRONMENTAL SVC INC	ROACHDALE	80,557.820
IND980501936	HERMASEAL CO AMERICAN ELECTRONIC COMPOSI	ELKHART	2,216.989
IND005105408	LANDIS & GYR	LAFAYETTE	.000
IN0000351387	LIGHTING RESOURCES INC	GREENWOOD	.000
IND006419212	LONE STAR INDUSTRIES INC	GREENCASTLE	57,283.709
IND005460209	MASON CORP METALWORKING LUBRICANTS	SCHERERVILLE	138.004
IND000646950	METALWORKING LUBRICANTS	INDIANAPOLIS	.000
TND016584641	MIDWEST STEEL DIV	PORTAGE	76,760.966
IN1210022272	NEWPORT CHEMICAL DEPOT	NEWPORT	.000
IND000646943	NEWPORT CHEMICAL DEPOT POLLUTION CONTROL INDUSTRIES, INC	EAST CHICAGO	29,317.929
IND072051394	PURDUE UNIV. LMSB	WEST LAFAYETTE	1.135
IND000199653	QUEMETCO	INDIANAPOLIS	127,698.508
IND000780403	RECLAIMED ENERGY CO INC	CONNERSVILLE	13,660.995
IND000807107	REILLY IND INC	INDIANAPOLIS	11,512.648
IND001859032	RHONE POULENC INC (RHODIA INC)	HAMMOND	13,261.260
IND000715474	SAFETY KLEEN CORP	SOUTH BEND	.000
	SAFETY KLEEN CORP	EVANSVILLE	.000
IND984874776	SAFETY KLEEN CORP -GREENWOOD	GREENWOOD	.000
IND077042034		EAST CHICAGO	16.889
IND000715466	SAFETY-KLEEN CORP	FT WAYNE	.000
IN9210020443	US ARMY IN ARMY AMMO PLT	CHARLESTOWN	.000
IN5170023498	US NAVAL SURFACE WARFARE CTR-CRANE DIV	CRANE	.000
IND016627333	VAN WATERS & ROGERS INC	SOUTH BEND	.000
IND040295347	VAN WATERS & ROGERS INC	INDIANAPOLIS	.000

NOTE: Please refer to the introduction for an explanation of this list.

The RCRA Management Quantities reported in this Volume were determined AFTER the wastewater quantities were removed from the total management quantities reported by the facility.

IOWA

REPORTED RCRA TREATMENT, STORAGE OR DISPOSAL (TSD) FACILITIES

			RCRA TONS
EPA ID	TSD FACILITY NAME	LOCATION CITY	MANAGED
IAP000001491	ALEGENT HEALTH WOODBINE CLINIC	WOODBINE	.000
IAD053739256	ALEXANDER MFG CO	MASON CITY	.000
IA0000962787	BERTCH CABINET OASIS DIV	WATERLOO	.000
IAR000005488	BLUE GRASS TANK WASH INC/GLESS BROS INC	BLUE GRASS	.000
IAD005264940		DAVENPORT	.284
IAD984566133	D A E C (DUANE ARNOLD ENERGY CENTER)	PALO	.000
IAD078091048		ELDORA	.000
IAD005289806	DEERE JOHN - WATERLOO WORKS	WATERLOO	.000
IAD005272398	DU PONT E I DE NEMOURS & CO INC	FORT MADISON	610.337
IAD045372836	EQUISTAR CHEMICALS LP FRUEHAUF DIV OF WABASH NATIONAL CORP	CLINTON	.000
IAD042450304	FRUEHAUF DIV OF WABASH NATIONAL CORP	FORT MADISON	.000
IAD000829911	HON CO OAK STEEL PLT	MUSCATINE	.000
IAT200010601	I S U - CHEMICAL WASTE HANDLING FACILITY	AMES	1.329
IAD005268115	INTERNATIONAL PAPER CO	CLINTON	.000
IA7213820445	IOWA ARMY AMMUNITION PLANT	MIDDLETOWN	18.637
IAD984566430	MAYTAG LAUNDRY PRODUCTS NEMC	NEWTON	.000
IAD005285689	MAYTAG LAUNDRY PRODUCTS PLANT 2	NEWTON	.000
IAD005273594	MONSANTO CO	MUSCATINE	2,591.571
IAD000805473	MUSCATINE CITY OF - MUSSER SITE	MUSCATINE	.000
IAD005278502	PELLA CORP	PELLA	127.109
IAD022096028	R V HOPKINS INC	DAVENPORT	.000
IAD098027592	SAFETY KLEEN CORP - DAVENPORT	DAVENPORT	.000
IAD981718000	SAFETY KLEEN CORP - DES MOINES	DES MOINES	.000
IAD078092962	SEABEE CORP JASON BLDG	HAMPTON	.000
IAD057925570	UNIVERSAL - RUNDLE CORP	OTTUMWA	.000
IAT200010924	UNIVERSITY OF IOWA OAKDALE WT	OAKDALE	.000
IAD041580721	VISKASE CORP	CENTERVILLE	.000
IAD984566018	WILLIAMSBURG MFG	WILLIAMSBURG	.000

NOTE: Please refer to the introduction for an explanation of this list.

The RCRA Management Quantities reported in this Volume were determined AFTER the wastewater quantities were removed from the total management quantities reported by the facility.

KANSAS

REPORTED RCRA TREATMENT, STORAGE OR DISPOSAL (TSD) FACILITIES

EPA ID	TSD FACILITY NAME	LOCATION CITY	RCRA TONS MANAGED
KSD007237746	AIR PRODUCTS MFG CORP	WICHITA	1,099.817
KSD031203318	ASH GROVE CEMENT PLANT	CHANUTE	30,863.205
KSD057889313	ASHLAND CHEMICAL CO	KANSAS CITY	.000
KSD070902952	CHEMICAL WASTE MANAGEMENT OF KANSAS INC	VALLEY CENTER	.000
KSD980966501	CHEMSYN SCIENCE LABS	LENEXA	.000
KS4213720499	FT LEAVENWORTH & COMBINED ARMS CTR		.000
KSD041917501	GE ENGINE SERVICES INC	ARKANSAS CITY	.000
KSD980739999	HERCULES CEMENT CO	INDEPENDENCE	22,791.977
KS0213820467	KANSAS ARMY AMMUNITION PLANT	PARSONS	221.198
KSD007148034	LAFARGE CORP	FREDONIA	.093
KSD981506025	LAIDLAW ENVIRONMENTAL SERVICES ARAGON	COFFEYVILLE	11,329.895
KSD007246846	LAIDLAW ENVIRONMENTAL SVC INC	WICHITA	9.820
KS1571924140	MCCONNELL AFB	WICHITA	.000
KSD000819086	PUEBLO CHEMICAL & SUPPLY CO	GARDEN CITY	.000
KSD000809723	SAFETY KLEEN CORP	WICHITA	.000
KSD980686844	SAFETY KLEEN CORP	DODGE CITY	.000
KSD980973515	SAFETY KLEEN CORP	EDWARDSVILLE	.000
KSD091347898	SINCLAIR OIL CORP	KANSAS CITY	.000
KS3213820878	SUNFLOWER ARMY AMMUNITION PLANT	DE SOTO	.000
KSD980633259	SYSTECH ENVIRONMENTAL CORP	FREDONIA	55,196.003
KS7680090001	U S EPA REGIONAL LABORATORY	KANSAS CITY	.000
KSD000809715	VAN WATERS & ROGERS INC	WICHITA	80.675
KSD007482029	VULCAN MATERIALS CO	WICHITA	1,437,349.299
KSD000686956	WOLF CREEK NUCLEAR OPERATING CORP	BURLINGTON	.000

NOTE: Please refer to the introduction for an explanation of this list.

The RCRA Management Quantities reported in this Volume were determined AFTER the wastewater quantities were removed from the total management quantities reported by the facility.

KENTUCKY

REPORTED RCRA TREATMENT, STORAGE OR DISPOSAL (TSD) FACILITIES

			RCRA TONS
EPA ID	TSD FACILITY NAME	LOCATION CITY	MANAGED
	ALCAN INGOT, SEBREE ALUMINUM PLANT ALLIED DRUM SERVICE, INC. ASHLAND CHEMICAL COMPANY BLUEGRASS ARMY DEPOT RICHMOND		
KYD058692526	ALCAN INGOT, SEBREE ALUMINUM PLANT	HENDERSON	.000
KYD041167396	ALLIED DRUM SERVICE, INC.	LOUISVILLE	.000
KYD024041063	ASHLAND CHEMICAL COMPANY	LOUISVILLE	.000
KY8213820105	BLUEGRASS ARMY DEPOT RICHMOND	RICHMOND	.000
KYD005009923	CALGON CARBON CORPORATION	CATLETTSBURG	7,125.453
KYD057591133	COLLIS INC.	ELIZABETHTOWN	.000
KYD003924198	E.I. DU PONT DE NEMOURS & CO., INC.		.000
KYD006373922	ELF ATOCHEM NORTH AMERICA	CARROLLTON	2,596.782
KYD006370159	ELF ATOCHEM NORTH AMERICA INC.	CALVERT CITY	2,271.275
KYD000770313	ENVIRONMENTAL CONSERVATION SYSTEMS, INC.	BROOKS	75.826
KYD006383392	KOPPERS INDUSTRIES	GUTHRIE	.000
KYD006375737	ELF ATOCHEM NORTH AMERICA ELF ATOCHEM NORTH AMERICA INC. ENVIRONMENTAL CONSERVATION SYSTEMS, INC. KOPPERS INDUSTRIES LEXMARK INTERNATIONAL INC	LEXINGTON	.000
N1DU0043001/	TMD TMC:	CALVERI CIII	30,383.042
KYD985073196	LWD SANITARY LANDFILL, INC.	CALVERT CITY	2,234.033
KYD000821942	MIDWEST ENVIRONMENTAL	LOUISVILLE	862.403
KY5170024173	NAVAL ORDNANCE STATION NEWPORT STEEL CORP WILDER PLANT	LOUISVILLE	.000
KYD991277112	NEWPORT STEEL CORP WILDER PLANT	WILDER	.000
KYD006390017	ROHM & HAAS KY, INC.	LOUISVILLE	13,449.250
KYD053348108	SAFETY-KLEEN CORP.	SMITHFIELD	26,547.390
KYD981027469	SAFETY-KLEEN CORP. (-4-090-01)	LEXINGTON	.000
KYD981027451	SAFETY-KLEEN CORP. (4-075-01)	ASHLAND	.000
KYD091514653	SAFETY-KLEEN CORP. (4-091-01)	LOUISVILLE	.000
KYD044914356	UNIVERSAL FASTENERS INC.	LAWRENCEBURG	1.000
KYD000830851	UNIVERSITY OF KENTUCKY UNIVERSITY OF LOUISVILLE	LEXINGTON	.000
KYD980840029	UNIVERSITY OF LOUISVILLE	LOUISVILLE	1.000
KY0001012012	UNIVERSITY OF LOUISVILLE ENV PROT SERV		.000
KY8890008982	US DOE PADUCAH GAS DIFFUSION PLT	PADUCAH	.000
		FORT KNOX	27.551

NOTE: Please refer to the introduction for an explanation of this list.

The RCRA Management Quantities reported in this Volume were determined AFTER the wastewater quantities were removed from the total management quantities reported by the facility.

LOUISIANA

REPORTED RCRA TREATMENT, STORAGE OR DISPOSAL (TSD) FACILITIES

			RCRA TONS
EPA ID	TSD FACILITY NAME AMAX METALS RECOVERY, INC. ANGUS CHEMICAL COMPANY ARCO CHEMICAL COMPANY BARKSDALE AFB LA BASF CORPORATION BP OIL COMPANY ALLIANCE REFINERY CATALYST RECOVERY OF LA INC CECOS INTERNATIONAL INC. CHALMETTE REFINERY CHEMICAL WASTE MANAGEMENT CHEVRON CHEMICAL COMPANY CHEVRON CHEMICAL COMPANY CHEVRON CHEMICAL COMPANY COLITGO PETROLEUM CORPORATION COLFAX CREOSOTING COMPANY CONDEA VISTA COMPANY CRAIN BROTHERS INC DOCK CUSTOM LABELS, INC CYTEC INDUSTRIES INC DSM COPOLYMER INC	LOCATION CITY	MANAGED
LAD058472721	AMAX METALS RECOVERY, INC.	BRAITHWAITE	8,982.031
LAD020597597	ANGUS CHEMICAL COMPANY	STERLINGTON	91,165.420
LAR000018333	ARCO CHEMICAL COMPANY	WESTLAKE	17,137.380
LA9571924050	BARKSDALE AFB LA	BARKSDALE AFB	.000
LAD040776809	BASF CORPORATION	GEISMAR	10,543.285
LAD056024391	BP OIL COMPANY ALLIANCE REFINERY	BELLE CHASSE	.000
LAD980622161	CATALYST RECOVERY OF LA INC	LAFAYETTE	.000
LAD000618256	CECOS INTERNATIONAL INC.	WESTLAKE	28,333.812
LAD008179707	CHALMETTE REFINERY	CHALMETTE	27,923.100
LAD000///201	CHEMICAL WASTE MANAGEMENT	SULPHUR	193,215.126
TWD02710018	CHEVRON CHEMICAL COMPANY	ST. JAMES	270 200
TAD0034199002	CITCO DETROI FIIM CODDODATION	TAKE CHADIEC	70.400
TAD000000330	COLEAN CRECOTING COMPANY	DINEVILLE	70.400
TAD086478047	CONDEA VISTA COMPANY	WESTLAKE	000
LAD008427015	CRAIN BROTHERS INC DOCK	GRAND CHENTER	.000
LAD081651119	CECOS INTERNATIONAL INC. CHALMETTE REFINERY CHEMICAL WASTE MANAGEMENT CHEVRON CHEMICAL COMPANY CHEVRON CHEMICAL COMPANY LLC CITGO PETROLEUM CORPORATION COLFAX CREOSOTING COMPANY CONDEA VISTA COMPANY CRAIN BROTHERS INC DOCK CUSTOM LABELS, INC CYTEC INDUSTRIES INC DSM COPPOLYMER INC DUPONT & DUPONT DOW ELASTOMERS INC DURAWOOD TREATING COMPANY	BOSSIER CITY	.000
LAD008175390	CYTEC INDUSTRIES INC	WAGGAMAN	1,843,382.840
LAD059130831	DSM COPOLYMER INC	ADDIS	1,287.067
LAD001890367	DUPONT & DUPONT DOW ELASTOMERS INC	LAPLACE	455,630.277
LAD069524981	DURAWOOD TREATING COMPANY	ALEXANDRIA	.000
LAD096027263		LAKE CHARLES	.000
LAD008184137	EXIDE CORP - SCHUYKILL METALS DIVISION	BATON ROUGE	20,055.230
LAD000778381	EXXON CHEMICAL COMPANY-BR PLASTICS PLANT	BATON ROUGE	11,445.150
LAD062662887	EXXON CO USA BATON ROUGE REFINERY	BATON ROUGE	6.800
LAD041224932	FORMOSA PLASTICS CORP LA	BATON ROUGE	.000
LAD089317341	GENERAL MOTORS CORPORATION	SHREVEPORT	.000
LAD057117434	GEORGIA GULF CORPORATION GROENDYKE TRANSPORT KOPPEL'S INDUSTRIES INC	PLAQUEMINE	1,843,382.840 1,287.067 455,630.277 .000 .000 20,055.230 11,445.150 6.800 .000 .000 35,011.990 .000 .000 5,511.191 105.754 45,159.600 348.449 1,030.445 .000 .000 .000 .000 .000 .000 .000
LAD108187279	GROENDYKE TRANSPORT	PORT ALLEN	.000
LAD985171594	KOPPEL'S INDUSTRIES INC	LOGANSPORT	.000
LAD981055791	LAIDLAW ENVIRONMENTAL SERVICES	COLFAX	.000
	LAIDLAW ENVIRONMENTAL SERVICES (RECOVERY	RAYNE	5,511.191
	LAIDLAW ENVIRONMENTAL SERVICES B R INC	BATON ROUGE	105.754
	LAIDLAW ENVIRONMENTAL SVCS PLAQUEMINES	PLAQUEMINE	45,159.600
LAUUUU365668	LAMP RECYCLERS OF LOUISIANA INC MARATHON ASHLAND PETROLEUM LLC MARINE SHALE PROCESSOR'S INC.	CARWILLE	1 020 445
LADU81999724	MARAIHON ASHLAND PEIROLEUM LLC	AMELIA	1,030.445
TAD001700756	MONGANTO COMPANY	III INC	000
TAD001700750	NAICO CUENTCAI COMDANY	CARVITTE	000
TAD050701007	MARTINE SHALE PROCESSOR S INC. MONSANTO COMPANY NALCO CHEMICAL COMPANY NOVARTIS CROP PROTECTION INC PPG INDUSTRIES INC PRAXAIR, INC.	ST GABRIEL	5 654 520
LAD008086506	PPG INDUSTRIES INC	WESTLAKE	78,573.031
LAD048104608	PRAXATR. INC.	GETSMAR	.000
LAD072630254	RAPIDES REGIONAL MEDICAL CENTER	ALEXANDRIA	.000
LAD008161234	RAPIDES REGIONAL MEDICAL CENTER RHONE POULENC INC	BATON ROUGE	18,607.712
LAD008213191	RUBICON INC	GEISMAR	1,529,616.200
LAD089841902	SAFETY KLEEN CORP	KENNER	.000
LAD981057441	SAFETY KLEEN CORP	PINEVILLE	.000
LAD980622104	SHELL OIL COMPANY NORCO W SITE CHEMICAL	NORCO	23,164.900
LAD008187080	THE DOW CHEMICAL COMPANY	PLAQUEMINE	39,569.864
LA0214022725	U S ARMY FORT POLK	FORT POLK	.000
LAD041581422	UNION CARBIDE CORP TAFT PLANT	TAFT	8,807.070
LAD008194060	UNIROYAL CHEMICAL COMPANY INC	GEISMAR	.000
LA4800014587	US NASA LOCKHEED MARTIN	NEW ORLEANS	.000
LAR000003798	USPFO FOR LOUISIANA WAREHOUSE	PINEVILLE	.000
LAD092681824	VULCAN CHEMICALS	GEISMAR	3,072.340
LAD981513021	X RAY UNLIMITED	LAKE CHARLES	165.720
LAD985170299	X RAY UNLIMITED	ALEXANDRIA	37.732

NOTE: Please refer to the introduction for an explanation of this list.

The RCRA Management Quantities reported in this Volume were determined AFTER the wastewater quantities were removed from the total management quantities reported by the facility.

MAINE

REPORTED RCRA TREATMENT, STORAGE OR DISPOSAL (TSD) FACILITIES

EPA ID	TSD FACILITY NAME	LOCATION CITY	RCRA TONS MANAGED
MED985466358	CIANBRO PAINT/FAB SHOP	PITTSFIELD	9.419
MED981069644	CNTRL ME POWER CO NORTH AUGUSTA SVC CTR	AUGUSTA	.000
MED040249096	CYRO INDUSTRIES	SANFORD	400.000
MED985468958	DAIGLE & HOUGHTON	FORT KENT	.098
MED037719846	DEPT OF VETERAN'S AFFAIRS	TOGUS	4.500
MED019051069	ENVIRONMENTAL COMPLIANCE CORP	SOUTH PORTLAND	.000
MED985468982	FMC CORPORATION BIO PRODUCTS	ROCKLAND	.564
MED980671796	FORT JAMES CORP	OLD TOWN	.000
MED045113495	L & I ATLANTIC	BANGOR	.000
MED019051846	LOCKARD'S COLLISION CENTER	PORTLAND	1.694
MED985471895	M. GRUMBACHER	LISBON FALLS	.183
MED019021641	MARINER FORD SALES	KENNEBUNK	.000
MED056570054	MID-STATE MACHINE PRODUCTS, INC	WINSLOW	.000
MED019041565	OGUNQUIT CAMERA	OGUNQUIT	.000
MED001099746	OSRAM SYLVANIA PRODUCTS INC	WALDOBORO	299.479
ME7170022019	PORTSMOUTH NAVAL SHIPYARD	KITTERY	.029
MED982766750	ROBERT MITCHELL CO INC DOUGLAS BROS DIV	PORTLAND	.000
MED055714588	SABRE CORPORATION	RAYMOND	2.341
MED980667810	SAFETY-KLEEN CORP	LEEDS	.000
MED985467562	SERMATECH INTERNATIONAL INC	BIDDEFORD	.000
MED981214406	US OPTICAL DISC INC	SANFORD	.000
MED985468628	WAHLCO ENGINEERED PRODUCTS INC	LEWISTON	.000
MED981888415	WEIR'S MOTOR SALES	ARUNDEL	.000

NOTE: Please refer to the introduction for an explanation of this list.

The RCRA Management Quantities reported in this Volume were determined AFTER the wastewater quantities were removed from the total management quantities reported by the facility.

MARYLAND

REPORTED RCRA TREATMENT, STORAGE OR DISPOSAL (TSD) FACILITIES

			RCRA TONS
EPA ID	TSD FACILITY NAME	LOCATION CITY	MANAGED
MDD049918659	BALTIMORE GALVANIZING CO INC	BALTIMORE	.000
MDD053945432	BETHLEHEM STEEL SPARROWS POINT DIV		.000
MDD980555189		BALTIMORE	1,329.655
MDD038942884	CONSOLIDATED PHARMACEUTICAL GROUP	BALTIMORE	.000
MDD003075942		HAVRE DE GRACE	38.406
MDD044150951	FLECK MACHINE CO INC	HANOVER	.000
MDD003071875	FMC CORP	BALTIMORE	3,166.183
MD3750832062	FREDERICK CANCER RESEARCH AND DEVELOPMEN	FREDERICK	1.348
MDD003091972	GM TRUCK & BUS GROUP	BALTIMORE	.000
MDD980554653	LAIDLAW ENVIRONMENTAL SERVICES	LAUREL	11.222
MD6150004095	NATIONAL INSTITUTES OF HEALTH	BETHESDA	.172
MD4170024687	NATIONAL NAVAL MEDICAL CENTER	BETHESDA	.000
MD4170024109	NAVAL SURFACE WARFARE CENTER	INDIAN HEAD	1.907
MD4170090001	NAVEODTECHDIV	INDIAN HEAD	.657
MDD000619718	NORTHROP GRUMMAN BWI SITE	LINTHICUM	.000
MDD000737106	SAFETY KLEEN CORP	GLEN BURNIE	.000
MDD981034291	SAFETY KLEEN CORP	BALTIMORE	.000
MDD000215160	SHERWIN WILLIAMS CO	BALTIMORE	.000
MDD003067121	THIOKOL CORP	ELKTON	9.450
MDD050793926	TOWSON STATE UNIVERSITY	TOWSON	1.460
MD3210021355	U S ARMY GARRISON ABERDEEN PROVING GRND	APG	.000
MDD980829873		COLLEGE PARK	.000
MD8213822762		ADELPHI	.000
MD9210020567	US DEPT OF ARMY FT MEADE		.000
MDD074933961	W R GRACE & CO	COLUMBIA	.000

NOTE: Please refer to the introduction for an explanation of this list.

The RCRA Management Quantities reported in this Volume were determined AFTER the wastewater quantities were removed from the total management quantities reported by the facility.

MASSACHUSETTS

REPORTED RCRA TREATMENT, STORAGE OR DISPOSAL (TSD) FACILITIES

			RCRA TONS
	TSD FACILITY NAME	LOCATION CITY	MANAGED
	ADTEC ELECTROPLATING		.000
MAD046613279	ATTLEBORO REFINING CO HANDY & HARMAN		411.984
		MIDLLETON	1,554.297
	BOSTON EDISON COMPANY, INC.		.000
MAD001034016	CAMBRIDE PLATING COMPANY CLEAN HARBORS OF BRAINTREE, INC.	BELMONT	.000
MAD053452637	CLEAN HARBORS OF BRAINTREE, INC.	BRAINTREE	.000 13,743.511 .000
MAD980523203	CLEAN HARBORS OF NATICK, INC		.000
		STOUGHTON	.000
MAD062179890	ENVIRONMENTAL COMPLIANCE CORPORATION	STOUGHTON	74.620
MAR000008052	GALAXY CIRCUITS, INC. GENERAL CHEMICAL CORPORATION	WARD HILL	.000
MAD019371079	GENERAL CHEMICAL CORPORATION	FRAMINGHAM	657.335
MAD002084093	GENERAL ELECTRIC COMPANY	PITTSFIELD	.000
MAD047075734		LOWELL	.000
MAD001114214	HAMPDEN COLOR AND CHEMICAL CO.	SPRINGFIELD	.000
MAD000604447	LAIDLAW ENVIRONMENTAL SERVICES (NE)		.000
MAD980522577	LEWCOTT CORPORATION	MILLBURY	.000
MA2170022022	NAVAL AIR STATION - S. WEYMOUTH	SOUTH WEYMOUTH	.000
MAD019687292	POST MOTORS INC.	WATERTOWN	.000
MAD001410539	RAYTHEON COMPANY	SUDBURY	.000
MAD985266493	RAYTHEON COMPANY	MARLBOROUGH	.000
MAD060095569	SAFETY KLEEN CORP	SALISBURY	.000
MAD088978143	SAFETY KLEEN CORP	MARLBOROUGH	.000
MAD096287354	SAFETY KLEEN CORP	W BROOKFIELD	.000
MAD000846006	SAFETY-KLEEN CORP.	BRIDGEWATER	.000
MAD982755639	SAFETY-KLEEN CORP.	CANTON	.000
MAD001114818	SOLUTIA INC.	SPRINGFIELD	.000
MAD053483467	THE GILLETTE COMPANY	ANDOVER	25.165
MAD052924495	ZECCO, INC.	NORTHBORO	.000

NOTE: Please refer to the introduction for an explanation of this list.

The RCRA Management Quantities reported in this Volume were determined AFTER the wastewater quantities were removed from the total management quantities reported by the facility.

MICHIGAN

REPORTED RCRA TREATMENT, STORAGE OR DISPOSAL (TSD) FACILITIES

EPA ID	AGREVO USA COMPANY ALLEGAN METAL FINISHING COMPANY ALLIEDSIGNAL AEROSPACE GUIDANCE AMERICAN AXLE AND MANUFACTURING, INC. AMBRICAN CLEANER AMERICAN INTERNATIONAL AIRWAYS AMWAY CORPORATION ANCOTECH, INC. ARMORCLAD INCORPORATED ATLAS OIL TERMINAL BASF CORPORATION BIOLAB INC. CALAHAN CITY ENVIRONMENTAL, INC. CHEMICAL ANALYTICS, INCORPORATED CITY ENVIRONMENTAL INC. CITY ENVIRONMENTAL INC. CONSUMERS ENERGY COMPANY CONSUMERS ENERGY COMPANY CURTIS METAL FINISHING COMPANY CUSTOM HEAT TREAT, INC. CYANO CORPORATION OF MICHIGAN CYANOKEM, INC. CYTEC INDUSTRIES DELPHI ENERGY & ENGINE MGMT. SYSTEMS DETREX CORPORATION, ICS DIVISION DETROIT DIESEL CORPORATION DETROIT DIESEL CORPORATED DIAMOND CHROME PLATING INC. DOW CHEMICAL CO., BAY CITY TERMINAL DOW CORNING CORP. MIDLAND PLANT DRUG & LABORATORY DISPOSAL INC. DUO-TANG, INC. DURR INDUSTRIES, INC. DUPACOL INCORPORATED EDWARDS OIL SERVICE INCORPORATED EI DUPONT DE NEMOURS, MONTAGUE ELM PLATING EXTRUDED ALUMINUM CORPORATION FORD MOTOR COMPANY, MONROE PLANT FRIGIDAIRE HOME PRODUCTS GAGE PRODUCTS COMPANY - FERNDALE GM POWERTRAIN GMC TECHNICAL CENTER GMC, DELHI ENERGY & ENGINE	LOCATION CITY	RCRA TONS MANAGED
MID080358351	AGREVO USA COMPANY	NORTH MUSKEGON	.000
MID006016190	ALLEGAN METAL FINISHING COMPANY	ALLEGAN	.000
MID048222608	ALLIEDSIGNAL AEROSPACE GUIDANCE	BOYNE CITY	.000
MID086744802	AMERICAN AXLE AND MANUFACTURING, INC.	DETROIT	.000
MID981095573	AMERICAN CLEANER	CLARE	.000
MID061876090	AMERICAN INTERNATIONAL AIRWAYS	YPSILANTI	.000
MID985664770	AMERICAN INTERNATIONAL AIRWAYS	OSCODA	.000
MI0000263871	AMERICAN INTERNATIONAL AIRWAYS	YPSILANTI	.000
MID006026793	AMWAY CORPORATION	ADA	.000
MID053333001	ANCOTECH, INC.	DEARBORN HTS.	.000
MID044973642	ARMORCLAD INCORPORATED	FARMINGTON HILLS	.000
MID046075107	ATLAS OIL TERMINAL	TAYLOR	.000
MID981194269	BASF CORPORATION	LIVONIA	.000
MID081213027	BIOLAB INC.	ADRIAN	.000
MID006523385	CHEMICAL ANALYMICS INCORPORATED	ROSEVILLE	.000
MID985568UZI	CHEMICAL ANALYTICS, INCORPORATED	ROMOLUS	.000
MIDU540834/9	CITY ENVIRONMENTAL INC.	DELECTE	25 501 640
MID980991300	CONGINERS ENERGY COMDANY	CHADIFUOTY	23,301.040
MID041407440	CONGINERS ENERGI COMPANY	COVERT	050
MID098673486	CURTIS METAL FINISHING COMPANY	STERLING HEIGHTS	000
MTD985641448	CUSTOM HEAT TREAT INC	KINGSFORD	000
MTD985567114	CYANO CORPORATION OF MICHIGAN	DETROIT	176.017
MID098011992	CYANOKEM, INC.	DETROIT	49.327
MID005360680	CYTEC INDUSTRIES	KALAMAZOO	697.121
MID017079625	DELPHI ENERGY & ENGINE MGMT. SYSTEMS	WYOMING	.000
MID091605972	DETREX CORPORATION	DETROIT	.000
MID000809889	DETREX CORPORATION, ICS DIVISION	REDFORD	.000
MID005356803	DETROIT DIESEL CORPORATION	DETROIT	.000
MID087056685	DETROIT EDISON CO, FERMI 2 POWER PLANT	NEWPORT	.000
MID005344973	DIAMOND CHROME PLATING INC.	HOWELL	.000
MID005380258	DOW CHEMICAL CO., BAY CITY TERMINAL	BAY CITY	.000
MID000809632	DOW CORNING CORP. MIDLAND PLANT	MIDLAND	.000
MID092947928	DRUG & LABORATORY DISPOSAL INC.	PLAINWELL	.000
MID002971539	DUO-TANG, INC.	PAW PAW	61.038
MID055672315	DURR INDUSTRIES, INC.	PLYMOUTH	.000
MID0/4259565	DYNECOL INCORPORATED	DETROIT	48,185.669
MID088/54668	EL DUDONE DE NEMOURG MONERQUE	DETROIT	.000
MID000809640	EI DUPONI DE NEMOURS, MONIAGUE	MONIAGUE	000
MID004710730	EXTRIDED ALUMINUM CORPORATION	RELDING	000
MID002000700	FORD MOTOR COMPANY MONROE DIANT	MONBOE	000
MID003037003	FRIGIDAIRE HOME PRODUCTS	GREENVILLE	.000
MID005338801	GAGE PRODUCTS COMPANY - FERNDALE	FERNDALE	23.918.816
MID041793340	GM POWERTRAIN	SAGINAW	.000
MID050615996	GMC TECHNICAL CENTER	WARREN	.000
MID005356654	GMC, DELHI ENERGY & ENGINE	FLINT	.000
MID005356647	GMC, DELPHI ENERGY & ENGINE MA	FLINT	.000
MID980568620	GMC, DELPHI ENERGY & ENGINE MANAGEMENT	FLINT	.000
MID980568745	GMC, DELPHI ENERGY & ENGINE MANAGEMENT	FLINT	.000
MID270012669	GRAND RAPIDS DIE CASTING CORP.	GRAND RAPIDS	.000
MID980568547	GROW GROUP, INC. AUTOMOTIVE	DETROIT	.000
MIR000026484	GRUSZECKI JO ELAINE PROPERTY	BARRYTON	.000
MID095395216	HEMLOCK SEMICONDUCTOR CORPORATION	HEMLOCK	.000
MIR000006627	IMMUNO-US INC.	ROCHESTER	.000
MID005344544	J.D. PLATING COMPANY INCORPORATED	MADISON HEIGHTS	.000
MID985652643	JABIL CIRCUIT	AUBURN HILLS	.000

NOTE: Please refer to the introduction for an explanation of this list.

The RCRA Management Quantities reported in this Volume were determined AFTER the wastewater quantities were removed from the total management quantities reported by the facility.

MICHIGAN

REPORTED RCRA TREATMENT, STORAGE OR DISPOSAL (TSD) FACILITIES

RCRA EPA ID	GED .000
MID005511852 K.C. JONES PLATING COMPANY HAZEL PARK	.000
	.486
MID005511852 K.C. JONES PLATING COMPANY HAZEL PARK MID085205395 KAY AUTOMOTIVE GRAPHICS LAKE ORION 8 MID005270607 LARABOR GODDONION 35 001	
MID005379607 LAFARGE CORPORATION ALPENA 35,801	.210
MID003776096 LEON PLASTICS INCORPORATED MID053323366 LIBBEY OWENS FORD CO. MID080996086 LIBBEY-OWENS-FORD CLINTON MID005332371 MACREPOID INCORPORATED	.000
MID053323366 LIBBEY OWENS FORD CO. STERLING HEIGHTS	.000
MID980996086 LIBBEY-OWENS-FORD CLINTON MID005338371 MACDERMID INCORPORATED FERNDALE MID982604001 MARCH COATINGS, INC. BRIGHTON MID985579218 MECHANICS UNIFORM RENTAL CO. DETROIT MID985632504 METAL MERCHANTS WIXOM	.000
MID005338371 MACDERMID INCORPORATED FERNDALE	.000
MID982604001 MARCH COATINGS, INC. BRIGHTON	.000
MID9855/9218 MECHANICS UNIFORM RENTAL CO. DETROIT	.000
MID085632504 METAL MERCHANTS WIXOM MID000724831 MICHIGAN DISPOSAL WASTE TREATMENT PLANT BELLEVILLE 281,184	210
MID000724631 MICHIGAN DISPOSAL WASTE TREATMENT PLANT BELLEVILLE 261,164 MID060975844 MICHIGAN RECOVERY SYSTEMS INC. ROMULUS 17,230	926
MID000975844 MICHIGAN RECOVERT SISTEMS INC. ROMOLOS 17,230 MID053343976 MICHIGAN STATE UNIVERSITY EAST LANSING	000
MID0554686100 MICROPHOTO INC. DETROIT	000
MID034000100 MICROPHOTO INC. MID041812538 MID STATE PLATING COMPANY FLINT	.000
MIR000025726 MURPHY OIL USA, INC. FERRYSBURG TERMINAL FERRYSBURG	.000
MID005068507 NATIONAL COPPER PRODUCTS INC. DOWAGIAC	.000
MID005069257 NATIONAL STANDARD NILES CITY COMPL NILES	.000
MIT270010549 NATIONAL STANDARD NILES LAKE ST. NILES	.000
MIR000027854 NORMAN MANUFACTURING CO. FRASER	.000
MID006013643 PARKE-DAVIS, DIV. OF WARNER-LAMBERT CO. HOLLAND 177,770	.530
MID005460902 PAW PAW PLATING INCORPORATED PAW PAW	.000
MID981195696 PENINSULAR PLATING GRAND RAPIDS	.000
MIR000025197 PEREGRINE BATTLE CREEK OPER. BATTLE CREEK	.000
MID980615298 PETROCHEM PROCESSING GRP. OF NORTRU, INC DETROIT 98,885	.341
MID981192776 PLASTECH ENGINEERED PRODUCTS ST. CLAIR SHORES 7	.319
MID98557918 MECHANICS UNIFORM RENTAL CO. DETROIT	.045
MIDUSS96255/ POWDER COLE II MI. CLEMENS 24,495 MIDUSS96255/ POWDER COLE II MIDUSS96255/ POWDER COMPANY MELVINDALE	000
MID047179437 REILLY PLATING COMPANY MID057700023 ROMEO R.I.M. INCORPORATED ROMEO 30 MID024460990 ROOD INDUSTRIES INCORPORATED STURGIS MID981000607 SAFETY KLEEN SAGINAW MID981000615 SAFETY KLEEN GRAND RAPIDS MID000722686 SAFETY KLEEN CORP PONTIAC MID000722694 SAFETY KLEEN CORP ROMULUS MID981000359 SAFETY KLEEN CORP MASON MID985663251 SAFETY KLEEN CORP MID000734591 SAMUEL WHITTAR INCORPORATED	020
MIDD3/4460990 ROOD INDISTRIES INCORPORATED STURGIS	000
MID981000607 SAFETY KLEEN SAGINAW	.000
MID981000615 SAFETY KLEEN GRAND RAPIDS	.000
MID000722686 SAFETY KLEEN CORP PONTIAC	.000
MID000722694 SAFETY KLEEN CORP ROMULUS	.000
MID981000359 SAFETY KLEEN CORP MASON	.000
MID985663251 SAFETY KLEEN CORP ROMULUS	.000
MID000724591 SAMUEL WHITTAR INCORPORATED DETROIT MID980825855 SCHOOL DISTRICT CITY OF FLINT FLINT	.000
MID980825855 SCHOOL DISTRICT CITY OF FLINT FLINT	.000
MID006022131 SEAVER INDUSTRIAL FINISHING CO. GRAND HAVEN	.000
MID060978038 SHERWIN WILLIAMS CO TROY	.000
MID057393159 SODUS HARD CHROME, INC. SODUS	.000
MID980684088 SOLVENT DISTILLERS GROUP OF NORTRU, INC. DETROIT 15,335	.676
MID005342134 STREBOR, INC. KALAMAZOO	.000
MID092950195 SUN CHEMICAL/GEN. PRINTING INK DIV. PORTAGE	.000
MID981200835 SYSTECH ENV. CORPLAFARGE CORPORATION ALPENA 33,944 MID039994561 TANK MANAGEMENT, INC. LIVONIA	
MID039994561 TANK MANAGEMENT, INC. LIVONIA MI0001012236 TECH NICKEL INC BENTON HARBOR	.000
MID000724724 THE DOW CHEMICAL COMPANY MIDLAND 43,619	
MID980617435 THE DOW CHEMICAL COMPANY - SALZBURG LAND MIDLAND 11,704	
MID000820381 THE UPJOHN COMPANY KALAMAZOO 6,586	
MIR000001834 U OF M BECK ROAD FACILITY ANN ARBOR	.000
	.000
MIR000000620 VOLCOR FINISHING INC IONIA	.000
MID048090633 WAYNE DISPOSAL, INC. BELLEVILLE 173,513	.143
MID980614267 3M DETROIT, ABRASIVE SYSTEMS DIV. DETROIT	.000

NOTE: Please refer to the introduction for an explanation of this list.

The RCRA Management Quantities reported in this Volume were determined AFTER the wastewater quantities were removed from the total management quantities reported by the facility.

MINNESOTA

REPORTED RCRA TREATMENT, STORAGE OR DISPOSAL (TSD) FACILITIES

EPA ID	TSD FACILITY NAME	LOCATION CITY	RCRA TONS MANAGED
MND000819268	ALLIANT TECHSYSTEMS INC	ARDEN HILLS	.000
MND081138604	ALLIANT TECHSYSTEMS PROVING GROUNDS	ELK RIVER	.000
MND000686709	ASHLAND CHEMICAL COMPANY	SHAKOPEE	.000
MND985668342	DEZURIK AND SARTELL CITY LAGOON #3	SARTELL	.000
MND006156590	FEDERAL-HOFFMAN INC	ANOKA	9.345
MND006148092	GOPHER RESOURCE CORP	EAGAN	112,513.000
MND000819284	HONEYWELL, INC. HOME&BUILDING CONTROLS	GOLDEN VALLEY	.000
MND006161756	IBM CORPORATION	ROCHESTER	.000
MND000686071	KOCH REFINING COMPANY- PINE BEND	ROSEMOUNT	.000
MND981190242	LAIDLAW ENVIRONMENTAL SERVICES INC	LAKEVILLE	.000
MND083467688	MAYO FOUNDATION	ROCHESTER	53.471
MND006478093	MINCO PRODUCTS INC	FRIDLEY	.000
MND000773341	MINNESOTA AIR NATIONAL GUARD	DULUTH	.000
MND000824052	MINNESOTA POWER TSD FACILITY	DULUTH	.000
MND000826206	NSP CHESTNUT SERVICE CENTER	MINNEAPOLIS	65.714
MN0000903468	RECYCLIGHTS, INC.	BLOOMINGTON	503.388
MND981097884	SAFETY-KLEEN CORP	EAGAN	.000
MND981953045	SAFETY-KLEEN CORP	BLAINE	.000
MND981098478	U. S. FILTER RECOVERY SERVICES INC.	ROSEVILLE	6,522.553
MN3170022914	UNITED DEFENSE LP/US NAVY	FRIDLEY	7.000
MN0000981415	UNIV. OF MINNESOTA - IWMF	MINNEAPOLIS	.000
MND980615736	VAN WATERS AND ROGERS	ST PAUL	.000
MND006213664	WORUM CHEMICAL	ST PAUL	.000
MND006172969	3M COTTAGE GROVE	COTTAGE GROVE	21,617.071

NOTE: Please refer to the introduction for an explanation of this list.

The RCRA Management Quantities reported in this Volume were determined AFTER the wastewater quantities were removed from the total management quantities reported by the facility.

MISSISSIPPI

REPORTED RCRA TREATMENT, STORAGE OR DISPOSAL (TSD) FACILITIES

			RCRA TONS
EPA ID	TSD FACILITY NAME	LOCATION CITY	MANAGED
MSD982770513	CHANDLER MOTOR COMPANY	OXFORD	.000
MSD054179403	CHEVRON PRODUCTS CO-PASCAGOULA REFINERY	PASCAGOULA	7,059.728
MSD065462517	DELPHI PACKARD ELECTRIC SYSTEMS	CLINTON	.000
MSD084668367	DELPHI PACKARD ELECTRIC SYSTEMS	BROOKHAVEN	.000
MSD096046792	E.I. DUPONT DE NEMOURS & CO. DELISLE PLA	PASS CHRISTIAN	1,180,595.000
MSD033417031	FIRST CHEMICAL CORP.	PASCAGOULA	6,434.904
MSD000742668	GE PLASTICS	PEARLINGTON	.000
MSD077655876	HOLNAM, INC.	ARTESIA	34,326.507
MSD096076781	IPC CORINTH DIV. INC.	CORINTH	31.631
MSD008186587	MORTON INTERNATIONAL, INC	MOSS POINT	492,269.890
MSD048320030	MUELLER COPPER TUBE CO.	FULTON	.000
MSD982165367	PLUMLEY COMPANIES	CRENSHAW	.000
MSD000776765	SAFETY-KLEEN CORP.	JACKSON	.000
MSD981030984	SAFETY-KLEEN CORP.	SOUTHAVEN	.000
MSD982084667	U. S. ELECTRICAL MOTORS	PHILADELPHIA	.000
MS6210809871	WATERWAYS EXPERIMENT STATION	VICKSBURG	.000

NOTE: Please refer to the introduction for an explanation of this list.

The RCRA Management Quantities reported in this Volume were determined AFTER the wastewater quantities were removed from the total management quantities reported by the facility.

MISSOURI

REPORTED RCRA TREATMENT, STORAGE OR DISPOSAL (TSD) FACILITIES

			RCRA TONS MANAGED000 .000 .591 .000 48.100 .000 .000 .000 3,942.611 2.520 .000 .000 .000 .000 .000 .000 .00
EPA ID	TSD FACILITY NAME	LOCATION CITY	MANAGED
MOD981508401	AERO METAL FINISHING INC AFFHOLDER INC AGCO MFG GROUP AMERENUE CALLAWAY PLANT AMERICAN CYANAMID CO ARTS GUN & SPORT SHOP ASHLAND CHEMICAL INC BAYER CORP	FENTON	.000
MOP000013706	AFFHOLDER INC	ST LOUIS	.000
MOD029796331	AGCO MFG GROUP	INDEPENDENCE	.591
MOD000687392	AMERENUE CALLAWAY PLANT	FULTON	.000
MOD050226075	AMERICAN CYANAMID CO	PALMYRA	48.100
MOP000013193	ARTS GUN & SPORT SHOP	HILLSBORO	.000
MOD031005341	ASHLAND CHEMICAL INC	ST LOUIS	.000
MOD056389828	BAYER CORP	KANSAS CITY	3,942.611
MOD985799303	BAZAN PT CO	ST LOUIS	2.520
MOD056676083	BLUE VALLEY STATION INDEPEN POWER &LIGHT	INDEPENDENCE	.000
MOD981128648	BREWER SCIENCE INC	ROLLA	.000
MOD066909128	CAMYER INDUSTRIES	MARSHFIELD	.000
	CHEMISCO INC	ST LOUIS	.000
MOR000012724	COMBUSTION ENGINEERING INC CONOCO INC BELLE PRODUCTS TERMINAL	HEMATITE	10.395
MOD000686873		BELLE	.000
MOD985771567	CONOCO INC RIVERSIDE PRODUCTS TERMINAL	RIVERSIDE	.000
MOD000690016	CONOCO MT VERNON PRODUCTS TERMINAL CONTINENTAL CEMENT CO	MT VERNON	.000
		HANNIBAL	75,947.929
MOD065745739	DE TRAY PLATING WORKS INC DEPT OF ARMY (LCAAP)	INDEPENDENCE INDEPENDENCE	.000
	DEPT OF ARMY (LCAAP)	INDEPENDENCE	71.670
MOD059200089	DOE RUN CO - BUICK SMELTER	BOSS	1,333.876
MOD029719200	DYNO NOBEL INC	CARTHAGE	1,695.277
	E R D - MO INC	SCOTT CITY	1,127.183
	EAGLE PICHER INDUSTRIES TECHNOLOGIES LLC	JOPLIN	.000
MOD980962849	ESSEX WASTE MANAGEMENT SVCS EXIDE CORP SCHUYLKILL METALS DIV G W COMPOSITES INC	KINGSVILLE	.000
MOD030/12822	EXIDE CORP SCHOYLKILL METALS DIV	FOREST CITY	12,746.307
		O FALLON	24.382
	GENERAL MOTORS-LEEDS PLANT	KANSAS CITY KANSAS CITY	24.382 .000 635.437 .000 2,878.777 79,171.312
MOD067944702	HAZ-MAT RESPONSE DISPOSAL INC HCI CHEMTECH DISTRIBUTION	SPRINGFIELD	035.437
		VANCAC CITY	2 979 777
MOD029729688	HOLNAM INC/SAFETY KLEEN INC	KANSAS CITY CLARKSVILLE	2,070.777 79 171 312
MOD023723000	I C I EXPLOSIVES USA INC ICI EXPLOSIVES ENVIRONMENTAL	TODITN	75,171.512
MOD985798164	TOT EXPLOSIVES ENVIRONMENTAL	JOPLIN	1 060 342
MOD006301501	JEFFERSON PRODUCTS CO	WASHINGTON	.000
MOD00171040E	L H B INDUSTRIES	BERKELEY	30.413
MOD981123854	LIBBY INTERNATIONAL INC	KANSAS CITY	.584
MOD981127319	LONE STAR INDUSTRIES INC	CAPE GIRARDEAU	39,869.712
MOD057758922	LIBBY INTERNATIONAL INC LONE STAR INDUSTRIES INC LOXCREEN CO INC THE M & W PACKAGING US INC MALLINCKRODT CHEMICAL INC MARQUETTE TOOL & DIE CO	CLARKSVILLE JOPLIN JOPLIN WASHINGTON BERKELEY KANSAS CITY CAPE GIRARDEAU HAYTI TACKSON	6.526
MOD985793058	M & W PACKAGING US INC	JACKSON	72.754
MOD096726484	MALLINCKRODT CHEMICAL INC	ST LOUIS	.000
MOD006269195	MARQUETTE TOOL & DIE CO	ST LOUIS	52.951
MOD000818963	MCDONNELL DOUGLAS CORP TRACT I	HAZELWOOD	.000
MOD006278790	MID STATES PAINT & CHEMICAL CO	ST LOUIS	17.704
MOD050225713	MID-WEST AUTOMOTIVE REBUILDER	TRUESDALE	.000
MOP000011726	MILL SPRING MINI MART LLC	STEELVILLE	.000
MOD062439351	MODINE MFG CO	CAMDENTON	.000
MOD985794619	NORTHWEST MISSOURI STATE UNIVERSITY	MARYVILLE	.000
MOP000014407	NOVARTIS ANIMAL HEALTH INC	AFFTON	.000
MOD085908259	P M RESOURCES INC	BRIDGETON	.000
	PACKAGING CONCEPTS INC	ST LOUIS	23.960
MOD000474361	PRAXAIR SURFACE TECHNOLOGIES	NORTH KANSAS CITY	.000
	PRINTPACK INC	HAZELWOOD	487.510
MOD006326904	RESOURCE RECOVERY CENTER - UMC	COLUMBIA	.000
MOD084093368	RHODIA INC	SEDALIA	.000
	RHONE-POULENC AGRICULTURAL CO	ST LOUIS	.000
MOD050232560	RIVER CEMENT CO	FESTUS	13,696.118

NOTE: Please refer to the introduction for an explanation of this list.

The RCRA Management Quantities reported in this Volume were determined AFTER the wastewater quantities were removed from the total management quantities reported by the facility.

MISSOURI

REPORTED RCRA TREATMENT, STORAGE OR DISPOSAL (TSD) FACILITIES

			RCRA TONS
EPA ID	TSD FACILITY NAME	LOCATION CITY	MANAGED
MOD071987416	SABRELINER CORP	PERRYVILLE	.000
MOD000669069		SPRINGFIELD	.000
MOD095486312	SAFETY KLEEN CORP	ST CHARLES	.000
MOD980971626	SAFETY KLEEN CORP	COLUMBIA	.000
MOD980973564	SAFETY KLEEN CORP	INDEPENDENCE	.000
MOD000669051	SAFETY KLEEN CORP 503001		.000
MOD980962773	SIGMA CHEMICAL CO SOLVENT RECOVERY CORP	ST LOUIS	.000
MOD000610766		KANSAS CITY	.000
MOR000003343	SPECTRUM PHOTO & IMAGING	BRANSON	.000
MOD006288849	ST LOUIS POST DISPATCH	ST LOUIS	.000
MOT300010709	ST LOUIS POST DISPATCH	MARYLAND HEIGHTS	.000
MOD006266266	STOUT INDUSTRIES INC	JENNINGS	.000
MOD980633325	SULLIVAN PRECISION METAL FINISHING		.000
MOD095038329	SYNTEX AGRIBUSINESS INC	SPRINGFIELD	.000
MOD043935048	TRANS WORLD AIRLINES INC	KANSAS CITY	142.528
MOD985799725	TRINITY CARUTHERSVILLE	CARUTHERSVILLE	14.366
MOD073133647	U M K C HAZARDOUS WASTE MGMT FACILITY	KANSAS CITY	.000
MO9890010524	U S DEPT OF ENERGY - KANSAS CITY PLANT	KANSAS CITY	.000
MOD000677773	UNIVERSITY OF MISSOURI - ROLLA	ROLLA	.000
MOD071999783	UNIVERSITY OF MISSOURI - ST LOUIS	ST LOUIS	.000
MO3213720979	US ARMY ENGINEER CENTER & FLW	FORT LEONARD WOOD	19.641
MOD007155781	VICKERS INC	JOPLIN	.000
MOD079778890	VON WEISE GEAR CO	STA CLAIR	.000
MO6210022830	WELDON SPRINGS CHEMICAL PLANT SITE	ST CHARLES	.000
MO0000262709	WESTERN MISSOURI CORRECTIONAL CENTER	CAMERON	.000
MOD057894321	3M CO	NEVADA	3,047.360

NOTE: Please refer to the introduction for an explanation of this list.

The RCRA Management Quantities reported in this Volume were determined AFTER the wastewater quantities were removed from the total management quantities reported by the facility.

MONTANA

REPORTED RCRA TREATMENT, STORAGE OR DISPOSAL (TSD) FACILITIES

			RCRA TONS
EPA ID	TSD FACILITY NAME	LOCATION CITY	MANAGED
MTR000001115	BOZEMAN SOLVENT SITE	BOZEMAN	.000
MTR000003806	CAIRD ENGINEERING	HELENA	.000
MTR000003798	DAWSON COUNTY HIGH SCHOOL	GLENDIVE	.000
MTD010380574	EXXON BILLINGS REFINERY	BILLINGS	522.933
MTD986069508	GRANITE TIMBER INC	PHILIPSBURG	.000
MT8571924556	MALMSTROM AIR FORCE BASE MAFB	MALMSTROM AFB	.000
MTD065560393	MONTANA RADIATOR WORKS	BILLINGS	464.000
MTD065569048	MSU BOZEMAN	BOZEMAN	.000

NOTE: Please refer to the introduction for an explanation of this list.

The RCRA Management Quantities reported in this Volume were determined AFTER the wastewater quantities were removed from the total management quantities reported by the facility.

NEBRASKA

REPORTED RCRA TREATMENT, STORAGE OR DISPOSAL (TSD) FACILITIES

			RCRA TONS
EPA ID	TSD FACILITY NAME	LOCATION CITY	MANAGED
NED000610550	AMERICAN MICROTRACE CORP	FAIRBURY	315.898
NED007263197	BECTON DICKINSON	COLUMBUS	14.508
NED981723513	CLEAN HARBORS ENVIRONMENTAL SVC INC	KIMBALL	40,866.248
NED986387520	HUNT CLEANERS INC	COZAD	.000
NED109108183	MARSH BELLOFRAM INC	HASTINGS	.000
NE8571924648	OFFUTT AIR FORCE BASE	OFFUTT AFB	.000
NED053316535	SAFETY KLEEN CORP	GRAND ISLAND	.000
NED981495724	SAFETY KLEEN CORP	OMAHA	.000
NED000687178	SAFETY KLEEN CORP - GERING	GERING	.000
NED043534635	TECHNICAL PRODUCTS GROUP INC MAIN PLANT	LINCOLN	33.947
NED007286198	VICKERS INC	OMAHA	.000

NOTE: Please refer to the introduction for an explanation of this list.

The RCRA Management Quantities reported in this Volume were determined AFTER the wastewater quantities were removed from the total management quantities reported by the facility.

NEVADA

REPORTED RCRA TREATMENT, STORAGE OR DISPOSAL (TSD) FACILITIES

EPA ID	TSD FACILITY NAME	LOCATION CITY	RCRA TONS MANAGED
NV3890090001	BECHTEL NV FOR USDOE NTS	MERCURY	.000
NV1210090006	HAWTHORNE ARMY DEPOT	HAWTHORNE	.000
NVD986766137	LAIDLAW ENV SVCS OF CA INC.	SPARKS	.000
NVT330010208	SAFETY-KLEEN CORP	N LAS VEGAS	.000
NVT330010000	US ECOLOGY INC, BEATTY, NV	BEATTY	29,248.850
NVD980895338	21ST CENTURY EMI	FERNLEY	63.734

NOTE: Please refer to the introduction for an explanation of this list.

The RCRA Management Quantities reported in this Volume were determined AFTER the wastewater quantities were removed from the total management quantities reported by the facility.

NEW HAMPSHIRE

REPORTED RCRA TREATMENT, STORAGE OR DISPOSAL (TSD) FACILITIES

			RCRA TONS
EPA ID	TSD FACILITY NAME	LOCATION CITY	MANAGED
NHD048724173	HAMPSHIRE CHEMICAL CORPORATION	NASHUA	.000

NOTE: Please refer to the introduction for an explanation of this list.

The RCRA Management Quantities reported in this Volume were determined AFTER the wastewater quantities were removed from the total management quantities reported by the facility.

NEW JERSEY

REPORTED RCRA TREATMENT, STORAGE OR DISPOSAL (TSD) FACILITIES

			RCRA TONS
EPA ID	TSD FACILITY NAME	LOCATION CITY	MANAGED
N.TP.O.O.O.O.O.O.O.O.	AGFA DIV OF BAYER CORP	LOCATION CITY SOMERVILLE PAULSBORO CLIFTON MORRISTOWN CLIFTON DELAIR BRIDGEWATER WEST WINDSOR VERNON SUSSEX HAMBURG SOMERVILLE SOMERVILLE SOMERVILLE MURRAY HILL FLANDER WALDWICK SOUTH HACKENSACK NEWARK N BERGEN PATERSON CAMDEN CAMDEN CAMDEN CAMDEN HACKENSACK NEWARK NEWARK GARFIELD LINCOLN PARK NORTH BERGEN CAMDEN RIVERTON HILLSIDE DEEPWATER EAST NEWARK LINDEN	.000
	AIR PRODUCTS AND CHEMICALS INC	PAIILSBORO	.000
	ALFRED HELLER HEAT TREATING CO	CLIFTON	.000
NJD048794986	ALLIED SIGNAL INC	MORRISTOWN	.000
NJD002458297	ALPHA PROCESSING COMPANY INC	CLIFTON	.000
NJD002338267	ALUMINUM SHAPES LLC	DELAIR	.000
NJD002173276	AMERICAN CYANAMID CO	BRIDGEWATER	.000
NJD002349009	AMERICAN CYANAMID COMPANY	WEST WINDSOR	.000
NJD981078389	AMES RUBBER CORP PLANT #4	VERNON	.000
	AMES RUBBER CORP PLANT 3	SUSSEX	26.431
	AMES RUBBER CORP PLT#1	HAMBURG	.000
	AZ DIV OF HOECHST CELANESE	SOMERVILLE	.000
	AZ DIVISION CLARIANT CORP	SOMERVILLE	.000
NJR000020230 NJD006980924	AZ DW CLARIANT CORPORATION BELL LABORATORIES	SOMERVILLE MIIDDAV HIII.	.000
NJD082970997	BEN JAMIN MOORE & CO	FI.ANDER	.000
	BIOCRAFT LABORTORIES INC	MAIDMICK	.000
NJD982541138	C&D AUTO BODY	SOUTH HACKENSACK	.000
	CDI DISPERSIONS	NEWARK	.000
	CHAMPION INK CO	N BERGEN	.000
NJD981559735	CIANNI BODY & FENDER	PATERSON	.000
NJD054747720	COLONIAL PROCESSING INC	CAMDEN	.000
NJD002355121	CONCORD CHEM CO INC	CAMDEN	.000
NJD050273531	COURTHOUSE AUTO BODY	HACKENSACK	.000
NJD000694190	CROMPTON & KNOWLES COLORS IN	NEWARK	.000
	CROWN AUTO BODY	GARFIELD	.000
NJR000020891	CRYSTAL WORLD	LINCOLN PARK	.000
NJD981564545	D'ICARI	NORTH BERGEN	.000
NJD002496503	CRYSTAL WORLD D'ICARI DECORATED PAPER CO DEL VAL INK & COLOR INC E.C.D. INC	CAMDEN	.000
NJD002326775	DEL VAL INK & COLOR INC	RIVERTON	.000
NJD053514428 NJD002385730	EI DUPONT-CHAMBERS WORKS	DEEDMYLED HITT2IDE	.000 42,270.427
	ENGELHARD CORPORATION	EAST NEWARK	26.012
	EXXON CHEMICAL AMERICAS LTC	LINDEN	.000
NJD000692111	EXXON RESEARCH & ENGINEERING CO-CLINTON	ANNANDALE	.000
NJD061074571	EXXON RESEARCH AND ENGINEERING CO	FLORHAM PARK	.000
NJD000586164	FMC CORPORATION	PLAINSBORO	.000
NJR000021378	FORMULOGICS INC	TRENTON	.000
NJD055933030	GATEWAY TERMINAL SERV CORP	CARTERET	.000
	GENERAL MAGNAPLATE CORP	LINDEN	.000
	GIVAUDAN ROURE CORPORATION	CLIFTON	.000
	H. REISMAN CORPORATION	ORANGE	.000
	HAARMANN & REIMER	TETERBORO	.000
	HACKENSACK AUTO BODY	HACKENSACK	.000
	HATCO CORPORATION	FORDS	.000
	HERCULES INC HERCULES INCORPORATED	PARLIN GIBBSTOWN	95.000 .000
	HOFFMANN-LA ROCHE INC	NUTLEY	.000
	HUNTSMAN CORPORATION WOODBURY PLANT	WEST DEPTFORD	.000
NJD986627081	INDUSTRIAL HARD CHROMIUM CO INC	NEWARK	.000
NJD002395382		PHILLIPSBURG	.000
	INTERNATIONAL FLAVORS & FRAGRANCES	HAZLET	.000
	INTERNATIONAL FLAVORS AND FRAGRANCES	UNION BEACH	.000
NJD049874415	KENDALL/BETHAM	MIDDLESEX	36.401
NJD981564099	LAB CORPORATION OF AMERICA	RARITAN	.000
NJD001213487		PHILLIPSBURG	.000
NJD002454544	MARISOL INC	MIDDLESEX	43,356.894

NOTE: Please refer to the introduction for an explanation of this list.

The RCRA Management Quantities reported in this Volume were determined AFTER the wastewater quantities were removed from the total management quantities reported by the facility.

NEW JERSEY

REPORTED RCRA TREATMENT, STORAGE OR DISPOSAL (TSD) FACILITIES

			RCRA TONS
EPA ID	TSD FACILITY NAME	LOCATION CITY	MANAGED
	MINALEX CORPORATION	WHITEHOUSE STATION	.000
NJD001316173	NOVARTIS PHARMACEUTICALS	SUMMIT	1.503
NJD087621876	PAINTMASTER	TOMS RIVER	.000
NJD011417516	PLASTI-CLAD METAL PRODUCTS INC	WALL	.000
NJD011735776	POINT AUTO REPAIR INC	SOMMONS	.000
NJD042321042	ROCHE VITAMINS INC	BELVIDERE	.000
NJD982536500	RPM AUTO BODY	WESTWOOD	.000
NJD000582387	RUTGERS UNIVERSITY	PISCATAWAY	.000
NJD000768077	SAFETY KLEEN CORP	BOUND BROOK	.000
NJD000768093		NEWARK	.000
NJD000768101	SAFETY KLEEN CORP	SOUTHAMPTON	.000
NJD982270506	SAFETY KLEEN CORP	SOUTH PLAINFIELD	.000
NJD986604510	SAFETY KLEEN CORP	BURLINGTON	.000
NJD002138543	SERVOMETER CORPORATION	CEDAR GROVE	.000
NJD079324315	SETON HALL UNIVERSITY	SOUTH ORANGE	.000
NJD011847167	SEVELL AUTO BODY	WESTFIELD	.000
NJD002365930	SHIELDALLOY METALLURGICAL CORP	NEWFIELD	.000
NJD070572425	SIFFORD PONTIAC	BOGOTA	.000
NJD986584779	SIMON & SCHUSTER	ENGLEWOOD CLIFFS	.000
NJD001700707	SOLUTIA INC	BRIDGEPORT	.000
NJD041762840	STEPAN COMPANY	FIELDSBORO	.000
NJD002192144	ULLRICH COPPER LP	KENILWORTH	.000
NJD986601078	UNICORP	ORANGE	.000
NJD001495753	UNILEVER RESEARCH U.S.	EDGEWATER	.000
NJ4213720275	US ARMY TRAINING CENTER-FORT DIX	FORT DIX	.000
NJD041559105	US CAN TRENTON LITHO	TRENTON	.000
NJD020775821	W.J. KREAN & SON	TOMS RIVER	.000
NJD001787944	ZENECA INC	BAYONNE	282.200

NOTE: Please refer to the introduction for an explanation of this list.

The RCRA Management Quantities reported in this Volume were determined AFTER the wastewater quantities were removed from the total management quantities reported by the facility.

NEW MEXICO

REPORTED RCRA TREATMENT, STORAGE OR DISPOSAL (TSD) FACILITIES

			RCRA TONS
EPA ID	TSD FACILITY NAME	LOCATION CITY	MANAGED
NM7572124454	CANNON AIR FORCE BASE NEW MEXICO	CANNON AFB	.000
NMD986676955	COMPRESSOR STATION NO. 9, ROSWELL	ROSWELL, NEW MEXICO	.000
NM6213820974	FORT WINGATE ARMY DEPOT	GALLUP	.197
NMD089416416	GIANT REFINING COMPANY - BLOOMFIELD	BLOOMFIELD	189,489.590
NMD000333211	GIANT REFINING COMPANY CINIZA REFINERY	JAMESTOWN	.000
NM6572124422	HOLLOMAN AFB	HOLLOMAN AFB	.000
NM9570024423	KIRTLAND AIR FORCE BASE, KIRTLAND AFB NM	KIRTLAND AFB NM	.000
NM8800019434	NASA JSC WHITE SANDS TEST FACILITY	LAS CRUCES	.000
NMD000804294	SAFETY-KLEEN CORP - ALBUQUERQUE, NM	ALBUQUERQUE	.000
NMD980698849	SAFETY-KLEEN CORP - FARMINGTON, NM	FARMINGTON	.000
NM5890110518	SANDIA NATIONAL LABORATORIES - NM	ALBUQUERQUE	.000
NM0890010515	U.S. DOE LOS ALAMOS NATIONAL LABORATORY	LOS ALAMOS	18.728
NMR000001271	UNION PACIFIC RAILROAD SANTA ROSA YARD	SANTA ROSA	.000
NMR000001289	UNION PACIFIC RAILROAD TUCUMCARI YARD	TUCUMCARI YARD	.000
NM4213720101	USAADACENFB	MCGREGOR RANGE CAMP	.000

NOTE: Please refer to the introduction for an explanation of this list.

The RCRA Management Quantities reported in this Volume were determined AFTER the wastewater quantities were removed from the total management quantities reported by the facility.

NEW YORK

REPORTED RCRA TREATMENT, STORAGE OR DISPOSAL (TSD) FACILITIES

EPA ID	TSD FACILITY NAME AKZO NOBEL CHEMICALS INC AMP CIRCUITS ASHLAND CHEMICAL AYERST LABORATORIES, INC. BROOKHAVEN NATIONAL LABORATORY CECOS INTERNATIONAL, INC. CENTRAL HUDSON GAS & ELECTRIC CORP. CHEMICAL MANAGEMENT INC CHEMICAL MANAGEMENT INC	LOCATION CITY BURT AQUEBOGUE BINGHAMTON ROUSES POINT UPTON NIAGARA FALLS HIGHLAND FARMINGDALE BAY SHORE ASTORIA LONG ISLAND CITY GLENMONT HORSEHEADS MODEL CITY COXSACKIE	RCRA TONS MANAGED
 NVD043815158	AKZO NORFI, CHEMICALS INC	RIIRT	
NYD002044196	AMP CIRCUITS	AOUEBOGUE	. 000
NYD049253719	ASHLAND CHEMICAL	BINGHAMTON	. 000
NYD002081396	AYERST LABORATORIES, INC.	ROUSES POINT	.000
NY7890008975	BROOKHAVEN NATIONAL LABORATORY	UPTON	.027
NYD080336241	CECOS INTERNATIONAL, INC.	NIAGARA FALLS	.000
NYD000705905	CENTRAL HUDSON GAS & ELECTRIC CORP.	HIGHLAND	.000
NYD000691949	CHEMICAL MANAGEMENT INC	FARMINGDALE	.000
NYD082785429	CHEMICAL MANAGEMENT INC CHEMICAL POLLUTION CONTROL INC. CHEMICAL WASTE DISPOSAL CORP CIPICO CONSTRUCTION INC CITGO PETROLEUM CORP CUTLER HAMMER CWM CHEMICAL SERVICES, L.L.C. DYNABIL INDUSTRIES INC DYNO NOBEL INC. EASTMAN KODAK COMPANY EG & G ROTRON EG & G ROTRON ELF ATOCHEM NORTH AMERICA INC	BAY SHORE	.000
NYD077444263	CHEMICAL WASTE DISPOSAL CORP	ASTORIA	.000
NYR000041608	CIPICO CONSTRUCTION INC	LONG ISLAND CITY	.000
NYD183487867	CITGO PETROLEUM CORP	GLENMONT	.000
NYD000128496	CUTLER HAMMER	HORSEHEADS	.000
NYD049836679	CWM CHEMICAL SERVICES, L.L.C.	MODEL CITY	169,947.158
NYD091897355	DYNABIL INDUSTRIES INC	COXSACKIE	.000 .000 32,259.134
NYD000799122	DYNO NOBEL INC.	PORT EWEN	.000
NYD980592497	EASTMAN KODAK COMPANY	ROCHESTER	32,259.134
NYD000693036	EG & G ROTRON	SHOKAN	.000
NYD001223692	EG & G ROTRON	WOODSTOCK	.000
NYD002218436	ELF ATOCHEM NORTH AMERICA INC	PIFFARD	.3/5
NYD002204535	FORE DRIM	ELMIKA	.000
N10214020281	EG & G ROTRON ELF ATOCHEM NORTH AMERICA INC FORMER TRINITY FOUNDRY FORT DRUM GENERAL ELECTRIC CO GENERAL ELECTRIC CO GENERAL ELECTRIC CO GENERAL ELECTRIC CO	FORI DRUM	.000
NYD067520040	CENERAL ELECTRIC CO	WAIERFORD	35,611.500
NVD007335540	GENERAL ELECTRIC CO	ET EDWADD	000
NYD071094197	GENERAL ELECTRIC CO-CORPORATE R&D	NISKAVIINA	000
NYD066832023	GENERAL ELECTRIC CO-CORPORATE R&D GENERAL ELECTRIC CO-PLASTICS	SELKIRK	6 211 900
	IBM CORPORATION	PORT EWEN ROCHESTER SHOKAN WOODSTOCK PIFFARD ELMIRA FORT DRUM WATERFORD TONAWANDA FT EDWARD NISKAYUNA SELKIRK HOPEWELL JUNCTION YORKTOWN HEIGHTS ENDICOTT POUGHKEEPSIE CLARENCE PEARL RIVER ALBANY MIDDLETOWN ROCHESTER CALVERTON HARRIMAN LYCOMING BUCHANAN COHOES WAMPSVILLE BETHPAGE	.000
	IBM CORPORATION	YORKTOWN HEIGHTS	.000
NYD002233039	INTERNATIONAL BUSINESS MACHINES	ENDICOTT	.000
	INTERNATIONAL BUSINESS MACHINES	POUGHKEEPSIE	.000
NYD000632372	INTERNATIONAL BUSINESS MACHINES LAIDLAW ENVIRONMENTAL SERVICES INC	CLARENCE	38.914
NYD054065909	LEDERLE LABS AMERICAN CYANAMID CO MERCURY REFINING COMPANY, INC. MIDDLETOWN PSYCHIATRIC CENTER	PEARL RIVER	1,551.100
NYD048148175	MERCURY REFINING COMPANY, INC.	ALBANY	416.303
NYD075440479	MIDDLETOWN PSYCHIATRIC CENTER	MIDDLETOWN	.000
NYD982189102	MOLDED INTERCONNECT DEVICE LLC	ROCHESTER	.000
NYD003995198	NAVAL WEAPONS INDUSTRIAL RESERVE PLANT	CALVERTON	.000
NYD002014595	NEPERA INC	HARRIMAN	2,742.400
NYD000765073	NEW YORK POWER AUTHORITY	LYCOMING	.000
NYD085503746	NEW YORK POWER AUTHORITY NEW YORK POWER AUTHORITY - NORLITE CORPORATION	BUCHANAN	.000
NYD080469935	NORLITE CORPORATION	COHOES	22,104.200
NYD057770109	NORTHEAST ENVIRONMENTAL SERVICES INC	WAMPSVILLE	742.504
NYD002047967	NORTHROP GRUMMAN CORPORATION OCCIDENTAL CHEMICAL CORP	BETHPAGE	
	OCCIDENTAL CHEMICAL CORP	NIAGARA FALLS	3,099.230
NYD002103216	OCCIDENTAL CHEMICAL CORP	NIAGARA FALLS	.000
NYD057722258 NYD049178296		WEST BABYLON	12.974
		BROOKLYN	.000 2.275
NYD002240638	REMINGTON ARMS CO. INC. REVERE SMELTING & REFINING CORPORATION	ILION MIDDLETOWN	134,209.611
NYD000692376		ONTARIO	.000
NYD000818781		ROCHESTER	.000
NYD000318781	SAFETY KLEEN CORP	THORNWOOD	.000
NYD000708172		AMITYVILLE	.000
NYD980753784		AVON	.000
NYD980785760		WOODSIDE	.000
NYD981556541		LACKAWANNA	.000
NYD982743312		SYRACUSE	.000

NOTE: Please refer to the introduction for an explanation of this list.

The RCRA Management Quantities reported in this Volume were determined AFTER the wastewater quantities were removed from the total management quantities reported by the facility.

NEW YORK

REPORTED RCRA TREATMENT, STORAGE OR DISPOSAL (TSD) FACILITIES

			RCRA TONS
EPA ID	TSD FACILITY NAME	LOCATION CITY	MANAGED
NYD986872869	SAFETY KLEEN CORP	COHOES	.000
NY0000962076	SAFETY KLEEN CORP	WEST NYACK	.000
NYD002070118	SCHENECTADY INTERNATIONAL INC		2,048.748
NYD013277454	SOLVENTS & PETROLEUM SERVICE, INC.	SYRACUSE	.000
NYD002134807	STERLING JAMESTOWN/115 EPA SUPERFLUID	ELLICOTT	.000
NYD091894899	TEXACO INC. FUELS & LUBRICANTS	GLENHAM	24.600
NYD002106276	TEXTRON REALTY OPER (WHEATFIELD) INC	WHEATFIELD	.000
NYD045662921	THE NDL ORGANIZATION, INC.	PEEKSKILL	.000
NYD987013059	TOWN OF OYSTER BAY SOLID WASTE	OLD BETHPAGE	.000
NYD001725878	ULANO CORPORATION	BROOKLYN	.000
NYD980779540	US DEPT. OF ENERGY	WEST VALLEY	576.097
NY6890008992	US DOE/KNOLLS ATOMIC POWER LABORATORY	NISKAYUNA	.000
NY5890008993	USDOE KNOLLS ATOMIC POWER LABORATORY	BALLSTON SPA	3.773
NYR000039016	VILLAGE OF SOUTH GLENS FALLS	SOUTH GLENS FALLS	.000
NYD002211324	XEROX CORPORATION	WEBSTER	13.618
NY0570024273	914TH AIRLIFT WING (AFRC)	NIAGARA FALLS	.000

NOTE: Please refer to the introduction for an explanation of this list.

The RCRA Management Quantities reported in this Volume were determined AFTER the wastewater quantities were removed from the total management quantities reported by the facility.

NORTH CAROLINA

REPORTED RCRA TREATMENT, STORAGE OR DISPOSAL (TSD) FACILITIES

EPA ID	TSD FACILITY NAME	LOCATION CITY	RCRA TONS MANAGED
NCD981021413	ACCUDYNE INC	RALEIGH	.000
NCD053488409	ALLIEDSIGNAL, INC.	MONCURE	.000
NCD003162542	ALUMINUM COMPANY OF AMERICA /BADIN WORKS	BADIN	.000
NCD000202549	AMP INCORPORATED (BLD 264)	COLFAX	.000
	ASHLAND CHEMICAL COMPANY-CHARLOTTE, N.C.	CHARLOTTE	.000
NCD003219904	ATHENS FURN. INDUSTRIES BERNHARDT FURNITURE CO PLT 1	STATESVILLE	.000
NCD001936699	BERNHARDT FURNITURE CO PLT 1	LENOIR	.000
	BERNHARDT FURNITURE CO PLT 2	LENOIR	.000
NCD000829127	BERNHARDT FURNITURE CO PLT 3 BERNHARDT FURNITURE CO PLT 5	LENOIR	.000
	BERNHARDT FURNITURE CO PLT 5	LENOIR	.000
	BERNHARDT FURNITURE CO PLT 7	LENOIR	.000
NCD986182582	BFGOODRICH	GASTONIA	.000
	BLACK & DECKER (US) INC	FAYETTEVILLE	.000
NCD003152329	BREVARD STERLING D.I. FACILITY	CEDAR MOUNTAIN	.000
NCD097728000	CAMPBELL SOUP COMPANY	MAXTON	.000
NCD003152642	CAROLINA SOLITE CORPORATION CLARIANT CORP-MT HOLLY EAST	NORWOOD	5,350.282
	CLARIANT CORP-MT HOLLY EAST	CHARLOTTE DAW CREEK	.000
	COLONIAL PIPELINE CO-CHARLOTTE CROFT METALS INC	TIMBED DEIDGE	.000
NCD06/200949	DETREX CORPORATION	CUADIOTTE	404.000 E21 0E4
NCD049773243	DOTSON METAL FINISHING INC	A CHEVITLE	000
NCD073070702	DOTSON METAL FINISHING, INC. DURABLE WOOD PRESERVERS INC	CHADIOTTE	000
NCD047368642	E.I. DUPONT & CO FAYETTEVILLE WORKS	FAVETTEVILLE	42 856
NCD047369042	E I DUPONT DENEMOURS & CO	T.F.T.AND	12.030
NCD045924487	E.I. DUPONT DENEMOURS & CO EASCO ALUMINUM ECOFLO INC	WINTON	.000
NCD980842132	ECOFLO INC	GREENSBORO	3.988
NCD003190386	EI DUPONT	KINSTON	.000
NCD982170292	ENVIROCHEM ENVIRONMENTAL SERVICES, INC.	APEX	.209
NCD067178707	FAWN INDUSTRIES	MIDDLESEX	32.444
NCD000771964	FAWN INDUSTRIES FMC CORP/LITHIUM DIV FOUNTAIN POWERBOATS INC	BESSEMER CITY	.000
NCD056750003	FOUNTAIN POWERBOATS INC	WASHINGTON	109.922
MCDOOSTOOTOO	FREEDOM TEXTILE CHEMICALS COMPANY	CHARLOTTE	.000
NCD093137636	GENERAL WOOD PRESERVING COMPANY, INC.	LELAND	.000
NCD047373766	GLAXO WELLCOME INC.	GREENVILLE	5,954.139
NCD065655599	GLAXO WELLCOME INC NORTH CAMPUS	RESEARCH TRIANGLE PARK	8.553
	GLAXO WELLCOME INC SOUTH CAMPUS	RESEARCH TRIANGLE PARK	.000
	GRAPHIC PACKAGING	CHARLOTTE	.000
	GREIF BROS. CORPORATION	BLADENBORO	.000
	HERITAGE ENVIRONMENTAL SERVICES INC	CHARLOTTE	.000 12.918
	HICKORY CHAIR CO PLANT 7	HICKORY	12.918
	HICKORY CHAIR CO WOOD PRODUCTS PLANT	GREENVILLE RESEARCH TRIANGLE PARK RESEARCH TRIANGLE PARK CHARLOTTE BLADENBORO CHARLOTTE HICKORY CONOVER RTP WILMINGTON GASTONIA KERNERSVILLE	30.130
	IBM CORPORATION INTERNATIONAL PAPER CARTON PLANT #24	WILMINGTON	.000 390.000
NCD091249417	JOHN DEERE CONSUMER PRODUCTS, INC.	CACTONIA	.000
	JOHNSON CONTROLS BATERY GROUP	KERNERSVILLE	.000
NCD083673681	KEARFOTT GUIDANCE & NAVIGATION CORP	BLACK MOUNTAIN	.000
NCR000006627	KEATING GRAVURE USA	CHARLOTTE	.000
NCD038547519	KEMET ELECTRONICS CORPORATION	SHELBY	60.471
NCD986189611	KENTEC INC	GRIFTON	.000
NCD986229227	KURZ TRANSFER PRODUCTS L.P.	CHARLOTTE	.000
NCD048183768	LABORATORY CORPORATION OF AMERICA	BURLINGTON	.764
NCD000648451	LAIDLAW ENVIRONMENTAL SERVICES (TS), INC	REIDSVILLE	.000
NCD066303728	LEA INDUSTRIES	WAYNESVILLE	59.341
NCD067431700	LEXINGTON FURNITURE INDUSTRIES - PLANT 2	LEXINGTON	.000
NCD981863897	LEXINGTON FURNITURE INDUSTRIES - PLANT 3	LEXINGTON	.000
NCD003220902	LEXINGTON FURNITURE INDUSTRIES - PLT 4&5	LEXINGTON	.000
NCD003226651	LEXINGTON FURNITURE INDUSTRIES - PLT. 1	LEXINGTON	.000

NOTE: Please refer to the introduction for an explanation of this list.

The RCRA Management Quantities reported in this Volume were determined AFTER the wastewater quantities were removed from the total management quantities reported by the facility.

NORTH CAROLINA

REPORTED RCRA TREATMENT, STORAGE OR DISPOSAL (TSD) FACILITIES

EPA ID	TSD FACILITY NAME	LOCATION CITY	RCRA TONS MANAGED
	LEXINGTON FURNITURE INDUSTRIES - PLT. 10	HILDEBRAN	.000
NCD991277799	LEXINGTON FURNITURE INDUSTRIES - PLT. 11	MOCKSVILLE	.000
NCD003231321	LEXINGTON FURNITURE INDUSTRIES - PLT. 12	LEXINGTON	.000
NCD003523214	LEXINGTON FURNITURE INDUSTRIES PLT. 7	LEXINGTON	.000
NCD991279076	LEXINGTON FURNITURE INDUSTRIES-PLT. 8	LEXINGTON	.000
NCD044438406	LITTON SYSTEMS INC CLIFTON PRECISION	MURPHY	.650
NCD003213907	LUCENT TECHNOLOGIES INC	WINSTON-SALEM	.000
NCD042892067	LUFKIN/COOPERTOOLS/COOPER INDUSTIRES, IN	APEX	.000
NCD062552989	MALLARD CREEK POLYMERS, INC.	CHARLOTTE	.000
NCD042091975	MALLINCKRODT CHEMICAL INC	RALEIGH	2,641.869
NCD980798839	MERCK MANUFACTURING DIVISION	WILSON	.000
NCD071572036	MORFLEX INC	GREENSBORO	.000
NC2750890004	NATL INST OF ENVIRON HEALTH SCIENCES	RTP	16.056
NCD095465035	NEPTCO INC	LENOIR	.000
NCD986172476	NOBLE OIL SERVICES INC	SANFORD	.000
NCD000830737	NORTH CAROLINA STATE UNIVERSITY	RALEIGH	17.002
NCD061801361	NOVARTIS CROP PROTECTION INC	GREENSBORO	.000
NCD000773655	OLDOVER CORPORATION - NORWOOD, NC	NOWOOD	.000
NCD986182368	PAC-FAB INC	SANFORD	.000
NCD981028210	PMI WORTHINGTON, MOLDING DIVISION	HARRISBURG	.000
NCD981932791	PMI WORTHINGTON, SPECIAL PROJECTS DIV	CONCORD	.000
NCD003156940	PNEUMAFIL CORP C.R. HARRIS PLAN	CHARLOTTE	2.730
NCD091245969	RADIATOR SPECIALTY COMPANY	MATTHEWS RESEARCH TRIANGLE PARK	.000
NCD004868105	RESEARCH TRIANGLE INSTITUTE	RESEARCH TRIANGLE PARK	.000
NCD980844369	REYNOLDS & REYNOLDS	CHARLOTTE	.000
NCD000776740	SAFETY-KLEEN CORP.	RALEIGH	.000
NCD077840148	SAFETY-KLEEN CORP.	ARCHDALE	.000
NCD079060059	SAFETY-KLEEN CORP.	CHARLOTTE	.000
	SAFETY-KLEEN CORP.	ST. PAUL	.000
NCD065300519	SCHLAGE LOCK	ROCKY MOUNT	.000
NCD053487765	STRATFORD METAL FINISHING INC	WINSTON-SALEM	4.180
NCD051331395	THONET INDUSTRIES	STATESVILLE	.000
NCD982093783	UNIV. NORTH CAROLINA AT CHAPEL HILL	CHAPEL HILL	.000
	UNIVERSAL BEDROOM FURNITURE	MARION	.000
NCD006997795	US AIRWAYS	WINSTON-SALEM	.000
NC2690308232	US COAST GUARD SUPPORT CENTER	ELIZABETH CITY	.000
NC6170022580	US MARINE CORP CAMP LEJEUNE	CAMP LEJEUNE	.000
NC1170027261	US MCAS CHERRY POINT	CHERRY POINT	.000
NCD041466251	VEEDER-ROOT CO OF NC	ELIZABETHTOWN	.000
	WALTER KIDDE AEROSPACE	WILSON	.018
		SPINDALE	.000
NCR000007781	WP BALLARD & CO INC	DURHAM	.000
NC8210020121	XVIII AIRBORNE CORP AND FORT BRAGG	FORT BRAGG	.000

NOTE: Please refer to the introduction for an explanation of this list.

The RCRA Management Quantities reported in this Volume were determined AFTER the wastewater quantities were removed from the total management quantities reported by the facility.

NORTH DAKOTA

REPORTED RCRA TREATMENT, STORAGE OR DISPOSAL (TSD) FACILITIES

EPA ID	TSD FACILITY NAME	LOCATION CITY	RCRA TONS MANAGED
NDD006175467	AMOCO OIL CO - MANDAN REFINERY	MANDAN	1,105.277
NDD000690594	DAKOTA GASIFICATION CO	BEULAH	4.457
ND3571924759	GRAND FORKS AIR FORCE BASE	GRAND FORKS	.814
ND4571924758	MINOT AIR FORCE BASE	MINOT	.000
NDD980957070	SAFETY-KLEEN CORP - BISMARCK	BISMARCK	.000
NDD000716738	SAFETY-KLEEN CORP - FARGO	FARGO	.000
NDD982591794	WASTE RECOVERY SERVICES INC	BELFIELD	77.070

NOTE: Please refer to the introduction for an explanation of this list.

The RCRA Management Quantities reported in this Volume were determined AFTER the wastewater quantities were removed from the total management quantities reported by the facility.

OHIO

REPORTED RCRA TREATMENT, STORAGE OR DISPOSAL (TSD) FACILITIES

			RCRA TONS
EPA ID	TSD FACILITY NAME	LOCATION CITY	MANAGED
OHD981529688	AMOCO POLYMERS INC	MARIETTA	.000
OHD005108477	ARISTECH CHEMICAL CORPORATION	HAVERHILL	43,407.807
OHD074700311	ASHLAND CHEMICAL COMPANY	DAYTON	.000
OHD004293775	AUSTIN POWDER COMPANY	MCARTHUR	.000
OHD046202602	AZTEC PEROXIDES INC.	ELYRIA	27.700
OHD004233003	BAYER CORPORATION - POLYMERS DIVISION	ADDYSTON	1,687.863
	BP CHEMICALS INC	LIMA	1,001,101.000
	BP OIL CO - LIMA REFINERY	LIMA	.000
	BP OIL CO - TOLEDO REFINERY	OREGON	.000
	BRUSH WELLMAN INC	ELMORE	.000 .000 .000 7,539.491
OHD087433744	CECOS INTERNATIONAL CHEMICAL SOLVENTS INC. CHEMICAL SOLVENTS INC. CHEMTRON CORP.	WILLIAMSBURG	.000
OHD052937885	CHEMICAL SOLVENTS INC.	CLEVELAND	.000
OHD980897656	CHEMICAL SOLVENTS INC.	CLEVELAND	7,539.491
OHD000000009	CHEMIKON CORP.	AVON	457.127 26,162.844
OHDU93945293	CHEMTRON CORP. CWM RESOURCE RECOVERY INC CYTEC INDUSTRIES INC	WEST CARROLLTON	
OHD004341509 OHD060928561	DELPHI CHASSIS SYSTEMS	MARIETTA DAYTON	.000
OHD000928361	DELPHI CHASSIS SISTEMS DELPHI CHASSIS SYSTEMS DIVISION GMC	KETTERING	.000
OHD004255410	DELPHI CHASSIS SISTEMS DIVISION GMC DELPHI CHASSIS SYSTEMS, NEEDMORE OPS	DAYTON	.000
	DELPHI CHASSIS SISIEMS, NEEDMORE OPS DELPHI PACKARD ELECTRIC SYSTEMS	WARREN	.000
	DEPARTMENT OF THE AIR FORCE BASE AREA A	WRIGHT PATTERSON AF	
OHD080158702	DETREX CORPORATION - EC & ES DIVISION	EUCLID	.000
	DOW CHEMICAL CO HANGING ROCK PLANT	IRONTON	349.055
OHD004203519	ENGELHARD CORPORATION	ELYRIA	.000
	ENVIRITE OF OHIO, INC.	CANTON	.000
OHD083377010	ENVIRONMENTAL ENTERPRISES INC	CINCINNATI	4,277.832
OHD045243706	ENVIROSAFE SERVICES OF OHIO INC	OREGON	213,669.248
OHD001926740	HUKILL CHEMICAL CORPORATION	BEDFORD	34,442.390
OHD987048733	LAFARGE CORPORATION	PAULDING	56,247.000
OHD004172565	LUBRIZOL CORPORATION	WICKLIFFE	.000
OHD004172623	LUBRIZOL CORPORATION	PAINESVILLE	6,885.000
OHD004254702	MERRELL PHARMACEUTICALS INC.	CINCINNATI	.000
	NORTH EAST CHEMICAL CORP.	CLEVELAND	12,038.797
	OCCIDENTAL CHEMICAL CORPORATION	ASHTABULA	.000
	PERMA-FIX OF DAYTON	DAYTON	.000
OHD004198917	PPG INDUSTRIES INC	BARBERTON	.000
	PPG INDUSTRIES INC	CIRCLEVILLE	13,368.713
	QUALITY CHEMICALS INC	DAYTON BEDFORD	.000 7,156.512
OHDU55522429	REPUBLIC ENVIRONMENTAL SYSTEMS	CLEVELAND	•
0110004170012	RESEARCH OIL COMPANY RMI TITANIUM COMPANY EXTRUSION PLANT		13,248.759
	RMI TITANIUM COMPANY EXTRUSION PLANT RMI TITANIUM COMPANY SODIUM PLANT	ASHTABULA ASHTABULA	.000
	ROSS INCINERATION SERVICES INC	GRAFTON	26,560.453
	SAFETY-KLEEN CORP HEBRON	HEBRON	36,835.715
OHD000816629	SPRING GROVE RESOURCE RECOVERY INC	CINCINNATI	2,452.981
OHD005048947	SYSTECH ENVIRONMENTAL CORP	PAULDING	53,557.373
ОН7890008983	U.S. DEPARTMENT OF ENERGY - PORTSMOUTH	PIKETON	.000
ОН6890008984	US DEPARTMENT OF ENERGY MOUND FACILITY	MIAMISBURG	.000
ОН6890008976	US DOE FERNALD ENV MGMT PROJECT	FERNALD	4.797
OHD980613541	VON ROLL AMERICA, INC.	EAST LIVERPOOL	47,846.689
OHD020273819	WASTE MANAGEMENT OF OHIO INC	VICKERY	126,722.000
OHD060409521	WCI STEEL INC	WARREN	3,320.360

NOTE: Please refer to the introduction for an explanation of this list.

The RCRA Management Quantities reported in this Volume were determined AFTER the wastewater quantities were removed from the total management quantities reported by the facility.

OKLAHOMA

REPORTED RCRA TREATMENT, STORAGE OR DISPOSAL (TSD) FACILITIES

			RCRA TONS
EPA ID	TSD FACILITY NAME	LOCATION CITY	MANAGED
	AIRCRAFT CYLINDERS OF AMERICA INC.	TULSA	.000
OKD007192719	ALLIED MATERIALS CORPORATION	TULSA STROUD	.000
OKD001824564	AMERICAN AIRLINES M&E CENTER	TULSA	246.053
OKD041502089	ASHLAND CHEMICAL CORPORATION (IC&S)	TULSA	.000
OKD007220247	C-CAM	SAND SPRINGS	.000
OKD990750150	CENTRAL FOREST PRODUCTS	HUGO	.000
OKD007233836	CONOCO INC. (PONCA CITY REFINERY/SITE)	PONCA CITY	.000
OKD987082138	COOPER CAMERON CORPORATION	OKLAHOMA CITY	.000
OKD980877856	DANA CORPORATION	VINITA	.000
OKD007158454	EAGLE-PICHER IND., INC., EOM DEPT.	QUAPAW	65.860
OKD980623037	EAGLE-PICHER INDUSTRIES, INC. BORON DEPT	QUAPAW	.000
OKD089761290	GREENWAY ENVIRONMENTAL, INC.	HASKELL	3,595.704
OKD000814228	HALLIBURTON ENERGY SERVICES (DUNCAN)	DUNCAN	.233
OKD000632737	HYDROCARBON RECYCLERS DBA USPCI	TULSA	.000
OKD064551880	INTERPLASTIC CORPORATION	PRYOR	.000
OKD062885975	JULIAN LUMBER COMPANY	ANTLERS	.000
OKD007194475	KIMRAY INC.	OKLAHOMA CITY	.000
	LAIDLAW ENVIRONMENTAL SERVICES, INC LONE	WAYNOKA	121,591.908
OKD007189111	LUCENT TECHNOLOGIES, INC. MADEWELL & MADEWELL, INC.	OKLAHOMA CITY	.000
OKD032963530	MADEWELL & MADEWELL, INC.	JONES	.000
OK6213822798	MCALESTER ARMY AMMUNITION PLANT	MCALESTER	1,278.187
OKD990697559	NAMEPLATES, INC. NORIT AMERICAS INC. PRYOR PLANT OIL DYNAMICS	TULSA	.000
OKD987072006	NORIT AMERICAS INC. PRYOR PLANT	PRYOR	1,385.175
OKD041498916	OIL DYNAMICS	TULSA	.000
OKD000402396	PERMA-FIX TREATMENT SERVICES, INC.	TULSA BARTLESVILLE	6,772.797
OKD000803601	PHILLIPS RESEARCH CENTER	BARTLESVILLE	.000
	SAFETY-KLEEN (WHEATLAND)	OKLAHOMA CITY	.000
	SAFETY-KLEEN CORP CATOOSA, OK	CATOOSA	.000
OKD987086774	SAFETY-KLEEN CORP OKLAHOMA CITY, OK	OKLAHOMA CITY	.000
	SAFETY-KLEEN CORP TULSA, OK	TULSA	.000
OKD018115469	SAFETY-KLEEN CORP., OKLAHOMA CITY, OK DC	OKLAHOMA CITY	.000
OKD990750960	SINCLAIR OIL CORPORATION - TULSA REFINER	TULSA	.000
OKD007218340	SOUTHWEST UNITED INDUSTRIES, INC.	TULSA	.000
OKD058078775	SUN COMPANY INC	TULSA	.000
OKD987097151	TRICAT, INC.	MCALESTER	1,780.093
OKR000001677	TURNPIKE FORD	TULSA	.000
OK1571724391	U.S. AIR FORCE TINKER AFB	TINKER AFB	14.380
OKD064557614	TURNPIKE FORD U.S. AIR FORCE TINKER AFB UNITED PLATING WORKS, INC.	TULSA	.000
OKD053959326	WEBCO INDUSTRIES, SOUTHWEST TUBE DIV.	SAND SPRINGS	.000
	WYNNEWOOD REFINING COMPANY	WYNNEWOOD BARTLESVILLE	.000
OKD000829440	ZINC CORPORATION OF AMERICA	BARTLESVILLE	RCRA TONS MANAGED000 .000 .000 .246.053 .000 .000 .000 .000 .000 .000 .000

NOTE: Please refer to the introduction for an explanation of this list.

The RCRA Management Quantities reported in this Volume were determined AFTER the wastewater quantities were removed from the total management quantities reported by the facility.

OREGON

REPORTED RCRA TREATMENT, STORAGE OR DISPOSAL (TSD) FACILITIES

		RCRA TONS
TSD FACILITY NAME	LOCATION CITY	MANAGED
CASCADE WOOD PRODUCTS INC	WHITE CITY	.000
CHEMICAL WASTE MANAGEMENT OF THE NW	ARLINGTON	32,136.169
SAFETY KLEEN SYSTEMS INC	SPRINGFIELD	.000
SAFETY KLEEN SYSTEMS INC 7-148-01	CLACKAMAS	.000
TEKTRONIX INC BEAVERTON CAMPUS	BEAVERTON	13.962
USA UMATILLA CHEMICAL DEPOT	HERMISTON	.000
WESTERN COMPLIANCE SERVICES INC	SHERWOOD	.000
	CASCADE WOOD PRODUCTS INC CHEMICAL WASTE MANAGEMENT OF THE NW SAFETY KLEEN SYSTEMS INC SAFETY KLEEN SYSTEMS INC 7-148-01 TEKTRONIX INC BEAVERTON CAMPUS USA UMATILLA CHEMICAL DEPOT	CASCADE WOOD PRODUCTS INC CHEMICAL WASTE MANAGEMENT OF THE NW SAFETY KLEEN SYSTEMS INC SAFETY KLEEN SYSTEMS INC 7-148-01 CLACKAMAS TEKTRONIX INC BEAVERTON CAMPUS USA UMATILLA CHEMICAL DEPOT HERMISTON

NOTE: Please refer to the introduction for an explanation of this list.

The RCRA Management Quantities reported in this Volume were determined AFTER the wastewater quantities were removed from the total management quantities reported by the facility.

PENNSYLVANIA

REPORTED RCRA TREATMENT, STORAGE OR DISPOSAL (TSD) FACILITIES

			RCRA TONS
EPA ID	TSD FACILITY NAME	LOCATION CITY	MANAGED
PAD987367216	AFRC	LOCATION CITY ALLENTOWN ALLENTOWN MARCUS HOOK PHILADELPHIA ALLENPORT	830 296
	AIR PRODUCTS & CHEMICALS ALLENTOWN	ALLENTOWN	.000
	ALLIEDSIGNAL INC DELAWARE PLT	MARCUS HOOK	.000
	ALLIEDSIGNAL INC FRANKFORD	PHILADELPHIA	40,526.500
PAR000008367	AMERICAN IRON OXIDE CO	PHILADELPHIA ALLENPORT	.000
PAD001307792	ARMSTRONG WORLD IND LANCASTER FLOOR	LANCASTER	.000
PAD000797548	ASHLAND CHEMICAL CO FREEDOM	FREEDOM	.000
PAD000796334	BERG ELECTRONICS INC EMIGSVILLE	ALLENPORT LANCASTER FREEDOM EMIGSVILLE HELLERTOWN BETHLEHEM RIDLEY PITTSBURGH NEW CUMBERLAND LYON STATION TOWANDA YORK BEAVER FALLS DARLINGTON ERIE LITITZ	.000
	BETHLEHEM APPARATUS CO INC	HELLERTOWN	125.791
	BETHLEHEM APPARATUS CO INC	BETHLEHEM	92.630
	BOEING DEFENSE & SPACE GROUP HELICOPTERS	RIDLEY	.000
	CALGON CARBON CORP	PITTSBURGH	9,922.145
PA8213820642	DEFENSE DISTRIBUTION CENTER	NEW CUMBERLAND	.000
PAD002330165	EAST PENN MFG CO EI DUPONT TOWANDA ENVIRITE CORP	LYON STATION	572.000
PAD003038056	EI DUPONI IOWANDA	TOWANDA	450.045
D3D000707007	ENVIROTED INC BEAVER FALLS	YUKK	1/,/10.430
PAD960707067	ENVIROTROL INC BEAVER FALLS ENVIROTROL INC DARLINGTON	DARITNOTON	2,055.065
DAD005033055	GE ERIE	FRIF	3,350.210
DAD003033033	GEMCHEM INC	I.TTTT7	000
PAD990753089	GENERAL BATTERY CORP READING COMPLEX	READING	22.624.500
PAD000429589	GROWS INC	MORRISVILLE	.000
PAD002391548	HARCROS PIGMENTS INC	EASTON	40.488.758
PAD000606285	HERCULES INC JEFFERSON PLT	WEST ELIZABETH	9,279.973
PAD002395887	HORSEHEAD RESOURCE DVLPT PALMERTON	PALMERTON	109,106.440
PAD000797928	ICI AMERICAS AERO & AUTO TAMAQUA	TAMAQUA	.000
PAD071203046	ICI EXPLOSIVES USA INC	TAMAQUA	.000
PAD087561015	INMETCO INC	ELLWOOD CITY	34,495.755
PAD002389559	ENVIROTROL INC BEAVER FALLS ENVIROTROL INC DARLINGTON GE ERIE GEMCHEM INC GENERAL BATTERY CORP READING COMPLEX GROWS INC HARCROS PIGMENTS INC HERCULES INC JEFFERSON PLT HORSEHEAD RESOURCE DVLPT PALMERTON ICI AMERICAS AERO & AUTO TAMAQUA ICI EXPLOSIVES USA INC INMETCO INC KEYSTONE CEMENT CO LETTERKENNY ARMY DEPOT LONZA INC MEDUSA CEMENT CO MERCK & CO INC CHEROKEE PLT MERCK & CO INC WEST POINT MILL SEPVICE INC BULGER DLT	BATH	54,614.399
PA6213820503	LETTERKENNY ARMY DEPOT	CHAMBERSBURG	3.567 2,653.845 36,519.735 960.358 2.357 .000 48,283.900 .000 .000 .000 .000 .000 .000 23,740.805 5,478.414 .000 .000
PAD980550412	LONZA INC	CONSHOHOCKEN	2,653.845
PAD083965897	MEDUSA CEMENT CO	WAMPUM	36,519.735
PAD003043353	MERCK & CO INC CHEROKEE PLT	RIVERSIDE	960.358
PAD002387926	MERCK & CO INC WEST POINT	WEST POINT BULGER YUKON	2.357
PAD059087072	MILL SERVICE INC BULGER PLT MILL SERVICE INC YUKON	BULGER	.000
PAD004835146	MILL SERVICE INC YUKON	YUKON	48,283.900
PAD004322913	MINE SAFETY APPLIANCES EVANS CITY NSWCCD SSES PHIL NAVAL BASE OCCIDENTAL CHEMICAL CORP	EVANS CITY	.000
PA41/0022418	NSWCCD SSES PHIL NAVAL BASE	PHILADELPHIA	.000
PAD002334753	OCCIDENTAL CHEMICAL CORP PENNZOIL PRODUCTS ROUSEVILLE REFINERY REMTECH ENVIRONMENTAL LEWISBERRY INC	POTTSTOWN	.000
PADUU4329033	DEMTECH PRODUCTS ROUSEVILLE REFINERS	T EMICDIDO	.000
	REPUBLIC ENVIRONMENTAL SYS PA	TEMISBORG	22 740 905
	POHM & HAR RRICTOL DLT	HATFIELD BRISTOL	5 478 414
DAD075485995	ROHM & HAAS BRISTOL PLT ROHM & HAAS RESEARCH LABS	SPRING HOUSE	000
PAD980552020	SAFETY KLEEN ALLENTOWN	ALLENTOWN	.000
PAD987266673	SAFETY KLEEN ATHENS	ATHENS	.000
PAD086673407		ERIE	.000
PAD987266715		FAIRLESS HILLS	.000
	SAFETY KLEEN JOHNSTOWN	JOHHSTOWN	.000
PAD000738823		NEW KINGSTOWN	.000
PAD982576258	SAFETY KLEEN WEST MIFFLIN	WEST MIFFLIN	.000
PAD000738849	SAFETY KLEEN WESTCHESTER	WESTCHESTER	.000
PAD981737109	SAFETY KLEEN WILKES BARRE	WILKES BARRE	.000
PAD042259374		WEST CHESTER	.000
PAD049791098		PHILADELPHIA	.000
PAD980550594		MARCUS HOOK	108.870
PAD002289700	SUN CO INC POINT BREEZE PROCESSING	PHILADELPHIA	2,906.000

NOTE: Please refer to the introduction for an explanation of this list.

The RCRA Management Quantities reported in this Volume were determined AFTER the wastewater quantities were removed from the total management quantities reported by the facility.

PENNSYLVANIA

REPORTED RCRA TREATMENT, STORAGE OR DISPOSAL (TSD) FACILITIES

			RCRA TONS
EPA ID	TSD FACILITY NAME	LOCATION CITY	MANAGED
PA5213820892	TOBYHANNA ARMY DEPOT	TOBYHANNA	.000
PAD987283140	UNITED ENVIRONMENTAL GROUP INC	SEWICKLEY	2,896.435
PA0890090004	US DOE BETTIS ATOMOC POWER LAB	WEST MIFFLIN	.046
PAD061779815	VAN WATERS & ROGERS CORAOPOLIS	CORAOPOLIS	.000
PAD074953241	WESTINGHOUSE WALTZ MILL	MADISON	.000
PAD981038227	WORLD RESOURCES CO	POTTSVILLE	25,690.453

NOTE: Please refer to the introduction for an explanation of this list.

The RCRA Management Quantities reported in this Volume were determined AFTER the wastewater quantities were removed from the total management quantities reported by the facility.

PUERTO RICO

REPORTED RCRA TREATMENT, STORAGE OR DISPOSAL (TSD) FACILITIES

			RCRA TONS
EPA ID	TSD FACILITY NAME	LOCATION CITY	MANAGED
PRD987381803	ACCUPHARMA RESEARCH & SCIENTIFIC CONS AMO P.R. INC ATLANTIC FLEET WEAPONS TRAINING FAC INNE BAXTER HEATHCARE (CAROLINA PLANT) BECKMAN INSTRUMENTS (CARIBE) INC. BRISTOL MYERS BARCELONETA CARIBBEAN PETROLEUM CHEMSOURCE CORPORATION CIRCO CARIBE(VIASYSTEMS PR INC)	CATANO IND. PARK	.000
PRD980527030	AMO P.R. INC	ANASCO	.000
PRD980536221	ATLANTIC FLEET WEAPONS TRAINING FAC INNE	VIEOUES	.000
PRD091199331	BAXTER HEATHCARE (CAROLINA PLANT)	CAROLINA	.000
PRD000691014	BECKMAN INSTRUMENTS (CARIBE) INC.	NAGUABO	.000
PRD090036021	BRISTOL MYERS BARCELONETA	BARCELONETA	.000
PRD000632182	CARIBBEAN PETROLEUM	BAYAMON	.000
PRD090613357	CHEMSOURCE CORPORATION	GUAYAMA	.000
PRD991291857	CIRCO CARIBE(VIASYSTEMS PR INC)	SAN GERMAN	.000
PRD000708305	CUTLER -HAMMER DE PR CO.	TOA BAJA	.000
PRD981563091		GUAYNABO	.000
PRD091024786	ELI LILLY INDUSTRIES, INC.	MAYAGUEZ	.000
PRD090128976	ISABELA SHOE CORP. ISLAND LITHO CORP. MANUEL DEL VALLE INC.	ISABELA	.000
PRD090466996	ISLAND LITHO CORP.	BAYAMON	29.244
PRD982791220	MANUEL DEL VALLE INC.	TOA BAJA	.000
PKDUJUUZUIUI	MERCK SHARP & DONNE QUIMICA	DARCELONETA	3,559.500
PR2170027203	NAVAL STATION ROOSEVELT ROADS NYCOMED P.R. INC.	CEIBA	.000
			69.004
	PFIZER PHARMACEUTICALS INC		.000
PRD991291972	PHILLIPS PUERTO RICO CORE INC.		.000
PRD090074071	PUERTO RICO SUN OIL CO.		4.605
PRD981182421	SAFETY KLEEN ENVIRONSYSTEMS (DORADO)		32,082.400
PRD090399718		MANATI	32,618.589
PRD090378225		CAGUAS	.000
PRD090021056	SQUIBB MANUFACTURING, INC.		.000
PRD090398074		ARECIBO	1,799.800
PRD090597659		BAYAMON	.000
PRD980594618	UNION CARBIDE CARIBE INC.	PENUELAS	25.140

NOTE: Please refer to the introduction for an explanation of this list.

The RCRA Management Quantities reported in this Volume were determined AFTER the wastewater quantities were removed from the total management quantities reported by the facility.

RHODE ISLAND

REPORTED RCRA TREATMENT, STORAGE OR DISPOSAL (TSD) FACILITIES

EPA ID	TSD FACILITY NAME	LOCATION CITY	RCRA TONS MANAGED
RID084802842	CHEM-PAK CORPORATION	CRANSTON	3,840.411
RID040098352	NORTHLAND ENVIRONMENTAL INC.	PROVIDENCE	.000
RID980906986	21ST CENTURY ENVIRONMENTAL MGMT. OF RI	WARWICK	.000

NOTE: Please refer to the introduction for an explanation of this list.

The RCRA Management Quantities reported in this Volume were determined AFTER the wastewater quantities were removed from the total management quantities reported by the facility.

SOUTH CAROLINA

REPORTED RCRA TREATMENT, STORAGE OR DISPOSAL (TSD) FACILITIES

EPA ID	TSD FACILITY NAME	LOCATION CITY	RCRA TONS MANAGED
SCD043384072	ALBEMARLE CORP ORANGEBURG PLT	ORANGEBURG	3,182.810
SCD003358389	ALBRIGHT & WILSON (AMERICAS)	CHARLESTON	.000
SCD048373468	BAYER CORP BUSHY PARK PLANT	GOOSE CREEK	.000
SC1890008989	DOE/WSRC SAVANNAH RIVER SITE	JACKSON	2.310
SCD070619796	DUKE POWER CO (CATAWBA NUCLEAR STATION)	YORK	.000
SCD043979822	DUKE POWER COMPANY (OCONEE NUCLEAR STA)	SENECA	.000
SCD003344363	EI DUPONT DE NEMOURS & CO (MAY PLANT LUG	LUGOFF	.000
SCD003351699	GIANT CEMENT COMPANY	HARLEYVILLE	.000
SCD070375985	LAIDLAW ENV SVS OF SC INC	PINEWOOD	142,052.350
SCD069316271	MEDICAL UNIVERSITY OF SC PHYSICAL PLANT	CHARLESTON	.000
SCD069314045	MILLIKEN CHEMICAL-DEWEY PLANT	INMAN	.000
SCD044442333	PETRO CHEM SC	ROCK HILL	21,885.590
SCD981467616	SAFETY KLEEN ROEBUCK INC	ROEBUCK	31,541.850
SCD003368891	SAFETY KLEEN SYSTEMS INC HOLLY HILL	HOLLY HILL	56,079.110
SCD077995488	SAFETY KLEEN SYSTEMS INC LEXINGTON	LEXINGTON	23,151.100
SCD069311579	SCE&G VC SUMMER NUCLEAR STATION	JENKINSVILLE	.000
SCD036275626	SOUTHEASTERN CHEMICALS & SOLVENTS CO	SUMTER	22,466.470
SC3570024460	USAF-CHARLESTON AIR FORCE BASE	CHARLESTON AFB	.000
SC9570090002	USAF-POINSETT ELECTRONIC COMBAT RANGE	WEDGEFIELD	10.850
SC1750216169	USMC AIR STATION	BEAUFORT	.000
SC8170022620	USN-CHARLESTON NAVAL WEAPONS STATION	GOOSE CREEK	.700
SCD980500052	3V INC	GEORGETOWN	2,099.190

NOTE: Please refer to the introduction for an explanation of this list.

The RCRA Management Quantities reported in this Volume were determined AFTER the wastewater quantities were removed from the total management quantities reported by the facility.

SOUTH DAKOTA

REPORTED RCRA TREATMENT, STORAGE OR DISPOSAL (TSD) FACILITIES

EPA ID	TSD FACILITY NAME	LOCATION CITY	RCRA TONS MANAGED
SD2571924644	ELLSWORTH AIR FORCE BASE	ELLSWORTH AFB	.000
SDD000716696	SAFETY-KLEEN CORP.	SIOUX FALLS	.000

NOTE: Please refer to the introduction for an explanation of this list.

The RCRA Management Quantities reported in this Volume were determined AFTER the wastewater quantities were removed from the total management quantities reported by the facility.

TENNESSEE

REPORTED RCRA TREATMENT, STORAGE OR DISPOSAL (TSD) FACILITIES

	TSD FACILITY NAME		RCRA TONS
EPA ID	TSD FACILITY NAME	LOCATION CITY	MANAGED
	ALLWORD OF THE THE	MOUNTE DE DAGANTE	1 010
TND981920119	ALLWORTH OF TN, INC.	MOUNT PLEASANT	1.010
TN85/0024044	ARNOLD ENGINEERING DEVELOPMENT CENTER/SD	TULLAHOMA	32.890
TND00404/163	ASTRUM R E CORP	MURFREESBURU	.000
TND982109142	DIVERSIFIED SCIENTIFIC SERVICES INC (DSS	KINGSTON	92.390
TND003331/66	E. I. DU PONT DE NEMOURS & CO INC	CHATTANOOGA	56.660
TND980847024	EXCEL TSD INC	MEMPHIS	6/1.340
TN5210020421	HOLSTON ARMY AMMUNITION PLANT	KINGSPORT	23.920
TND98//89583	ICI ACRYLICS- MEMPHIS (FITE RD)	MEMPHIS	302.970
TND981922826	LAIDLAW ENVIRONMENTAL SERVICES OF NASHVI	NASHVILLE	135,148.940
TN4210020570	MEMPHIS DEPOT CARETAKER	MEMPHIS	21.280
TNU210020582	MILAN ARMY AMMUNITION PLANT	MILAN	791.200
TN21/0022600	NAVAL SUPPORT ACTIVITY MID-SOUTH	MEMPHIS	6.430
TND003337292	OLIN CORPORATION - CHARLESTON PLANT	CHARLESTON	346.500
TND9912/9480	PERMA-FIX ENVIRONMENTAL SERVICES, INC.	MEMPHIS	247.410
TND000772186	POLLUTION CONTROL INDUSTRIES (PCI)-MEMPH	MILLINGTON	383.220
TND067690040	REFINED METALS CORPORATION	MEMPHIS	30,379.870
TND058660390	ROHM AND HAAS COMPANY	KNOXVILLE	65.740
TND000772277	SAFETY KLEEN (WT) INC	ANTIOCH	35,231.540
TND000645770	SAFETY-KLEEN (TS) INC	GREENBRIER	9,142.810
TND987777695	SAFETY-KLEEN CORP	KNOXVILLE	744.330
TND000614321	SAFETY-KLEEN SERVICES (GS) INC	MILLINGTON	6,861.860
TND981474125	SAFETY-KLEEN SYSTEMS INC 3-109-01	NASHVILLE	633.470 176,052.750
	TENN EASTMAN DIVISION OF EASTMAN CHEMICA	KINGSPORT	176,052.750
TND105168785	TRICOR INDUSTRIES PRISON U.S. DOE Y-12 PLANT	ONLY	.000
TN3890090001		OAK RIDGE	.000 505.670 143.000 1,314.000 2,611.760
	U.S. DOE, OAK RIDGE NATIONAL LABORATORY	OAK RIDGE	143.000
TN0890090004	US DEPT OF ENERGY E TN TECHNOLOGY PARK	OAK RIDGE	1,314.000
TND007024664	VELSICOL CHEMICAL	MEMPHIS	2,611.760
TND061314803	VELSICOL CHEMICAL CORP	CHATTANOOGA	1,281.010
TN5210020140	VELSICOL CHEMICAL VELSICOL CHEMICAL CORP 101ST AIRBORNE DIVISION (AIR ASSAULT) &	BORDER	.170

NOTE: Please refer to the introduction for an explanation of this list.

The RCRA Management Quantities reported in this Volume were determined AFTER the wastewater quantities were removed from the total management quantities reported by the facility.

TEXAS

REPORTED RCRA TREATMENT, STORAGE OR DISPOSAL (TSD) FACILITIES

			RCRA TONS
EPA ID	TSD FACILITY NAME	LOCATION CITY	MANAGED
TXD073920399	AKZO NOBEL CHEMICALS, INC.	PASADENA	.000
TXD083472266	ARCO CHEMICAL	CHANNELVIEW	361,060.850
TXD980745095	ASHLAND CHEMICAL COMPANY	GARLAND	.000
TXD008081697	BASE CORPORATION ACRICHITHDAL PRODUCTE	FREEPORT	256,234.250
TXD06/261412	BASE CORPORATION-AGRICULTURAL PRODUCTS	BEAUMONT	1,628.790
TXD008099079	BASIC CHEMICALS CO.	HOUSTON	20,989.700
TXD9000//040	DAY CITY DIAME	PECUS DAY CITY	20 308 470
TXD020040709	DAVDODT CUEMICAI	DACADENIA	4 690 030
TXD0/4103141	BAYDORT FACTITTY - APCO CHEMICAL CO	DAGADENA DAGADENA	4,080.030
TXD000203007	BAYDORT DIANT	I.A DORTE	000
TXD000717315	BAYPORT TERMINAL	SEABROOK	3.826.000
TXD102684370	BAYTANK (HOUSTON) INC.	SEABROOK	.000
TXD000782698	BAYTOWN REFINERY	BAYTOWN	916.000
TXD008077190	BEAUMONT CHEMICAL PLANT	CHEEK	3,845.860
TXD008081101	BEAUMONT WORKS	BEAUMONT	1,619,090.530
TXR000011379	BEST GROUP MARINE & SALVAGE, INC.	BROWNSVILLE	.000
TXD982560880	BURZYNSKI RESEARCH INSTITUTE	STAFFORD	.000
TXD008093197	CAPTAN	BAYTOWN	243.050
TXD008113441	CELANESE ENGINEERING RESINS, INC.	BISHOP	10,420.920
TXD069450278	CELANESE LTD.	CORPUS CHRISTI	.000
TXD078432457	CELANESE LTD. CLEAR LAKE PLANT	PASADENA	403,475.000
TXD980745574	CF ENVIRONMENTAL CORPORATION	CONROE	.000
TXD058275769	CHANNELVIEW COMPLEX	CHANNELVIEW	21,267.610
TXD007376700	CHEMICAL GROUP PAMPA PLANT	PAMPA	42,139.000
TXD046844700	CHEMICAL RECLAMATION SERVICES	AVALON	5,454.850
TXD001700806	CHOCOLATE BAYOU PLANT	ALVIN	2,607,238.340
TXD051161990	AKZO NOBEL CHEMICALS, INC. ARCO CHEMICAL ASHLAND CHEMICAL COMPANY BASF CORPORATION BASF CORPORATION AGRICULTURAL PRODUCTS BASIC CHEMICALS CO. BATTERY CONSERVATION TECHNOLOGIES INC. BAY CITY PLANT BAYPORT THEMINAL BAYPORT FACILITY - ARCO CHEMICAL CO BAYPORT PLANT BAYPORT TERMINAL BAYTANK (HOUSTON) INC. BAYTOWN REFINERY BEAUMONT CHEMICAL PLANT BEAUMONT WORKS BEST GROUP MARINE & SALVAGE, INC. BURZYNSKI RESEARCH INSTITUTE CAPTAN CELANESE ENGINEERING RESINS, INC. CELANESE LTD. CELANESE LTD. CELANESE LTD. CLEAR LAKE PLANT CF ENVIRONMENTAL CORPORATION CHANNELVIEW COMPLEX CHEMICAL GROUP PAMPA PLANT CHEMICAL RECLAMATION SERVICES CHOCOLATE BAYOU PLANT CITGO REFINING AND CHEMICALS COMPANY L.P CITY MACHINE & WELDING INC. COMANCHE PEAK STEAM ELECTRIC STATION (CP CONROE PLANT - HUNTSMAN CORP. CORPUS CHRISTI REFINERY WEST PLANT CP&C TRANSPORT, INC. CROWN CENTRAL PETROLEUM CORPORATION TYLE DALLAS NAVAL AIR STATION DEER PARK DIAMOND SHAMROCK REFINING COMPANY - MCKE DIBOLL COMPLEX FIBERBOARD PLANT DISPOSAL SYSTEMS INC. DIVISION OF SET ENVIRONMENTAL, INC. DOW CHEMICAL COMPANY - OYSTER CREEK SITE DSCCI DU PONT DE NEMOURS & CO., E.I. EASTMAN CHEMICAL & SUPPLY CO. EMPAK - DIVISION OF PAKHOED USA	CORPUS CHRISTI	.000
TXD300007023	COMMNOTE DEAK CREAM ELECTRIC CRATTON (CD	CIEN DOCE	.000
TXD020332076	CONDOE DIANT HINTOMAN CODD	CONDOR	7 501 100
TXD000070033	CODDIC CUDICTI DEFINEDY WEST DIANT	CORDIG CHRISTI	7,591.100
TX0001105711	CD&C TRANSPORT INC	BAYTOWN	000
TXD007333800	CROWN CENTRAL PETROLEUM CORPORATION TYLE	TYLER	000
TX8170022786	DALLAS NAVAL AIR STATION	DALLAS	.000
TXD041067638	DEER PARK	DEER PARK	.000
TXD059685339	DIAMOND SHAMROCK REFINING COMPANY - MCKE	SUNRAY	1,330,087.800
TXD000821199	DIBOLL COMPLEX FIBERBOARD PLANT	DIBOLL	.000
TXD000719518	DISPOSAL SYSTEMS INC.	DEER PARK	177,535.340
TXD055135388	DIVISION OF SET ENVIRONMENTAL, INC.	HOUSTON	362.730
TXD008092793	DOW CHEMICAL COMPANY - OYSTER CREEK SITE	FREEPORT	161,853.540
TXR000001016	DSCCI	CORPUS CHRISTI	21,557.620
TXD008123317	DU PONT DE NEMOURS & CO., E.I.	VICTORIA	4,305,035.180
TXD007330202	EASTMAN CHEMICAL COMPANY	LONGVIEW	484,817.280
TXD490012093	EGP FUELS CO/ MONT BELVIEU STORAGE FAC	MONT BELVIEU	.000
TXD074196338	ELTEX CHEMICAL & SUPPLY CO.	HOUSTON	.000
TXD097673149	EMPAK - DIVISION OF PAKHOED USA	DEER PARK	18,848.190
	ENCYCLE/TEXAS, INC.	CORPUS CHRISTI	14,546.890
TXD008013468 TX4213720101	FINA OIL AND CHEMICAL COMPANY	BIG SPRING EL PASO	.000
TX8214020424		FORT HOOD	.000
	FORT WORTH (SAFETY KLEEN)	FORT WORTH	.000
	FREEPORT TERMINAL 1	FREEPORT	.000
	FRISCO RECYCLING SERVICES	FRISCO	19,584.690
	GALENA PARK TERMINAL	GALENA PARK	.000
	GALVANIZING SERVICES INC	HOUSTON	.000
	GIBRALTAR CHEMICAL RESOURCES, INCFORME		26,080.420
	•		•

NOTE: Please refer to the introduction for an explanation of this list.

The RCRA Management Quantities reported in this Volume were determined AFTER the wastewater quantities were removed from the total management quantities reported by the facility.

TEXAS

REPORTED RCRA TREATMENT, STORAGE OR DISPOSAL (TSD) FACILITIES

	GREEN LAKE FACILITY GREENS BAYOU PLANT HEAT HOUSTON CHEMICAL COMPLEX, VCM SITE HUGHES-CHRISTENSEN MPD HUNTSMAN POLYMERS CORPORATION IBM CORPORATION INDUSTRIAL RESERVE PLANT #387 INCLESIDE PLANT INTERTEK TESTING SERVICES JEFFERSON COUNTY OPERATIONS KINGSLEY TOOLS KITI FISH INC GREENSPORT LA PORTE COMPLEX LA PORTE SITE LAUGHLIN AIR FORCE BASE LOCKHEED MARTIN TACTICAL AIRCRAFT SYSTEM LONE STAR ARMY AMMUNITION PLANT LONGHORN ARMY AMMUNITION PLANT ATTN: SIO LONZA, INC. LYONDELL-CITGO REFINING COMPANY LTD. MIRROR INDUSTRIES MOTOROLA, INC. NASA LYNDON B. JOHNSON SPACE CENTER O.F.S. INC. OLIN CORPORATION P. M. CIRCUITS PARKANS INTERNATIONAL, L.L.C. PHILLIPS 66 COMPANY PO/MTBE PLANT PASADENA PLANT PERFORATING & TESTING PHIBRO-TECH, INC. PHILLIPS 66 COMPANY PO/MTBE PLANT PORT ARTHUR REFINERY PRADON CONSTRUCTION PRIDE REFINING, INC. RECOVERY SERVICES, INC. RECOVERY SERVICES, INC. RED RIVER ARMY DEPOT ROHM & HAAS TEXAS INC SAFETY KLEEN (SAN ANTONIO), INC. SAFETY KLEEN (SAN ANTONIO), INC. SAFETY KLEEN (DEER PARK), INC. SAFETY-KLEEN (DEER PARK), INC.		RCRA TONS
EPA ID	TSD FACILITY NAME	LOCATION CITY	MANAGED
TXD000751172	GREEN LAKE FACILITY	BLOOMINGTON	1,110,166.000
TXD000836486	GREENS BAYOU PLANT	HOUSTON	.000
TXD980624035	HEAT	DALLAS	6,170.270
TXD008098725	HOUSTON CHEMICAL COMPLEX	PASADENA	.000
TXD981911209	HOUSTON CHEMICAL COMPLEX, VCM SITE	DEER PARK	12,846.140
TXD000835066	HUGHES-CHRISTENSEN MPD	HOUSTON	.000
TXD980626014	HUNTSMAN POLYMERS CORPORATION	ODESSA	2,842.730
TXD041470543	IBM CORPORATION	AUSTIN	.000
TX6170022770	INDUSTRIAL RESERVE PLANT #387	DALLAS	.000
TXD982286932	INGLESIDE PLANT	GREGORY	20,885.400
TXD001047194	TRIERIEG TESTING SERVICES	DORT NECHES	7 763 080
TXD005416102	KINGSLEY TOOLS	GARLAND	,,,03.000
TXR000015297	KTI FISH INC GREENSPORT	HOUSTON	.000
TXD058276130	LA PORTE COMPLEX	LA PORTE	5,306.700
TXD086981172	LA PORTE PLANT	LA PORTE	3,876.000
TXD000017756	LA PORTE SITE	LA PORTE	723.050
TX2571524105	LAUGHLIN AIR FORCE BASE	DEL RIO	.000
TX7572024605	LOCKHEED MARTIN TACTICAL AIRCRAFT SYSTEM	FORT WORTH	.000
TX7213821831	LONE STAR ARMY AMMUNITION PLANT	TEXARKANA	.000
TX6213820529	LONGHORN ARMY AMMUNITION PLANT ATTN: SIO	KARNACK	.000
TXD084970169	LONZA, INC.	PASADENA	2,369.410
TXD082688979	LYONDELL-CITGO REFINING COMPANY LTD.	HOUSTON	29.060
TXD980624233	MIRROR INDUSTRIES	HOUSTON	.000
TXD069450997	MOTOROLA, INC.	AUSTIN	.000
170000010177	NASA LINDON B. JOHNSON SPACE CENTER	HOUSTON	.000
TXD032136339	OLIN CORPORATION	REALIMONT	4 919 950
TXD987996204	P. M. CIRCUITS	IRVING (CG)	.000
TXD008105959	PARKANS INTERNATIONAL, L.L.C.	HOUSTON	306.650
TXD980808778	PASADENA PLANT	PASADENA	978.210
TXD990757486	PASADENA PLANT	PASADENA	.000
TXD987988318	PERFORATING & TESTING	FORT STOCKTON	17.910
TXD047823265	PHIBRO-TECH, INC.	GARLAND	36,646.190
TXD980626774	PHILLIPS 66 COMPANY	BORGER	858.000
TX0000201202	PO/MTBE PLANT	PORT NECHES	54,257.000
TXD008097529	PORT ARTHUR REFINERY	PORT ARTHUR	1,254.850
TXD988071528	PRADON CONSTRUCTION	ODESSA	.000
TXD005964598	PRIDE REFINING, INC.	ABILENE	.000
TX2313820738	DED DIVED ADMY DEDOT	TEXYDRYMY	000
TXD065096273	ROHM & HARS TEXAS INC	DEER DARK	3 641 470
TXD052649027	SAFETY KLEEN (SAN ANTONIO), INC.	SAN ANTONIO	5,400.890
TXD982290140	SAFETY KLEEN (LA PORTE), INC.	LA PORTE	.000
TXD061290276	SAFETY KLEEN CORPORATION	ORANGE	.000
TXD055141378	SAFETY-KLEEN (DEER PARK), INC.	DEER PARK	125,824.620
TXD981056690	SAFETY-KLEEN - MIDLAND BRANCH	MIDLAND	.000
TXD000747428	SAFETY-KLEEN CORP.	WICHITA FALLS	.000
TXD077603371	SAFETY-KLEEN CORP.	DENTON	43,292.080
TXD000729400	SAFETY-KLEEN SYSTEMS, INC.	SAN ANTONIO	.000
TXD000747378	SAFETY-KLEEN SYSTEMS, INC.	LONGVIEW	2.250
TXD000747402	SAFETY-KLEEN SYSTEMS, INC.	CORPUS CHRISTI	.000
TXD083145656	SAFETY-KLEEN SYSTEMS, INC.	MCALLEN	.000 2,187.730
TXD010797389 TXD041515420	SCHENECTADY INTERNATIONAL, INC.	FREEPORT	2,187.730
TXD041515420	SEADRIFT PLANT SHELL OIL COMPANY - DEER PARK	SEADRIFT DEER PARK	21,743.000
TX3571524161	SHELL OIL COMPANY - DEER PARK SHEPPARD AFB	SHEPPARD AFB	75.260
177771101	SHELLIND BLD	SHELLAND ALD	75.200

NOTE: Please refer to the introduction for an explanation of this list.

The RCRA Management Quantities reported in this Volume were determined AFTER the wastewater quantities were removed from the total management quantities reported by the facility.

TEXAS

REPORTED RCRA TREATMENT, STORAGE OR DISPOSAL (TSD) FACILITIES

			RCRA TONS
EPA ID	TSD FACILITY NAME	LOCATION CITY	MANAGED
TXD199621855	SIGNTECH USA, LTD.	SAN ANTONIO	2.740
TXD008119414	SMI		.000
TXR000000638	SOUTHWEST COOLER SERVICE	DALLAS	.000
TXD087491973	SOUTHWESTERN COPPER DIV; AMARILLO COPPER	AMARILLO	288,276.000
TXD008079527	STERLING CHEMICALS, INC.	TEXAS CITY	1,004,873.000
TXD102475373	STORE FIXTURES, INC.	FORT WORTH	.000
TXD008084618	SUGAR LAND	SUGAR LAND	1,004,873.000 .000 675.780 .000 .000 22,355.210 2,606,101.000
TXD048210645	SWEENY REFINERY & PETROCHEMICAL COMPLEX	OLD OCEAN	.000
TXD988019188	TEXAS ARAI	HOUSTON	.000
TXD000461533	TEXAS CITY PLANT, MAIN PLANT FACILITY	TEXAS CITY	22,355.210
TXD008080533	TEXAS CITY REFINERY - AMOCO OIL CO	TEXAS CITY	2,606,101.000
TXD069452340	TEXAS ECOLOGISTS, INC.	ROBSTOWN	13,621.910
TXD990709966	THREE RIVERS REFINERY	THREE RIVERS	393.000
TX7690308377	U.S. COAST GUARD	GALVESTON	.000
TX7170022787	THREE RIVERS REFINERY U.S. COAST GUARD U.S. DEPARTMENT OF THE NAVY UNIVERSITY OF TEXAS SOUTHWESTERN MEDICAL	CORPUS CHRISTI	.000
TXD071378822	UNIVERSITY OF TEXAS SOUTHWESTERN MEDICAL	DALLAS	.000
TXD000449397	VISION METALS, INC.	ROSENBERG	.000
TXD982551806	WASTE CHEMICAL CENTER	DALLAS	11.450
TXD988088464	WASTE CONTROL SPECIALISTS 6-049-01	ANDREWS	7,343.090
TXD981052061	6-049-01	IRVING	.000
TXD000747386	6-073-01 (SAFETY KLEEN)	PASADENA	.000

NOTE: Please refer to the introduction for an explanation of this list.

The RCRA Management Quantities reported in this Volume were determined AFTER the wastewater quantities were removed from the total management quantities reported by the facility.

TRUST TERRITORIES

REPORTED RCRA TREATMENT, STORAGE OR DISPOSAL (TSD) FACILITIES

			RCRA TONS
EPA ID	TSD FACILITY NAME	LOCATION CITY	MANAGED
TT0570090001	JOHNSTON ATOLL CHEMICAL AGENT DISPOSAL	APO	523.717

NOTE: Please refer to the introduction for an explanation of this list.

The RCRA Management Quantities reported in this Volume were determined AFTER the wastewater quantities were removed from the total management quantities reported by the facility.

UTAH

REPORTED RCRA TREATMENT, STORAGE OR DISPOSAL (TSD) FACILITIES

EPA ID	TSD FACILITY NAME	LOCATION CITY	RCRA TONS MANAGED
		LOCATION CITY	
UTD001705029	ALLIANT TECHSYSTEMS, INC - BACCHUS WORKS		
UTD048406144	ASHLAND CHEMICAL, CO.	CLEARFIELD	.252
UT9210020922	DEFENSE DEPOT OGDEN UTAH (DDOU)	OGDEN	.252 .000 2,661.958
UT5210090002	DESERET CHEMICAL DEPOT	TOOELE	2,661.958
UT3750211259	DUGWAY PROVING GROUND	DUGWAY	.000
UTD009089277	DYNO NOBEL INC., PELICAN POINT SITE B	LEHI	.000
UTD982598898	ENVIROCARE OF UTAH, INC.		7,074.570
UT0571724350	HILL AIR FORCE BASE, HILL, UTAH LAIDLAW ENV. SERVICES (LONE & GRASSY MTN	HILL AIR FORCE BASE	.000
UTD991301748	LAIDLAW ENV. SERVICES (LONE & GRASSY MTN	CLIVE	52,807.012
UTD982595795	LAIDLAW ENVIRONMENTAL SERVICES (CLIVE)	CLIVE	24,408.934 35,521.426
UTD981552177	LAIDLAW ENVIRONMENTAL SERVICES-ARAGONITE	ARAGONITE	35,521.426
UTD988074241	OEA, INC., UTAH DIVISION	TREMONTON	.000
UTD056095334	PRECISION TECHNOLOGY, INC.	SALT LAKE CITY	.000
UTD980957088	SAFETY-KLEEN CORP	SALT LAKE CITY	.000
UTD041310962	THE ENSIGN-BICKFORD COMPANY	SPANISH FORK	.000
UTD009081357	THIOKOL CORP/PROMONTORY	PROMONTORY	582.164
UT3213820894	TOOELE ARMY DEPOT	TOOELE	201,521.056
UTD000651653	UTAH STATE UNIVERSITY	LOGAN	.000
UT0570090001	UTAH TEST AND TRAINING RANGE, U.S.A.F.	BOX ELDER COUNTY	1,024.744
UTD980959035	VULCRAFT-UTAH DIVISION OF NUCOR CORP.	BRIGHAM CITY	.000

NOTE: Please refer to the introduction for an explanation of this list.

The RCRA Management Quantities reported in this Volume were determined AFTER the wastewater quantities were removed from the total management quantities reported by the facility.

VERMONT

REPORTED RCRA TREATMENT, STORAGE OR DISPOSAL (TSD) FACILITIES

EPA ID	TSD FACILITY NAME	LOCATION CITY	RCRA TONS MANAGED
VTD002083434	GENERAL DYNAMICS	BURLINGTON	.000
VTD002084705	IBM CORPORATION	ESSEX JCT	.000
VTD982766537	POLLUTION SOLUTIONS OF VERMONT INC	WILLISTON	.000
VTD000791699	SAFETY KLEEN CORP	BARRE	.000
VTD000636563	UNIVERSITY OF VERMONT ENV SAFETY FACIL	BURLINGTON	.000

NOTE: Please refer to the introduction for an explanation of this list.

The RCRA Management Quantities reported in this Volume were determined AFTER the wastewater quantities were removed from the total management quantities reported by the facility.

VIRGIN ISLANDS

REPORTED RCRA TREATMENT, STORAGE OR DISPOSAL (TSD) FACILITIES

			RCRA TONS
EPA ID	TSD FACILITY NAME	LOCATION CITY	MANAGED
VID980536080	HESS OIL VIRGIN ISLANDS CORP.	KINGSHILLST. CROIX	659.100

NOTE: Please refer to the introduction for an explanation of this list.

The RCRA Management Quantities reported in this Volume were determined AFTER the wastewater quantities were removed from the total management quantities reported by the facility.

VIRGINIA

REPORTED RCRA TREATMENT, STORAGE OR DISPOSAL (TSD) FACILITIES

EDA TO	MCD BAGILIMY NAME	TOGATION GITTS	RCRA TONS MANAGED
EPA ID	ISD FACILITY NAME	LOCATION CITY	MANAGED
VAD065385296	TSD FACILITY NAME	HOPEWELL	3 954 000
VAD062373600	ASHLAND ROANOKE	ROANOKE	12.900
VAD981112618	ATLANTIC RESEARCH CORP	RHOADSVILLE	7.403
VAD023741705	ATLANTIC RESERACH CORP GAINESVILLE	GAINESVILLE	15.891
VAD093561652	B I CHEMICALS INC	PETERSBURG	.000
VAD988175055	B I CHEMICALS INC CLEAN HARBORS ENVIRONMENTAL SVCS	PRINCE GEORGE	.000
VA6170061463	COMMANDER, NAVAL BASE, NORFOLK	NORFOLK	.000
VAD055046049	COOK COMPOSITES & POLYMER CO.	CHATHAM	38.895
VA3971520751	DEFENSE SUPPLY CENTER RICHMOND	RICHMOND	.000
VAD009305137	DUPONT SPRUANCE PLT	RICHMOND	.000
VAD003114832	E I DUPONT DE NEMOURS & CO INC	WAYNESBORO	.000
VAD003132255	ERICSSON, INCORPORATED	LYNCHBURG	.000
VAD980551782	ASHLAND ROANOKE ATLANTIC RESEARCH CORP ATLANTIC RESEARCH CORP GAINESVILLE B I CHEMICALS INC CLEAN HARBORS ENVIRONMENTAL SVCS COMMANDER, NAVAL BASE, NORFOLK COOK COMPOSITES & POLYMER CO. DEFENSE SUPPLY CENTER RICHMOND DUPONT SPRUANCE PLT E I DUPONT DE NEMOURS & CO INC ERICSSON, INCORPORATED GE FANUC AUTOMATION NORTH AMERICA, INC HERCULES INCORPORATED - FRANKLIN, VA. MARINE CORPS COMBAT DEVELOPMENT COMMAND MERCK & CO., INC. NAVAL AIR STATION OCEANA NAVAL AMPHIBIOUS BASE LITTLE CREEK NAVAL SURFACE WARFARE CENTER DAHLGREN NAVAL WEAPONS STATION YORKTOWN	CHARLOTTESVILLE	.000
VAD003122165	HERCULES INCORPORATED - FRANKLIN, VA.	COURTLAND	.000
VA1170024722	MARINE CORPS COMBAT DEVELOPMENT COMMAND	QUANTICO	.000
VAD001705110	MERCK & CO., INC.	ELKTON	.000
VA2170024606	NAVAL AIR STATION OCEANA	VIRGINIA BEACH	.000
VA5170022482	NAVAL AMPHIBIOUS BASE LITTLE CREEK	NORFOLK	.000
VA7170024684	NAVAL SURFACE WARFARE CENTER DAHLGREN	DAHLGREN	38.139
VA8170024170	NAVAL WEAPONS STATION YORKTOWN	YORKTOWN	12.503
VA1170024813	NORFOLK NAVAL SHIPYARD	PORTSMOUTH	.017
VAD098443443	OLDOVER CORP ARVONIA	ARVONIA	.000
VAD077942266	OLDOVER CORPORATION - CASCADE, VA	CASCADE	.000
		MARTINSVILLE	5,608.082
VA1210020730	RADFORD ARMY AMMUNITION PLANT	RADFORD	337.257
VAD981042955	SAFETY-KLEEN BRISTOL	BRISTOL	.000
VAD000737346	SAFETY-KLEEN CHESAPEAKE	CHESAPEAKE	.000
VAD981043011	SAFETY-KLEEN CHESTER	CHESTER	.000
VAD000737361	SAFETY-KLEEN VINTON	VINTON	.000
VAD042755082	SOLITE CORP - AF OLD PLT		19,027.061
VA7213720082	US ARMY GARRISON FT BELVOIR	FT. BELVOIR	.000
VAD046970521	VIRGINIA SOLITE CO	CASCADE	18,684.911

NOTE: Please refer to the introduction for an explanation of this list.

The RCRA Management Quantities reported in this Volume were determined AFTER the wastewater quantities were removed from the total management quantities reported by the facility.

WASHINGTON

REPORTED RCRA TREATMENT, STORAGE OR DISPOSAL (TSD) FACILITIES

EPA ID	TSD FACILITY NAME	LOCATION CITY	RCRA TONS MANAGED
	BAY ZINC CO INC	MOXEE CITY	9,307.155
	BOEING AUBURN	AUBURN	15,825.337
WAD041585464	BOEING EVERETT	EVERETT	.000
WAD009256819	BOEING PLANT 2	SEATTLE	1.378
WAD009262171	BOEING RENTON	RENTON	5.494
	BOEING S&CS SPACE CENTER	KENT	.000 4,646.215
WAD000812909	BURLINGTON ENVIRONMENTAL INC GEORGE	SEATTLE	4,646.215
WAD991281767		KENT	5,541.662
WAD000812917	BURLINGTON ENVIRONMENTAL INC PIER 91		.000
WAD020257945	BURLINGTON ENVIRONMENTAL INC TACOMA	TACOMA	345.318
WAD092300250	BURLINGTON ENVIRONMENTAL WASHOUGAL	WASHOUGAL	.000
WAD009477175	CAMERON YAKIMA INC	YAKIMA	83.961
WAD058367152	EMERALD PETROLEUM SERVICES INC	SEATTLE	.000
WAD009067281		SPOKANE	.000
WAD980511729	PETROLEUM RECLAIMING SERVICE	TACOMA	.000
WAD009252891	REICHHOLD CHEMICALS INC TACOMA		.000
WAD000712059	SAFETY KLEEN SYSTEMS INC AUBURN 118101	AUBURN	.000
WAD990828402	SIEMENS POWER CORP NUCLEAR DIVISION	RICHLAND	.000
WAD981769110	SOL PRO INC	TACOMA	2,465.548
WAD009275082	TESORO NORTHWEST CO	ANACORTES	.000
WAD009250366	TOSCO CORP US DEPT OF ENERGY	FERNDALE	.000
WA7890008967	US DEPT OF ENERGY	RICHLAND	10,924.666
WA1891406349	US DOE BPA ROSS COMPLEX	VANCOUVER	1.255
WA9214053465	USARMY HQ I CORPS & FORT LEWIS	FT LEWIS	.000
WA8214053995	USARMY YAKIMA TRAINING CTR		.000
WA1170023419	USN KEYPORT OU1	KEYPORT	2.621
WA2170023418	USN PSNS BREMERTON	BREMERTON	6.034
WA9170023361		OAK HARBOR	.000
WAD067548966	VAN WATERS & ROGERS INC	KENT	.000
WA4170090001	WPNSTA SEAL BEACH DET PORT HADLOCK		.402

NOTE: Please refer to the introduction for an explanation of this list.

The RCRA Management Quantities reported in this Volume were determined AFTER the wastewater quantities were removed from the total management quantities reported by the facility.

WEST VIRGINIA

REPORTED RCRA TREATMENT, STORAGE OR DISPOSAL (TSD) FACILITIES

EPA ID	TSD FACILITY NAME	LOCATION CITY	RCRA TONS MANAGED
WV0170023691		ROCKET CENTER	.000
WVD056866312	BAYER CORPORATION	NEW MARTINSVILLE	6,900.506
WVD009233297	CENTURY ALUMINUM OF WV, INC.		.000
WVD004341491	CYTEC INDUSTRIES, WILLOW ISLAND PLANT	WILLOW ISLAND	5,233.900
WVD045875291	DUPONT WASHINGTON WORKS	WASHINGTON	6,388.276
WVD039990965	FLEXSYS AMERICA L.P NITRO PLANT	NITRO	.000
WVD005005087	FMC CORPORATION - NITRO	NITRO	.000
WVD980552384	GE SPECIALTY CHEMICALS - NORTH PLANT	MORGANTOWN	.000
WVD088911854	GENERAL ELECTRIC COMPANY - WASHINGTON	WASHINGTON	.000
WVD005012851	ICI ACRYLICS - BELLE PLANT	BELLE	581.090
WVD076826015	INCO ALLOYS INTERNATIONAL, INC.	HUNTINGTON	912.770
WVD981945215	NEWCHEM, INC.	NEWELL	.000
WVD004325353		FRIENDLY	15,977.707
WVD004336343	PPG INDUSTRIES, INCORPORATED	NEW MARTINSVILLE	.000
WVD981107600	REGENERATION TECHNOLOGIES, INC.	MORGANTOWN	.000
WVD005005509	RHONE-POULENC INSTITUTE PLANT	INSTITUTE	7,213.350
WVD981034101	SAFETY-KLEEN CORP	WHEELING	.000
WVD045879087	SHEIDOW BRONZE CORPORATION	KINGWOOD	.000
WVD980554828	UCC - NORTH CHARLESTON DISTRIBUTION	NORTH CHARLESTON	.000
WV0000352583	UCC - SO. CHAS. (ARCO CHEM FAC.)	SOUTH CHARLESTON	.000
WVD060682291	UCC - TECH CENTER	SOUTH CHARLESTON	2.861
WVD005005483	UNION CARBIDE CORPORATION-SO. CHARLESTON	SOUTH CHARLESTON	1,227.332

NOTE: Please refer to the introduction for an explanation of this list.

The RCRA Management Quantities reported in this Volume were determined AFTER the wastewater quantities were removed from the total management quantities reported by the facility.

WISCONSIN

REPORTED RCRA TREATMENT, STORAGE OR DISPOSAL (TSD) FACILITIES

			RCRA TONS
EPA ID	TSD FACILITY NAME AE GOETZE ALDRICH CHEMICAL COMPANY ALDRICH CHEMICAL COMPANY ALDRICH CHEMICAL COMPANY AMERICAN PACKAGING CORPORATION AMERITECH H0141	LOCATION CITY	MANAGED
WID046535936	AE GOETZE	SCHOFIELD	.000
WID000808147	ALDRICH CHEMICAL COMPANY	MILWAUKEE	.000
WID006113906	ALDRICH CHEMICAL COMPANY	MILWAUKEE	.000
WID988570263	ALDRICH CHEMICAL COMPANY	MILWAUKEE	.000
WID060446499	AMERICAN PACKAGING CORPORATION	COLUMBUS	806.460
WID988594602	AMERITECH H0141	WEST ALLIS	.000
WID981100530	AMERY TECHNICAL PRODUCTS INC (AMTEC)	AMERY	.000
WID000713586	AMOCO OIL CO	SUPERIOR	.000
WID006081954	AMPCO METAL MANUFACTURING INC	MILWAUKEE	.000
WID006125215	ANSUL FIRE PROTECTION	MARINETTE	.000
WI0000934174	AURA-II INC	MILWAUKEE	2.878
WID006069710	ANSUL FIRE PROTECTION AURA-II INC BADGER METER INC BANNER PACKAGING BARKO HYDRAULICS LLC	MILWAUKEE	.000
WID091781625	BANNER PACKAGING	OSHKOSH	.000
WID071758437	BARKO HYDRAULICS LLC	SUPERIOR	.000
	BARREL PLATING SERVICE INC	MILWAUKEE	.000
WID006080303	BARTON PRODUCTS CORPORTATION	WEST BEND	.000
	BAY SHIPBUILDING COMPANY	STURGEON BAY	.000
	BELL AROMATICS	MILWAUKEE	.000
WID006082531	BRIGGS & STRATTON CORP WAUWATOSA PLANT	WAUWATOSA	.000
	CARVER BOAT CORP	PULASKI	.000
	CARVER BOAT CORP	PULASKI	.000
	CARVER BOAT CORPORATION	PULASKI	.000
	CERA MITE CORP CHILTON PRODUCTS	GRAFTON CHILTON	.000
			.000
WID988581427	CHIPPEWA COUNTY SOLID WASTE DEPT	EAU CLAIRE CHIPPEWA FALLS	.000
WID000701427	CITGO PETROLEUM CORPORATION	GREEN BAY	.000
WID000713222	CLARK REFINING & MARKETING	GREEN BAY	.000
WID023211129	COMMUNITY DEVELOPMENT AUTHORITY	GLENDALE	.000
WID006429666			.000
WID980615439	COOK COMPOSITES AND POLYMERS CO.	MENOMONEE FALLS SAUKVILLE	121.275
WID102210713	CROWN CORK AND SEAL COMPANY	OSHKOSH	.000
WID988630760	D&M AUTO BODY INC	SLINGER	.000
WID023548837	DICO INC	SLINGER	20.740
WIR000006064	DONALDSON CO INC	BALDWIN	.000
WID066865163	E R WAGNER CASTERS AND WHEELS	HUSTISFORD	.000
WID988570404	EDGEMOLD PRODUCTS INC	ASHIPPUN	.000
WID052757036	ERDA INC	PESHTIGO	.000
		EAGLE RIVER	.000
WID006136659	FORT JAMES OPERATING CO.	GREEN BAY	.000
		FORT MCCOY	.000
	G E MEDICAL SYSTEMS: ELECTRIC AVE. FACI		.000
	GASCOIGNE CO	WAUKESHA	.000
	GENERAC CORPORATION	GENESEE	.000
	GRAFTOBIAN LTD	MADISON	.000
WID006075352		RANDOLPH	.000
	HERESITE PROTECTIVE COATINGS INC.	MANITOWOC	.000
	HUNTSMAN PACKAGING CORP.	CHIPPEWA FALLS	.000
	HUSCO INTERNATIONAL INC	WAUKESHA	.000
WID084106137	HUTCHINSON TECHNOLOGY INC HYDRITE CHEMICAL CO	EAU CLAIRE LA CROSSE	.000
WID000808824	HYDRITE CHEMICAL CO.	COTTAGE GROVE	23,839.577
WID981092265	HYDRITE CHEMICAL COMPANY	MILWAUKEE	781.905
WID981092203	INDUSTRIAL ENGRAVING & MFG CO	PULASKI	.000
WID050549039	INX INTERNATIONAL INK CO	GRAND CHUTE TN	.000
WID000319039	JAY MFG OSHKOSH, INC	OSHKOSH	.000
WID988635140	JET TECHNOLOGIES	NEW BERLIN	.000

NOTE: Please refer to the introduction for an explanation of this list.

The RCRA Management Quantities reported in this Volume were determined AFTER the wastewater quantities were removed from the total management quantities reported by the facility.

WISCONSIN

REPORTED RCRA TREATMENT, STORAGE OR DISPOSAL (TSD) FACILITIES

EPA ID	TSD FACILITY NAME	LOCATION CITY	RCRA TONS MANAGED000 .000 .000 .000 .000 .000 .
	JOHNSON MATTHEY SEMICONDUCTOR PACKAGES,	CHIPPEWA FALLS	.000
WIT560011728	KI GILLETT	GILLETT	.000
WID045948429	KRONES, INC.	FRANKLIN	.000
WID980791263	KSM INDUSTRIES INC	GERMANTOWN	.000
WID988595997	KI GILLETT KRONES, INC. KSM INDUSTRIES INC LAKESHORE INC LAMP RECYCLERS INC LOUDSPEAKER COMPONENTS MANITOWOC CRANES, INC.	RHINELANDER	.000
WI0000117853	LAMP RECYCLERS INC	GREEN BAY	31.057
WID006549661	LOUDSPEAKER COMPONENTS	LANCASTER	.000
WID000808584	MANITOWOC CRANES, INC.	MANITOWOC	.000
W1R000028258	MARINA CLIFFS/NORTHWESTERN BARREL SITE	SOUTH MILWAUKEE	.000
WID056244627	MARION BODY WORKS INC.	MARION	.000
WID102219136	MARTIN BAND INSTRUMENT CO MASTER LOCK COMPANY	KENOSHA MILWAIIKEE	.000
	MAYSTEEL CORPMAYVILLE DIVISION	MAVVITILE	000
	MAYVILLE METAL PRODUCTS	MAYVIIIE	000
	MCFARLAND TERMINAL KOCH REFINING CO.	MC FARLAND	.000
	MERCURY WASTE SOLUTIONS INC	KENOSHA	.000
WID982061509	MIDWEST PREFINISHING INC	MIDDLETON	.000
WIR000000257	MILLER BREWING REMEDIATION	MILWAUKEE	.000
WID006126379	MILLER ELECTRIC MANUFACTURING COMPANY	APPLETON	.000
WID023350192	MILSOLV CORP	MENOMONEE FALLS	1.087
WID006122600	MILWAUKEE ENGRAVING CO INC	MILWAUKEE	.000
	MILWAUKEE TERMINAL KOCH REFINING CO.	MILWAUKEE	.000
WID988635637	MILWAUKEE TRAVEL CENTER	OAK CREEK	.000
WID988581690	MONROE TRUCK EQUIPMENT, INC.	MONROE	.000
WIR000013326	NORTHWOODS CLEANSWEEP	LAC DU FLAMBEAU	.000
WID054103767	OCEAN SPRAY CRANBERRIES INC OMC-MILWAUKEE - PLANT #5 & FOUNDRY	KENOSHA	.000
WID980704209 WID988573929	OUTAGAMIE CNTY HWY DEPT	LITTLE CHUTE VIL	.000
WID988575460	PAUL FLAGG LEATHER COMPANY	SHEROYGAN	000
	PEN & INC	FRANKLIN	.000
	PENSKE TRUCK LEASING CO LP	WAUWATOSA	.000
WID006084172	PENSKE TRUCK LEASING CO LP PERLICK CORPORATION	MILWAUKEE	.000
WID068318146	PHILLIPS PLASTICS CORPORATION PREC. DEC	MEDFORD	.000
WID068315373	PIONEER METAL FINISHING	GREEN BAY	.000
WID006090732	PIONEER METAL FINISHING PLATING ENGINEERING POLCO METAL FINISHING INC PPG INDUSTRIES INC PRINTPACK ENTERPRISE INC.	WEST ALLIS	.000
WID981798697	POLCO METAL FINISHING INC	MILWAUKEE	.000
WID059972935	PPG INDUSTRIES INC	OAK CREEK	.000
WID051894244	PRINTPACK ENTERPRISE INC.	RHINELANDER	.000
	RACINE COUNTY PUBLIC WORKS	STURTEVANT	.000
	RAYOVAC CORP FENNIMORE S K WILLIAMS CO	FENNIMORE	.000
	S & WILLIAMS CO	WAUWAIOSA	.000
WID960696641 WID981187297	SAFETY-KLEEN CORP-LA CROSSE SAFETY-KLEEN KAUKAUNA SCOT INDUSTRIES	KAIIKAIINA	000
WIT560010175	SCOT INDUSTRIES	MIISCODA	.000
WID053687356	SHARE CORPORATION	MILWAUKEE	.000
WID059982066	SILGAN CONTAINERS CORPORATION	MENOMONEE FALLS	.000
WID006098552	SMURFIT FLEXIBLE PACKAGING	MILWAUKEE	.000
WID988623765	STEELTECH MFG INC	MILWAUKEE	.000
WI0000230698	SUNDANCE PHOTO INC	JACKSON	.000
WID078685658	THOMAS & BETTS CORPORATION	HAGER CITY	.000
WID002987865	TOMAH PRODUCTS, INC.	MILTON	.000
WID020465852	TREK BICYCLE CORPORATION	WATERLOO	.000
WID006097281	TRENT TUBE DIV PLANT 1	EAST TROY	.000
WID980570055	TRENT TUBE PLT 2 & 3	EAST TROY	.000
WID006085419	TRI CLOVER, INC	KENOSHA	.000
	U S BADGER ARMY AMMUNITION PLANT U S FILTER/ZIMPRO INC	BARABOO	.000
WID044333114	O S FILLER/ZIMPRO INC	ROTHSCHILD	.000

NOTE: Please refer to the introduction for an explanation of this list.

The RCRA Management Quantities reported in this Volume were determined AFTER the wastewater quantities were removed from the total management quantities reported by the facility.

WISCONSIN

REPORTED RCRA TREATMENT, STORAGE OR DISPOSAL (TSD) FACILITIES

EPA TD	TSD FACILITY NAME	LOCATION CITY	RCRA TONS MANAGED
WID000809012	U W MADISON SAFETY DEPT MILL ST STORAGE	MADISON	.000
WID006120919	UNIROYAL ENGINEERED PRODUCTS DIVISION	STOUGHTON	.000
WID040784936	VAN WATERS AND ROGERS INC	MILWAUKEE	.000
WID046536231	VULCAN MATERIALS CO CHEMICALS DIV	PORT EDWARDS	9.629
WID045954641	WABASH ALLOYS, MILWAUKEE FACILITY	OAK CREEK	.000
WID000808568	WASTE MANAGEMENT OF WI, OMEGA HILLS LAN	GERMANTOWN	.000
WID000809038	WAYNE PIGMENT CORP	MILWAUKEE	.000
WID006112262	WEBCRAFTERS, INC.	MADISON	.000
WID982606394	WEBCRAFTERS, INC WESTPORT	WESTPORT	.000
WIR000029892	WI DOT BOE 9050-09-70 WOODRUFF	WOODRUFF	.000
WIR000022129	WI DOT BRIDGE B-32-0067	ONALASKA	.000
WID982646507	WIS CENTRAL LTD	STEVENS POINT	.000
WID980904452	WIS DOA / UW-STEVENS POINT	STEVENS POINT	.000
WID006070338	WISCONSIN CENTRIFUGAL	WAUKESHA	.000
WID094361458	WITCO CORPORATION	JANESVILLE	.000
WID071153696	WORLD COLOR	BROOKFIELD	.000
WID990829475	WRR ENVIRONMENTAL SERVICES CO., INC	WASHINGTON	5,319.140
WID089854822	ZALK JOSEPHS FABRICATORS INC.	STOUGHTON	.000

NOTE: Please refer to the introduction for an explanation of this list.

The RCRA Management Quantities reported in this Volume were determined AFTER the wastewater quantities were removed from the total management quantities reported by the facility.

WYOMING

REPORTED RCRA TREATMENT, STORAGE OR DISPOSAL (TSD) FACILITIES

EPA ID	TSD FACILITY NAME	LOCATION CITY	RCRA TONS MANAGED
WY5571924179	FRANCIS E WARREN AFB	CHEYENNE	.000
WYR000001495	KFX FUEL PARTNERS, L.P.	GILLETTE	.000
WYD048743009	LITLE AMERICA REFINING COMPANY	CASPER	.000
WYD000712687	NALCO/EXXON ENERGY CHEMICALS	EVANSVILLE	.000
WYD079959185	SINCLAIR OIL CORPORATION	SINCLAIR	.000

NOTE: Please refer to the introduction for an explanation of this list.

The RCRA Management Quantities reported in this Volume were determined AFTER the wastewater quantities were removed from the total management quantities reported by the facility.